SIEMENS

Data sheet 3RW5536-6HA14



SIRIUS soft starter 200-480 V 171 A, 110-250 V AC Screw terminals

product brand name	SIRIUS
product category	Hybrid switching devices
product designation	Soft starter
product type designation	3RW55
manufacturer's article number	
 of high feature HMI module usable 	3RW5980-0HF00
 of communication module PROFINET standard usable 	3RW5980-0CS00
 of communication module PROFINET high-feature usable 	3RW5950-0CH00
 of communication module PROFIBUS usable 	3RW5980-0CP00
 of communication module Modbus TCP usable 	3RW5980-0CT00
 of communication module Modbus RTU usable 	3RW5980-0CR00
 of communication module Ethernet/IP 	3RW5980-0CE00
 of circuit breaker usable at 400 V 	3VA2325-7MN32-0AA0; Type of coordination 1, Iq = 30 kA, CLASS 10
 of circuit breaker usable at 500 V 	3VA2325-7MN32-0AA0; Type of coordination 1, Iq = 10 kA, CLASS 10
 of circuit breaker usable at 400 V at inside-delta circuit 	3VA2440-7MN32-0AA0; Type of coordination 1, Iq = 30 kA, CLASS 10
 of circuit breaker usable at 500 V at inside-delta circuit 	3VA2440-7MN32-0AA0; Type of coordination 1, Iq = 10 kA, CLASS 10
 of the gG fuse usable up to 690 V 	3NA3365-6; Type of coordination 1, Iq = 65 kA
 of the gG fuse usable at inside-delta circuit up to 500 V 	3NA3365-6; Type of coordination 1, Iq = 65 kA
 of full range R fuse link for semiconductor protection usable up to 690 V 	3NE1230-0; Type of coordination 2, Iq = 65 kA
 of back-up R fuse link for semiconductor protection usable up to 690 V 	3NE3334-0B; Type of coordination 2, Iq = 65 kA

General technical data	
starting voltage [%]	20 100 %
stopping voltage [%]	50 50 %
start-up ramp time of soft starter	0 360 s
ramp-down time of soft starter	0 360 s
start torque [%]	10 100 %
stopping torque [%]	10 100 %
torque limitation [%]	20 200 %
current limiting value [%] adjustable	125 800 %
breakaway voltage [%] adjustable	40 100 %
breakaway time adjustable	0 2 s
number of parameter sets	3

accuracy class acc. to IEC 61557-12	5 %
certificate of suitability	· ·
CE marking	Yes
UL approval	Yes
CSA approval	Yes
product component	
HMI-High Feature	Yes
is supported HMI-High Feature	Yes
product feature integrated bypass contact system	Yes
number of controlled phases	3
trip class	CLASS 10A / 10E (default) / 20E / 30E; acc. to IEC 60947-4-2
current unbalance limiting value [%]	10 60 %
ground-fault monitoring limiting value [%]	10 95 %
recovery time after overload trip adjustable	60 1 800 s
buffering time in the event of power failure	
for main current circuit	100 ms
for control circuit	100 ms
idle time adjustable	0 255 s
insulation voltage rated value	480 V
degree of pollution	3, acc. to IEC 60947-4-2
impulse voltage rated value	6 kV
blocking voltage of the thyristor maximum	1 400 V
service factor	1.15
surge voltage resistance rated value	6 kV
maximum permissible voltage for safe isolation	
between main and auxiliary circuit	480 V; does not apply for thermistor connection
utilization category acc. to IEC 60947-4-2	AC 53a
shock resistance	15 g / 11 ms, from 6 g / 11 ms with potential contact lifting
vibration resistance	15 mm up to 6 Hz; 2 g up to 500 Hz
	To this of the orange of the control
reference code acc. to IEC 81346-2	Q
reference code acc. to IEC 81346-2 Substance Prohibitance (Date)	
reference code acc. to IEC 81346-2 Substance Prohibitance (Date) product function	Q 15.02.2018 00:00:00
reference code acc. to IEC 81346-2 Substance Prohibitance (Date) product function • ramp-up (soft starting)	Q 15.02.2018 00:00:00 Yes
reference code acc. to IEC 81346-2 Substance Prohibitance (Date) product function • ramp-up (soft starting) • ramp-down (soft stop)	Q 15.02.2018 00:00:00 Yes Yes
reference code acc. to IEC 81346-2 Substance Prohibitance (Date) product function • ramp-up (soft starting) • ramp-down (soft stop) • breakaway pulse	Q 15.02.2018 00:00:00 Yes Yes Yes
reference code acc. to IEC 81346-2 Substance Prohibitance (Date) product function	Q 15.02.2018 00:00:00 Yes Yes Yes Yes
reference code acc. to IEC 81346-2 Substance Prohibitance (Date) product function • ramp-up (soft starting) • ramp-down (soft stop) • breakaway pulse • adjustable current limitation • creep speed in both directions of rotation	Q 15.02.2018 00:00:00 Yes Yes Yes Yes Yes
reference code acc. to IEC 81346-2 Substance Prohibitance (Date) product function	Q 15.02.2018 00:00:00 Yes Yes Yes Yes
reference code acc. to IEC 81346-2 Substance Prohibitance (Date) product function • ramp-up (soft starting) • ramp-down (soft stop) • breakaway pulse • adjustable current limitation • creep speed in both directions of rotation • pump ramp down • DC braking	Q 15.02.2018 00:00:00 Yes Yes Yes Yes Yes Yes Yes Yes Yes
reference code acc. to IEC 81346-2 Substance Prohibitance (Date) product function • ramp-up (soft starting) • ramp-down (soft stop) • breakaway pulse • adjustable current limitation • creep speed in both directions of rotation • pump ramp down • DC braking • motor heating	Q 15.02.2018 00:00:00 Yes Yes Yes Yes Yes Yes Yes Yes Yes Ye
reference code acc. to IEC 81346-2 Substance Prohibitance (Date) product function • ramp-up (soft starting) • ramp-down (soft stop) • breakaway pulse • adjustable current limitation • creep speed in both directions of rotation • pump ramp down • DC braking	Q 15.02.2018 00:00:00 Yes Yes Yes Yes Yes Yes Yes Yes Yes Ye
reference code acc. to IEC 81346-2 Substance Prohibitance (Date) product function • ramp-up (soft starting) • ramp-down (soft stop) • breakaway pulse • adjustable current limitation • creep speed in both directions of rotation • pump ramp down • DC braking • motor heating	Q 15.02.2018 00:00:00 Yes Yes Yes Yes Yes Yes Yes Yes Yes Ye
reference code acc. to IEC 81346-2 Substance Prohibitance (Date) product function • ramp-up (soft starting) • ramp-down (soft stop) • breakaway pulse • adjustable current limitation • creep speed in both directions of rotation • pump ramp down • DC braking • motor heating • slave pointer function	Q 15.02.2018 00:00:00 Yes Yes Yes Yes Yes Yes Yes Yes Yes Ye
reference code acc. to IEC 81346-2 Substance Prohibitance (Date) product function • ramp-up (soft starting) • ramp-down (soft stop) • breakaway pulse • adjustable current limitation • creep speed in both directions of rotation • pump ramp down • DC braking • motor heating • slave pointer function • trace function	Q 15.02.2018 00:00:00 Yes Yes Yes Yes Yes Yes Yes Yes Yes Ye
reference code acc. to IEC 81346-2 Substance Prohibitance (Date) product function • ramp-up (soft starting) • ramp-down (soft stop) • breakaway pulse • adjustable current limitation • creep speed in both directions of rotation • pump ramp down • DC braking • motor heating • slave pointer function • trace function • intrinsic device protection	Q 15.02.2018 00:00:00 Yes Yes Yes Yes Yes Yes Yes Yes Yes Ye
reference code acc. to IEC 81346-2 Substance Prohibitance (Date) product function • ramp-up (soft starting) • ramp-down (soft stop) • breakaway pulse • adjustable current limitation • creep speed in both directions of rotation • pump ramp down • DC braking • motor heating • slave pointer function • trace function • intrinsic device protection • motor overload protection	Q 15.02.2018 00:00:00 Yes Yes Yes Yes Yes Yes Yes Yes Yes Ye
reference code acc. to IEC 81346-2 Substance Prohibitance (Date) product function • ramp-up (soft starting) • ramp-down (soft stop) • breakaway pulse • adjustable current limitation • creep speed in both directions of rotation • pump ramp down • DC braking • motor heating • slave pointer function • trace function • intrinsic device protection • motor overload protection	Q 15.02.2018 00:00:00 Yes Yes Yes Yes Yes Yes Yes Yes Yes Ye
reference code acc. to IEC 81346-2 Substance Prohibitance (Date) product function • ramp-up (soft starting) • ramp-down (soft stop) • breakaway pulse • adjustable current limitation • creep speed in both directions of rotation • pump ramp down • DC braking • motor heating • slave pointer function • trace function • intrinsic device protection • motor overload protection • evaluation of thermistor motor protection • inside-delta circuit	Q 15.02.2018 00:00:00 Yes Yes Yes Yes Yes Yes Yes Yes Yes Ye
reference code acc. to IEC 81346-2 Substance Prohibitance (Date) product function • ramp-up (soft starting) • ramp-down (soft stop) • breakaway pulse • adjustable current limitation • creep speed in both directions of rotation • pump ramp down • DC braking • motor heating • slave pointer function • trace function • intrinsic device protection • motor overload protection • evaluation of thermistor motor protection • inside-delta circuit • auto-RESET	Q 15.02.2018 00:00:00 Yes Yes Yes Yes Yes Yes Yes Yes Yes Ye
reference code acc. to IEC 81346-2 Substance Prohibitance (Date) product function • ramp-up (soft starting) • ramp-down (soft stop) • breakaway pulse • adjustable current limitation • creep speed in both directions of rotation • pump ramp down • DC braking • motor heating • slave pointer function • trace function • intrinsic device protection • motor overload protection • evaluation of thermistor motor protection • inside-delta circuit • auto-RESET • manual RESET	Q 15.02.2018 00:00:00 Yes Yes Yes Yes Yes Yes Yes Yes Yes Ye
reference code acc. to IEC 81346-2 Substance Prohibitance (Date) product function • ramp-up (soft starting) • ramp-down (soft stop) • breakaway pulse • adjustable current limitation • creep speed in both directions of rotation • pump ramp down • DC braking • motor heating • slave pointer function • trace function • intrinsic device protection • motor overload protection • evaluation of thermistor motor protection • inside-delta circuit • auto-RESET • manual RESET • remote reset	Q 15.02.2018 00:00:00 Yes Yes Yes Yes Yes Yes Yes Yes Yes Ye
reference code acc. to IEC 81346-2 Substance Prohibitance (Date) product function • ramp-up (soft starting) • ramp-down (soft stop) • breakaway pulse • adjustable current limitation • creep speed in both directions of rotation • pump ramp down • DC braking • motor heating • slave pointer function • trace function • intrinsic device protection • motor overload protection • evaluation of thermistor motor protection • inside-delta circuit • auto-RESET • manual RESET • remote reset • communication function	Q 15.02.2018 00:00:00 Yes Yes Yes Yes Yes Yes Yes Yes Yes Ye
reference code acc. to IEC 81346-2 Substance Prohibitance (Date) product function • ramp-up (soft starting) • ramp-down (soft stop) • breakaway pulse • adjustable current limitation • creep speed in both directions of rotation • pump ramp down • DC braking • motor heating • slave pointer function • trace function • intrinsic device protection • motor overload protection • motor overload protection • evaluation of thermistor motor protection • inside-delta circuit • auto-RESET • manual RESET • remote reset • communication function • operating measured value display	Q 15.02.2018 00:00:00 Yes Yes Yes Yes Yes Yes Yes Yes Yes Ye
reference code acc. to IEC 81346-2 Substance Prohibitance (Date) product function • ramp-up (soft starting) • ramp-down (soft stop) • breakaway pulse • adjustable current limitation • creep speed in both directions of rotation • pump ramp down • DC braking • motor heating • slave pointer function • trace function • intrinsic device protection • intrinsic device protection • motor overload protection • evaluation of thermistor motor protection • inside-delta circuit • auto-RESET • manual RESET • remote reset • communication function • operating measured value display • event list • error logbook	Q 15.02.2018 00:00:00 Yes Yes Yes Yes Yes Yes Yes Yes Yes Ye
reference code acc. to IEC 81346-2 Substance Prohibitance (Date) product function • ramp-up (soft starting) • ramp-down (soft stop) • breakaway pulse • adjustable current limitation • creep speed in both directions of rotation • pump ramp down • DC braking • motor heating • slave pointer function • trace function • intrinsic device protection • intrinsic device protection • motor overload protection • evaluation of thermistor motor protection • inside-delta circuit • auto-RESET • manual RESET • remote reset • communication function • operating measured value display • event list • error logbook • via software parameterizable	Q 15.02.2018 00:00:00 Yes Yes Yes Yes Yes Yes Yes Yes Yes Ye
reference code acc. to IEC 81346-2 Substance Prohibitance (Date) product function • ramp-up (soft starting) • ramp-down (soft stop) • breakaway pulse • adjustable current limitation • creep speed in both directions of rotation • pump ramp down • DC braking • motor heating • slave pointer function • trace function • intrinsic device protection • intrinsic device protection • motor overload protection • evaluation of thermistor motor protection • inside-delta circuit • auto-RESET • manual RESET • remote reset • communication function • operating measured value display • event list • error logbook	Q 15.02.2018 00:00:00 Yes Yes Yes Yes Yes Yes Yes Yes Yes Ye

e anring type terminal	No
spring-type terminal BROElenary	
 PROFlenergy 	Yes; in connection with the PROFINET Standard and PROFINET High- Feature communication modules
firmware update	Yes
removable terminal for control circuit	Yes
voltage ramp	Yes
torque control	Yes
·	Yes
• combined braking	
analog output	Yes; 4 20 mA (default) / 0 10 V
programmable control inputs/outputs	Yes
condition monitoring	Yes
automatic parameterisation	Yes
application wizards	Yes
 alternative run-down 	Yes
 emergency operation mode 	Yes
reversing operation	Yes
soft starting at heavy starting conditions	Yes
Power Electronics	
operational current	
 at 40 °C rated value 	171 A
 at 40 °C rated value minimum 	34 A
 at 50 °C rated value 	153 A
 at 60 °C rated value 	141 A
operational current at inside-delta circuit	
 at 40 °C rated value 	296 A
at 50 °C rated value	265 A
at 60 °C rated value	244 A
operating voltage	
rated value	200 480 V
at inside-delta circuit rated value	200 480 V
relative negative tolerance of the operating voltage	-15 %
relative positive tolerance of the operating voltage	10 %
relative negative tolerance of the operating voltage at	-15 %
inside-delta circuit	
relative positive tolerance of the operating voltage at	10 %
inside-delta circuit	
operating power for 3-phase motors	
• at 230 V at 40 °C rated value	45 kW
 at 230 V at inside-delta circuit at 40 °C rated value 	90 kW
 at 400 V at 40 °C rated value 	90 kW
at 400 V at inside-delta circuit at 40 °C rated value	160 kW
Operating frequency 1 rated value	50 Hz
Operating frequency 2 rated value	60 Hz
relative negative tolerance of the operating frequency	-10 %
relative positive tolerance of the operating frequency	10 %
minimum load [%]	10 %; Relative to set le
power loss [W] for rated value of the current at AC	
 at 40 °C after startup 	51 W
 at 50 °C after startup 	46 W
at 60 °C after startup	42 W
power loss [W] at AC at current limitation 350 $\%$	
 at 40 °C during startup 	2 393 W
 at 50 °C during startup 	2 038 W
at 60 °C during startup	1 814 W
type of the motor protection	
type of the motor protection	Electronic, tripping in the event of thermal overload of the motor
Control circuit/ Control	Electronic, tripping in the event of thermal overload of the motor
	Electronic, tripping in the event of thermal overload of the motor AC
Control circuit/ Control	
Control circuit/ Control type of voltage of the control supply voltage	

- ct 60 I I=	440 050 \/
• at 60 Hz	110 250 V
relative negative tolerance of the control supply voltage at AC at 50 Hz	-15 %
relative positive tolerance of the control supply voltage at AC at 50 Hz	10 %
relative negative tolerance of the control supply voltage at AC at 60 Hz	-15 %
relative positive tolerance of the control supply voltage at AC at 60 Hz	10 %
control supply voltage frequency	50 60 Hz
relative negative tolerance of the control supply voltage frequency	-10 %
relative positive tolerance of the control supply voltage frequency	10 %
control supply current in standby mode rated value	100 mA
holding current in bypass operation rated value	180 mA
locked-rotor current at close of bypass contact	0.8 A
maximum	
inrush current peak at application of control supply voltage maximum	43 A
duration of inrush current peak at application of control supply voltage	1.6 ms
design of the overvoltage protection	Varistor
design of short-circuit protection for control circuit	4 A gG fuse (Icu=1 kA), 6 A quick-acting fuse (Icu=1 kA), C1 miniature circuit breaker (Icu= 600 A), C6 miniature circuit breaker (Icu= 300 A); Is not part of scope of supply
Inputs/ Outputs	
number of digital inputs	4
parameterizable	4
· ·	
number of inputs for thermistor connection	1; Type A PTC or Klixon / Thermoclick
 number of digital outputs 	4
 number of digital outputs parameterizable 	3
number of digital outputs not parameterizable	1
digital output version	3 normally-open contacts (NO) / 1 changeover contact (CO)
number of analog outputs	1
switching capacity current of the relay outputs	
 at AC-15 at 250 V rated value 	3 A
 at DC-13 at 24 V rated value 	1 A
Installation/ mounting/ dimensions	
mounting position	Vertical (can be rotated +/- 90° and tilted forward or backward +/- 22.5°)
fastening method	screw fixing
height	306 mm
width	185 mm
depth	203 mm
required spacing with side-by-side mounting	
• forwards	10 mm
• backwards	0 mm
• upwards	100 mm
• downwards	75 mm
at the side	5 mm
weight without packaging	9.1 kg
Connections/ Terminals	
type of electrical connection	
for main current circuit	busbar connection
• for control circuit	screw-type terminals
width of connection bar maximum	25 mm
with or connection bar maximum wire length for thermistor connection	20
with conductor cross-section = 0.5 mm² maximum	50 m
with conductor cross-section = 0.5 mm² maximum with conductor cross-section = 1.5 mm² maximum	
	15() m
with conductor cross-section = 2.5 mm² maximum	150 m 250 m

stype of connectable conductor cross-sections • for DN cable lug for main contacts stranded • for DN cable lug for main contacts stranded • for control circuit solid • the diplication of the stranded with core end processing • at AVC cables for control circuit solid • between soft starter and motor maximum • at the digital inputs at DC maximum • at the digital inputs at DC maximum • for main contacts with screw-type terminals • for main control control contacts with screw-type terminals • for main control control contacts with screw-type terminals • for main control control contacts with screw-type terminals • for main control control control contacts with screw-type terminals • for main control		
• of OIN cable lug for main contacts finely stranded type of connectable conductor cross-sections • for control circuit inely stranded with core end processing • for control circuit inely stranded with core end processing • all AWG cables for control circuit solid 1x (0.5 4.6 mm²). 2x (0.5 1.5 mm²) 1x (0.5 4.5 mm²	type of connectable conductor cross-sections	
type of connectable conductor cross-sections of control dirout finely stranded with core end processing of control dirout finely stranded with core end processing of control dirout finely stranded with core end processing of control dirout finely stranded with core end processing of control dirout finely stranded with core end processing of control dirout finely stranded with core end processing of control dirout finely stranded with core end processing of control dirout strander in the deptate and motor maximum of the digital inputs at DC maximum of motion contacts with sorew-type terminals of control contacts w	3	,
of control circuit solid of control circuit solid of control circuit solid into control circuit solid into (0.5 2.5 mm²), 2x (0.5 2.5 mm²) volume soft starter and motor maximum of the egital inputs at DC maximum of the egital inputs at DC maximum of the egital inputs at DC maximum of or auxiliary and control contacts with sorew-type terminals of or auxiliary and control contacts with sorew-type terminals of or auxiliary and control contacts with sorew-type terminals of or auxiliary and control contacts with sorew-type terminals of or auxiliary and control contacts with sorew-type terminals of or auxiliary and control contacts with sorew-type terminals of or auxiliary and control contacts with sorew-type terminals of or auxiliary and control contacts with sorew-type terminals of or auxiliary and control contacts with sorew-type terminals of or auxiliary and control contacts with sorew-type terminals of or auxiliary and control contacts with sorew-type terminals of or auxiliary and control contacts with sorew-type terminals of or auxiliary and control contacts with sorew-type terminals of or auxiliary and control contacts with sorew-type terminals of or auxiliary and control contacts with sorew-type terminals of or auxiliary and control contacts with sorew-type terminals of or auxiliary and control contacts with sorew-type terminals of or auxiliary and control contacts with sorew-type terminals of or auxiliary and control contacts with sorew-type terminals of or auxiliary and control contacts with sorew-type terminals of or auxiliary and control contacts with sorew-type terminals of or auxiliary and control contacts with sorew-type terminals of or auxiliary and control contacts with sorew-type terminals of or auxiliary and control contacts with sorew-type terminals of or auxiliary and control contacts with sorew-type terminals of or auxiliary and control contacts wit		2x (25 120 mm²)
of control circuit finely stranded with core end processing of at AWG cables for control circuit solid wire length		
processing		
wire length • between soft starter and motor maximum • at the digital inputs at DC maximum 1 1000 m tightening torque • for main contacts with screw-type terminals • for suxiliary and control contacts with screw-type	processing	
between soft starter and motor maximum at the digital inputs at DC maximum 1 000 m tightering torque • for main contacts with screw-type terminals • for auxiliary and control contacts with screw-type terminals • for main contacts with screw-type terminals • for main contacts with screw-type terminals • for suidilary and control contacts with screw-type terminals • for suidilary and control contacts with screw-type terminals • for suidilary and control contacts with screw-type terminals • for suidilary and control contacts with screw-type terminals ### Ambient conditions installation altitude at height above sea level maximum ambient temperature • during operation • during storage and transport • during storage and transport • during storage and transport • during storage acc. to IEC 60721 • during transport acc		1x (20 12), 2x (20 14)
• of the digital inputs at DC maximum tightening torque • for main contacts with screw-type terminals • for auxiliary and control contacts with screw-type terminals • during operation • during operation • during operation • during operation • during storage and transport • during operation according to UL • usable for Standard Faults at 460/480 V at insidedable circuit according to UL • usable for High Faults at 457600 V and contr		
tightening torque • for main contacts with screw-type terminals • for availity and control contacts with screw-type terminals tightening torque (libf-in) • for main contacts with screw-type terminals • for availity and control contacts with screw-type terminals Ambient conditions installation altitude at height above sea level maximum ambient temperature • during storage and transport • during storage and transport • during storage and transport • during storage acc. to IEC 60721 • during transport acc. to IEC 60721 • Communication Protocol communication module is supported • PROFINET standard • PROFINET standard • PROFINET high-reture • Clemetyle For Standard Faults at 460/480 V at coording to UL. — usable for Standard Faults at 460/480 V at coording to UL. — usable for Standard Faults at 4576/00 V at inside-deta circuit according to UL. — usable for Standard Faults at 575/600 V a inside-deta circuit according to UL. — usable for Standard Faults at 575/600 V a inside-deta circuit according to UL. — usable for Standard Faults up to 575/600 V — usable for Standard Faults up to 575/600 V — usable for Standard Faults up to 575/600 V — usable for Standard Faults up to 575/600 V — usable for Standard Faults up to 575/600 V — usable for Standard Faults up to 575/600 V — usable for Standard Faults up to 575/600 V — usable for Standard Faults up to 575/600 V — usable for Standard Faults up to 575/600 V — usable for Standard Faults up to 575/600 V — usable for Standard Faults up to 575/600 V — usable for Standard Faults up to 575/600 V — usable for Standard Faults up to 575/600 V — usable for Standard Faults up to 575/600 V — usable for Standard Faults up to 575/600 V — usable for Standard Faults up to 575/600 V — usable for Standard Faults up to 575/600 V — usable for Standard Faults up to 575/600 V — usable for Standard Faults up to 575/600 V — usable for Standard Faults up to 575/		
• for main contacts with screw-type terminals • for auxillary and control contacts with screw-type terminals • for for caction screw-type terminals • for for caction screw-type terminals • for for auxillary and terminals and for contacts with screw-type terminals • for		1 000 m
• for auxiliary and control contacts with screw-type terminals • for framin contacts with screw-type terminals • for auxiliary and control contacts with screw-type terminals Ambient conditions Installation attitude at height above sea level maximum ambient temperature • during operation • during storage and transport • during storage acc. to IEC 60721 • during storage acc. to IEC 60721 • during storage acc. to IEC 60721 EMC emitted interference Communication/ Protocol communication module is supported • PROFINET standard • PROFINE		
tightening torque (lbf-in) • for main contacts with screw-type terminals • for auxiliary and control contacts with screw-type terminals • for auxiliary and control contacts with screw-type terminals • for auxiliary and control contacts with screw-type terminals • for auxiliary and control contacts with screw-type terminals • during control conditions **Time Terminal Control Contro		
• for main contacts with screw-type terminals • for auxiliary and control contacts with screw-type terminals • for auxiliary and control contacts with screw-type terminals Ambient conditions installation altitude at height above sea level maximum ambient temperature • during operation • during storage and transport • during storage and transport • during storage acc. to IEC 60721 • during storage acc. to IEC 60721 • during storage acc. to IEC 60721 • during transport acc. to IEC 60721 • Communication/Protocol EMC emitted interference Communication/Protocol PROFINET standard • PROFINET standard • PROFINET high-feature • PROFIBUS ULCSA ratings manufacturer's article number • of circuit broaker — usable for Standard Faults at 460/480 V a cocording to UL — usable for Standard Faults at 460/480 V at inside-delta circuit according to UL — usable for Standard Faults at 460/480 V at inside-delta circuit according to UL — usable for Standard Faults at 575/600 V according to UL — usable for Standard Faults at 575/600 V according to UL — usable for Standard Faults at 575/600 V according to UL — usable for Standard Faults at 575/600 V according to UL — usable for Standard Faults at 575/600 V according to UL — usable for Standard Faults at 575/600 V according to UL — usable for Standard Faults at 575/600 V according to UL — usable for Standard Faults at 575/600 V according to UL — usable for Standard Faults at 575/600 V according to UL — usable for Standard Faults at 575/600 V according to UL — usable for Standard Faults at 575/600 V according to UL — usable for Standard Faults at 575/600 V according to UL — usable for Standard Faults up to 575/600 V according to UL — usable for Standard Faults up to 575/600 V according to UL — usable for Standard Faults up to 575/600 V according to UL — usable for Standard Faults at 575/600 V according to UL — usable for Standard Faults at 575/600 V ac		0.8 1.2 N·m
• for auxiliary and control contacts with screw-type terminals Ambient conditions installation altitude at height above sea level maximum ambient temperature • during operation • during storage and transport • during storage and transport • during storage acc. to IEC 60721 • during thresport acc. to IEC 60721 • during transport acc. to IEC 60721 • PROFINET Ingh-feature • PROFINET standard • PROFINET standard • PROFINET ligh-feature • EtherNet/IP • Modbus RTU • Modbus TCP • PROFIBUS Tyes "Yes • EtherNet/IP • Modbus TCP • PROFIBUS Tyes "Yes "	tightening torque [lbf·in]	
Ambient conditions installation altitude at height above sea level maximum ambient temperature • during peration • during storage and transport • during operation acc. to IEC 60721 • during storage acc. to IEC 60721 • during storage acc. to IEC 60721 • during storage acc. to IEC 60721 • during transport acc. to IEC 60721 • PROFINET standard • Stemens type: 3VA52, max. 250 A; lq = 10 kA Siemens type: 3VA52, max. 250 A; lq max = 65 kA Siemens type: 3VA52, max. 250 A; lq = 10 kA Siemens type: 3VA52, max. 250 A; lq = 10 kA Siemens type: 3VA52, max. 250 A; lq = 10 kA Siemens type: 3VA52, max. 250 A; lq = 10 kA Siemens type: 3VA52, max. 250 A; lq = 10 kA Siemens type: 3VA52, max. 250 A; lq = 10 kA Siemens type: 3VA52, max. 250 A; lq = 10 kA Siemens type: 3VA52, max. 250 A; lq = 10 kA Siemens type: 3VA52, max. 250 A; lq = 10 kA Siemens type: 3VA52, max. 250 A; lq = 10 kA Siemens type: 3VA52, max. 250 A; lq = 10 kA Siemens type: 3VA52, max. 250 A; lq = 10 kA Siemens type: 3VA52, max. 250 A; lq = 10 kA Siemens type: 3VA52, max. 250 A; lq = 10 kA Siemens type: 3VA52, max. 250 A; lq = 10 kA Siemens type: 3VA52, max. 250 A; lq = 10 kA Siemens type: 3VA52, max. 250 A; lq = 10 kA Siemens type: 3VA52, max. 250 A; lq = 10 kA Siemens type: 3VA52, max. 250 A; lq = 10 kA Siemens type: 3VA52, max.	 for main contacts with screw-type terminals 	89 124 lbf·in
installation altitude at height above sea level maximum ambient temperature during operation during storage and transport during operation acc. to IEC 60721 during storage acc. to IEC 60721 during storage acc. to IEC 60721 during transport acc. to IEC 60721 during transport acc. to IEC 60721 EMC emitted interference communication Protocol communication module is supported PROFINET standard PROFINET standard PROFIBUS ULICSA ratings manufacturer's article number of circuit breaker usable for High Faults at 460/480 V at inside-delta circuit according to UL usable for High Faults at 460/480 V at inside-delta circuit according to UL usable for High Faults at 575/600 V according to UL usable for Standard Faults at 575/600 V according to UL usable for High Faults up to 575/600 V according to UL usable for Standard Faults		7 10.3 lbf·in
ambient temperature during operation during storage and transport environmental category during storage acc. to IEC 60721 during transport acc. to IEC 60721 EMC emitted interference communication Protocol communication Protocol communication Module is supported PROFINET standard PROFINET standard PROFINET high-feature Ethernket/IP Modbus RTU PROFIBUS pros manufacturer's article number of circuit breaker — usable for Standard Faults at 460/480 V at inside-delta circuit according to UL — usable for Standard Faults at 460/480 V at inside-delta circuit according to UL — usable for Standard Faults at 575/600 V acc	Ambient conditions	
ambient temperature during operation during storage and transport environmental category during storage acc. to IEC 60721 during transport acc. to IEC 60721 EMC emitted interference communication Protocol communication Protocol communication Module is supported PROFINET standard PROFINET standard PROFINET high-feature Ethernket/IP Modbus RTU PROFIBUS pros manufacturer's article number of circuit breaker — usable for Standard Faults at 460/480 V at inside-delta circuit according to UL — usable for Standard Faults at 460/480 V at inside-delta circuit according to UL — usable for Standard Faults at 575/600 V acc	installation altitude at height above sea level maximum	5 000 m; Derating as of 1000 m, see catalog
during operation during storage and transport during operation acc. to IEC 60721 during storage acc. to IEC 60721 during operation acc. to IEC 60721 during storage acc. to IEC 60721 during transport acc. to IEC 60721 EMC emitted interference Dommunication protocol communication module is supported PROFINET standard PROFINET standard PROFINET standard PROFINET standard PROFINET high-feature EtherNet/IP Modbus RTU Modb		
environmental category • during operation acc. to IEC 60721 • during storage acc. to IEC 60721 • during transport acc. to IEC 60721 EMC emitted interference communication/ Protocol communication/ Protocol communication module is supported • PROFINET standard • PROFINET standard • PROFINET standard • PROFINET standard • PROFIBUS • Modbus RTU • Modbus RTU • Modbus TCP • PROFIBUS Tyes manufacturer's article number • of circuit breaker — usable for High Faults at 460/480 V according to UL — usable for High Faults at 460/480 V at inside-delta circuit according to UL — usable for Standard Faults at 450/480 V at inside-delta circuit according to UL — usable for High Faults at 450/480 V at inside-delta circuit according to UL — usable for High Faults at 450/480 V at inside-delta circuit according to UL — usable for High Faults at 450/480 V at inside-delta circuit according to UL — usable for High Faults at 450/480 V at inside-delta circuit according to UL — usable for High Faults at 450/480 V at inside-delta circuit according to UL — usable for Standard Faults at 575/600 V at inside-delta circuit according to UL — usable for Standard Faults at 575/600 V at inside-delta circuit according to UL — usable for Standard Faults at 575/600 V at inside-delta circuit according to UL — usable for Standard Faults at 575/600 V at inside-delta circuit according to UL — usable for Standard Faults at 575/600 V at inside-delta circuit according to UL — usable for Standard Faults at 575/600 V at inside-delta circuit according to UL — usable for Standard Faults at 575/600 V at inside-delta circuit according to UL — usable for High Faults at 450/480 V at inside-delta circuit according to UL — usable for High Faults at 450/480 V at inside-delta circuit according to UL — usable for High Faults at 450/480 V at inside-	during operation	
• during operation acc. to IEC 60721 • during storage acc. to IEC 60721 • during storage acc. to IEC 60721 • during transport acc. to IEC 60721 EMC emitted interference Communication Protocol communication module is supported • PROFINET standard • PROFINET standard • PROFINET high-feature • EtherNet/IP • Modbus RTU • Modbus RTU • PROFIBUS UL/CSA ratings manufacturer's article number • of circuit breaker — usable for Standard Faults at 460/480 V according to UL — usable for High Faults at 460/480 V at inside-delta circuit according to UL — usable for High Faults at 460/480 V at inside-delta circuit according to UL — usable for High Faults at 575/600 V according to UL — usable for Standard Faults at 5	 during storage and transport 	-40 +80 °C
mist), 3S2 (sand must not get into the devices), 3M6 • during storage acc. to IEC 60721 • during transport acc. to IEC 60721 EMC emitted interference communication Protocol communication module is supported • PROFINET standard • PROFINET standard • PROFINET standard • PROFISES • Modbus RTU • Modbus RTU • Modbus TCP • PROFIBUS UL/CSA ratings manufacturer's article number • of circuit breaker — usable for High Faults at 460/480 V according to UL — usable for Standard Faults at 450/480 V at insidedelta circuit according to UL — usable for High Faults at 450/480 V at insidedelta circuit according to UL — usable for Standard Faults at 575/600 V according to UL — usable for Standard Faults at 575/600 V at insidedelta circuit according to UL — usable for Standard Faults at 575/600 V at insidedelta circuit according to UL — usable for Standard Faults at 575/600 V at insidedelta circuit according to UL — usable for Standard Faults at 575/600 V at insidedelta circuit according to UL — usable for Standard Faults at 575/600 V at insidedelta circuit according to UL — usable for Standard Faults at 575/600 V at insidedelta circuit according to UL — usable for Standard Faults at 575/600 V at insidedelta circuit according to UL — usable for Standard Faults at 575/600 V at insidedelta circuit according to UL — usable for Standard Faults at 575/600 V at insidedelta circuit according to UL — usable for Standard Faults at 575/600 V at insidedelta circuit according to UL — usable for Standard Faults at 575/600 V at insidedelta circuit according to UL — usable for Standard Faults at 575/600 V at insidedelta circuit according to UL — usable for Standard Faults at 575/600 V at insidedelta circuit according to UL — usable for Standard Faults at 575/600 V according to UL — usable for Standard Faults at 575/600 V according to UL — usable for Standard Faults at 575/600 V according to UL — usable for Standard Faults at 575/600 V according to UL — usable for Standard Faults at 575/600 V according to UL		
ot get inside the devices), 1M4 2K2, 2C1, 2S1, 2M2 (max. fall height 0.3 m) EMC emitted interference acc. to IEC 60947-4-2: Class A Communication Protocol communication module is supported PROFINET standard PROFINET standard PROFINET high-feature EtherNet/IIP Modbus RTU PROFIBUS UL/CSA ratings manufacturer's article number of circuit breaker usable for Standard Faults at 460/480 V according to UL usable for High Faults at 460/480 V at inside-delta circuit according to UL usable for Standard Faults at 575/600 V according to UL usable for Standard Faults at 575/600 V according to UL usable for Standard Faults at 575/600 V according to UL usable for Standard Faults at 575/600 V according to UL usable for Standard Faults at 575/600 V according to UL usable for Standard Faults at 575/600 V according to UL usable for Standard Faults at 575/600 V according to UL usable for Standard Faults at 575/600 V according to UL usable for Standard Faults at 575/600 V according to UL usable for Standard Faults at 575/600 V according to UL usable for Standard Faults up to 575/600 V according to UL usable for High Faults at 575/600 V according to UL usable for High Faults at 575/600 V according to UL Type: Class RK5 / K5, max. 400 A; Iq = 10 kA Type: Class J / L, max. 350 A; Iq = 100 kA	• during operation acc. to IEC 60721	
EMC emitted interference communication Protocol communication module is supported • PROFINET standard • PROFINET high-feature • EtherNet/IP • Modbus RTU • Modbus RTU • PROFIBUS UL/CSA ratings manufacturer's article number • of circuit breaker — usable for Standard Faults at 460/480 V according to UL — usable for High Faults at 460/480 V at inside-delta circuit according to UL — usable for Standard Faults at 460/480 V at inside-delta circuit according to UL — usable for Standard Faults at 575/600 V according to UL — usable for High Faults at 575/600 V at inside-delta circuit according to UL — usable for High Faults at 575/600 V at inside-delta circuit according to UL — usable for High Faults at 575/600 V at inside-delta circuit according to UL — usable for High Faults at 575/600 V at inside-delta circuit according to UL — usable for High Faults at 575/600 V at inside-delta circuit according to UL - usable for High Faults at 575/600 V at inside-delta circuit according to UL - usable for High Faults at 575/600 V at inside-delta circuit according to UL - usable for High Faults at 575/600 V at inside-delta circuit according to UL - usable for High Faults at 575/600 V at inside-delta circuit according to UL - usable for High Faults at 575/600 V at inside-delta circuit according to UL - usable for High Faults up to 575/600 V at inside-delta circuit according to UL - usable for High Faults up to 575/600 V at inside-delta circuit according to UL - usable for High Faults up to 575/600 V at inside-delta circuit according to UL - usable for High Faults up to 575/600 V according to UL - usable for High Faults up to 575/600 V Type: Class J/L, max. 350 A; Iq = 10 kA Type: Class J/L, max. 350 A; Iq = 100 kA	• during storage acc. to IEC 60721	
communication / Protocol communication module is supported PROFINET standard PROFINET high-feature EtherNet/IP Modbus RTU Modbus RTU Modbus TCP PROFIBUS PROFIBUS Wes PROFIBUS Wes ILICSA ratings manufacturer's article number of circuit breaker — usable for Standard Faults at 460/480 V according to UL — usable for High Faults at 460/480 V at inside-delta circuit according to UL — usable for Standard Faults at 460/480 V at inside-delta circuit according to UL — usable for Standard Faults at 460/480 V at inside-delta circuit according to UL — usable for Standard Faults at 575/600 V at inside-delta circuit according to UL — usable for High Faults at 575/600 V at inside-delta circuit according to UL — usable for Standard Faults at 575/600 V at inside-delta circuit according to UL — usable for Standard Faults at 575/600 V at inside-delta circuit according to UL — usable for Standard Faults at 575/600 V at inside-delta circuit according to UL — usable for Standard Faults at 575/600 V at inside-delta circuit according to UL — usable for Standard Faults at 575/600 V at inside-delta circuit according to UL Of the fuse — usable for High Faults up to 575/600 V according to UL Type: Class RK5 / K5, max. 400 A; Iq = 10 kA Type: Class J / L, max. 350 A; Iq = 10 kA Type: Class J / L, max. 350 A; Iq = 10 kA	 during transport acc. to IEC 60721 	2K2, 2C1, 2S1, 2M2 (max. fall height 0.3 m)
communication module is supported • PROFINET standard • PROFINET standard • PROFINET high-feature • EtherNet/IP • Modbus RTU • Modbus TCP • PROFIBUS **Tes	EMC emitted interference	acc. to IEC 60947-4-2: Class A
PROFINET high-feature PROFINET high-feature PROFINET high-feature PROFINET high-feature Pres Modbus RTU Pres Modbus TCP PROFIBUS Pres Modbus TCP PROFIBUS Wes Modbus TCP PROFIBUS Wes UL/CSA ratings Manufacturer's article number of circuit breaker — usable for Standard Faults at 460/480 V according to UL — usable for Standard Faults at 460/480 V at inside-delta circuit according to UL — usable for High Faults at 460/480 V at inside-delta circuit according to UL — usable for Standard Faults at 575/600 V according to UL — usable for High Faults at 575/600 V at inside-delta circuit according to UL — usable for Standard Faults at 575/600 V at inside-delta circuit according to UL — usable for Standard Faults at 575/600 V at inside-delta circuit according to UL — usable for Standard Faults at 575/600 V at inside-delta circuit according to UL — usable for Standard Faults up to 575/600 V at inside-delta circuit according to UL • of the fuse — usable for Standard Faults up to 575/600 V according to UL — usable for Standard Faults up to 575/600 V according to UL — usable for Standard Faults up to 575/600 V according to UL — usable for Standard Faults up to 575/600 V according to UL — usable for High Faults up to 575/600 V according to UL — usable for High Faults up to 575/600 V according to UL — usable for High Faults up to 575/600 V according to UL — usable for Standard Faults up to 575/600 V according to UL — usable for Standard Faults up to 575/600 V according to UL — usable for High Faults up to 575/600 V according to UL — usable for High Faults up to 575/600 V according to UL — usable for High Faults up to 575/600 V according to UL — usable for Standard Faults up to 575/600 V according to UL — usable for Standard Faults up to 575/600 V according to UL — usable for Standard Faults up to 575/600 V according to UL — usable for High Faults up to 575/600 V according to UL — usable for Standard Faults up to 575/600 V according to UL — usable for High Faults up to 575/600 V according to UL	Communication/ Protocol	
PROFINET high-feature EtherNet/IP Modbus RTU Modbus TCP PROFIBUS Wes ILICSA ratings manufacturer's article number of circuit breaker usable for Standard Faults at 460/480 V according to UL usable for Standard Faults at 460/480 V at inside-delta circuit according to UL usable for High Faults at 460/480 V at inside-delta circuit according to UL usable for Standard Faults at 460/480 V at inside-delta circuit according to UL usable for Standard Faults at 460/480 V at inside-delta circuit according to UL usable for Standard Faults at 460/480 V at inside-delta circuit according to UL usable for Standard Faults at 575/600 V according to UL usable for Standard Faults at 575/600 V at inside-delta circuit according to UL usable for Standard Faults at 575/600 V at inside-delta circuit according to UL usable for Standard Faults at 575/600 V at inside-delta circuit according to UL usable for Standard Faults at 575/600 V at inside-delta circuit according to UL usable for Standard Faults up to 575/600 V according to UL Type: Class RK5 / K5, max. 400 A; Iq = 10 kA Type: Class RK5 / K5, max. 400 A; Iq = 10 kA	communication module is supported	
EtherNet/IP Modbus RTU Yes Modbus TCP PROFIBUS Wes PROFIBUS Wes Wes Yes Yes Yes Yes Wes Wes Wes	 PROFINET standard 	Yes
Modbus RTU Modbus TCP PROFIBUS Tyes Yes Yes Yes Yes Yes Yes Yes	 PROFINET high-feature 	Yes
 Modbus TCP PROFIBUS Yes Yes PROFIBUS Yes Siemens type: 3VA52, max. 250 A; Iq max = 65 kA Siemens type: 3VA52, max. 250 A; Iq max = 65 kA Siemens type: 3VA52, max. 250 A; Iq max = 65 kA Siemens type: 3VA52, max. 250 A; Iq max = 65 kA Siemens type: 3VA52, max. 250 A; Iq max = 65 kA Siemens type: 3VA52, max. 250 A; Iq max = 65 kA Siemens type: 3VA52, max. 250 A; Iq max = 65 kA Siemens type: 3VA52, max. 250 A; Iq max = 65 kA Siemens type: 3VA52, max. 250 A; Iq max = 65 kA Siemens type: 3VA52, max. 250 A; Iq max = 65 kA Siemens type: 3VA52, max. 250 A; Iq max = 65 kA Siemens type: 3VA52, max. 250 A; Iq max = 65 kA Siemens type: 3VA52, max. 250 A; Iq max = 65 kA Siemens type: 3VA52, max. 250 A; Iq max = 65 kA Siemens type: 3VA52, max. 250 A; Iq max = 65 kA Siemens type: 3VA52, max. 250 A; Iq max = 65 kA Siemens type: 3VA52, max. 250 A; Iq max = 65 kA Siemens type: 3VA52, max. 250 A; Iq		Yes
PROFIBUS Wasulfacturer's article number of circuit breaker usable for Standard Faults at 460/480 V according to UL usable for Standard Faults at 460/480 V at inside-delta circuit according to UL usable for High Faults at 460/480 V at inside-delta circuit according to UL usable for Standard Faults at 460/480 V at inside-delta circuit according to UL usable for Standard Faults at 575/600 V according to UL usable for Standard Faults at 575/600 V at inside-delta circuit according to UL usable for Standard Faults at 575/600 V at inside-delta circuit according to UL usable for Standard Faults at 575/600 V at inside-delta circuit according to UL usable for Standard Faults at 575/600 V at inside-delta circuit according to UL usable for Standard Faults at 575/600 V at inside-delta circuit according to UL of the fuse usable for Standard Faults up to 575/600 V according to UL usable for Standard Faults up to 575/600 V according to UL Type: Class RK5 / K5, max. 400 A; Iq = 10 kA Type: Class J / L, max. 350 A; Iq = 100 kA	Modbus RTU	Yes
manufacturer's article number • of circuit breaker — usable for Standard Faults at 460/480 V according to UL — usable for Standard Faults at 460/480 V at inside-delta circuit according to UL — usable for High Faults at 460/480 V at inside-delta circuit according to UL — usable for High Faults at 460/480 V at inside-delta circuit according to UL — usable for High Faults at 460/480 V at inside-delta circuit according to UL — usable for Standard Faults at 575/600 V according to UL — usable for High Faults at 575/600 V at inside-delta circuit according to UL — usable for Standard Faults at 575/600 V at inside-delta circuit according to UL — usable for Standard Faults at 575/600 V at inside-delta circuit according to UL — usable for Standard Faults at 575/600 V at inside-delta circuit according to UL • of the fuse — usable for Standard Faults up to 575/600 V according to UL — usable for High Faults up to 575/600 V according to UL — usable for High Faults up to 575/600 V according to UL — usable for High Faults up to 575/600 V according to UL — usable for High Faults up to 575/600 V according to UL — usable for High Faults up to 575/600 V according to UL — usable for High Faults up to 575/600 V according to UL — usable for High Faults up to 575/600 V according to UL — usable for High Faults up to 575/600 V according to UL — usable for High Faults up to 575/600 V according to UL — usable for High Faults up to 575/600 V according to UL — usable for High Faults up to 575/600 V according to UL — usable for High Faults up to 575/600 V according to UL — usable for High Faults up to 575/600 V according to UL — usable for High Faults up to 575/600 V according to UL — usable for High Faults up to 575/600 V according to UL — usable for High Faults at 460/480 V according to UL — usable for High Faults at 460/480 V according to UL — usable for High Faults at 460/480 V according to UL — usable for High Faults at 460/480 V according to UL — usable for High Faults at 460/480 V according to UL — usa	Modbus TCP	Yes
manufacturer's article number of circuit breaker usable for Standard Faults at 460/480 V according to UL usable for Standard Faults at 460/480 V at inside-delta circuit according to UL usable for High Faults at 460/480 V at inside-delta circuit according to UL usable for Standard Faults at 460/480 V at inside-delta circuit according to UL usable for Standard Faults at 575/600 V according to UL usable for High Faults at 575/600 V at inside-delta circuit according to UL usable for Standard Faults at 575/600 V at inside-delta circuit according to UL usable for Standard Faults at 575/600 V at inside-delta circuit according to UL usable for Standard Faults at 575/600 V at inside-delta circuit according to UL soft the fuse usable for Standard Faults up to 575/600 V according to UL usable for High Faults up to 575/600 V according to UL soft the fuse usable for High Faults up to 575/600 V according to UL Type: Class RK5 / K5, max. 400 A; Iq = 10 kA Type: Class J / L, max. 350 A; Iq = 100 kA	111011200	Yes
 of circuit breaker — usable for Standard Faults at 460/480 V according to UL — usable for High Faults at 460/480 V actording to UL — usable for Standard Faults at 460/480 V at inside-delta circuit according to UL — usable for High Faults at 460/480 V at inside-delta circuit according to UL — usable for Standard Faults at 575/600 V according to UL — usable for High Faults at 575/600 V at inside-delta circuit according to UL — usable for High Faults at 575/600 V at inside-delta circuit according to UL — usable for Standard Faults at 575/600 V at inside-delta circuit according to UL — usable for Standard Faults at 575/600 V at inside-delta circuit according to UL — usable for Standard Faults at 575/600 V at inside-delta circuit according to UL — usable for Standard Faults at 575/600 V at inside-delta circuit according to UL • of the fuse — usable for Standard Faults up to 575/600 V according to UL — usable for High Faults up to 575/600 V Type: Class RK5 / K5, max. 400 A; Iq = 10 kA 	UL/CSA ratings	
 — usable for Standard Faults at 460/480 V according to UL — usable for High Faults at 460/480 V according to UL — usable for Standard Faults at 460/480 V at inside-delta circuit according to UL — usable for High Faults at 460/480 V at inside-delta circuit according to UL — usable for Standard Faults at 460/480 V at inside-delta circuit according to UL — usable for Standard Faults at 575/600 V according to UL — usable for High Faults at 575/600 V at inside-delta circuit according to UL — usable for Standard Faults at 575/600 V at inside-delta circuit according to UL — usable for Standard Faults at 575/600 V at inside-delta circuit according to UL • of the fuse — usable for Standard Faults up to 575/600 V — usable for Standard Faults up to 575/600 V — usable for Standard Faults up to 575/600 V — usable for Standard Faults up to 575/600 V — usable for High Faults up to 575/600 V — usable for High Faults up to 575/600 V — usable for High Faults up to 575/600 V — usable for High Faults up to 575/600 V — usable for High Faults up to 575/600 V — usable for High Faults up to 575/600 V — usable for High Faults up to 575/600 V — usable for High Faults up to 575/600 V — usable for High Faults up to 575/600 V — usable for High Faults up to 575/600 V — usable for High Faults up to 575/600 V — usable for High Faults up to 575/600 V — usable for High Faults up to 575/600 V — usable for High Faults up to 575/600 V — usable for High Faults up to 575/600 V — usable for High Faults up to 575/600 V — usable for High Faults up to 575/600 V — usable for High Faults up to 575/600 V — usable for Standard Faults up to 575/600 V — usable for Standard Faults up to 575/600 V — usable for Standard Faults up to 575/600 V —	manufacturer's article number	
according to UL — usable for High Faults at 460/480 V at inside-delta circuit according to UL — usable for Standard Faults at 460/480 V at inside-delta circuit according to UL — usable for Standard Faults at 460/480 V at inside-delta circuit according to UL — usable for Standard Faults at 575/600 V according to UL — usable for High Faults at 575/600 V at inside-delta circuit according to UL — usable for Standard Faults at 575/600 V at inside-delta circuit according to UL — usable for Standard Faults at 575/600 V at inside-delta circuit according to UL — usable for Standard Faults at 575/600 V at inside-delta circuit according to UL — usable for Standard Faults up to 575/600 V at inside-delta circuit according to UL • of the fuse — usable for Standard Faults up to 575/600 V at inside-delta circuit according to UL • of the fuse — usable for Standard Faults up to 575/600 V at inside-delta circuit according to UL • of the fuse — usable for High Faults up to 575/600 V Type: Class RK5 / K5, max. 250 A; Iq = 10 kA Type: Class J / L, max. 350 A; Iq = 100 kA	of circuit breaker	
to UL — usable for Standard Faults at 460/480 V at inside-delta circuit according to UL — usable for High Faults at 460/480 V at inside-delta circuit according to UL — usable for Standard Faults at 575/600 V according to UL — usable for High Faults at 575/600 V according to UL — usable for High Faults at 575/600 V at inside-delta circuit according to UL — usable for Standard Faults at 575/600 V at inside-delta circuit according to UL — usable for Standard Faults at 575/600 V at inside-delta circuit according to UL • of the fuse — usable for Standard Faults up to 575/600 V at inside-delta circuit according to UL • of the fuse — usable for High Faults up to 575/600 V according to UL — usable for High Faults up to 575/600 V Type: Class RK5 / K5, max. 250 A; Iq = 10 kA Type: Class RK5 / K5, max. 400 A; Iq = 10 kA		Siemens type: 3VA52, max. 250 A; Iq = 10 kA
inside-delta circuit according to UL — usable for High Faults at 460/480 V at inside-delta circuit according to UL — usable for Standard Faults at 575/600 V according to UL — usable for High Faults at 575/600 V at inside-delta circuit according to UL — usable for Standard Faults at 575/600 V at inside-delta circuit according to UL — usable for Standard Faults at 575/600 V at inside-delta circuit according to UL • of the fuse — usable for Standard Faults up to 575/600 V according to UL — usable for High Faults up to 575/600 V Type: Class RK5 / K5, max. 400 A; Iq = 10 kA Type: Class J / L, max. 350 A; Iq = 100 kA		Siemens type: 3VA52, max. 250 A; lq max = 65 kA
 — usable for High Faults at 460/480 V at inside-delta circuit according to UL — usable for Standard Faults at 575/600 V according to UL — usable for High Faults at 575/600 V at inside-delta circuit according to UL — usable for Standard Faults at 575/600 V at inside-delta circuit according to UL • of the fuse — usable for Standard Faults up to 575/600 V according to UL • of the fuse — usable for High Faults up to 575/600 V according to UL Type: Class RK5 / K5, max. 250 A; Iq max = 65 kA Siemens type: 3VA52, max. 250 A; Iq max = 65 kA Siemens type: 3VA52, max. 250 A; Iq max = 65 kA Siemens type: 3VA52, max. 250 A; Iq max = 65 kA Siemens type: 3VA52, max. 250 A; Iq max = 65 kA Siemens type: 3VA52, max. 250 A; Iq max = 65 kA Siemens type: 3VA52, max. 250 A; Iq max = 65 kA Siemens type: 3VA52, max. 250 A; Iq max = 65 kA Siemens type: 3VA52, max. 250 A; Iq max = 65 kA Siemens type: 3VA52, max. 250 A; Iq max = 65 kA Siemens type: 3VA52, max. 250 A; Iq max = 65 kA Siemens type: 3VA52, max. 250 A; Iq max = 65 kA Siemens type: 3VA52, max. 250 A; Iq max = 65 kA Siemens type: 3VA52, max. 250 A; Iq max = 65 kA Siemens type: 3VA52, max. 250 A; Iq max = 65 kA Siemens type: 3VA52, max. 250 A; Iq max = 65 kA Siemens type: 3VA52, max. 250 A; Iq max = 65 kA Siemens type: 3VA52, max. 250 A; Iq max = 65 kA Siemens type: 3VA52, max. 250 A; Iq max = 65 kA Siemens type: 3VA52, max. 250 A; Iq max = 65 kA Siemens type: 3VA52, max. 250 A; Iq max = 65 kA Siemens type: 3VA52, max. 250 A; Iq max = 65 kA Siemens type: 3VA52, max. 250 A; Iq max = 65 kA Siemens type: 3VA52, max. 250 A; Iq max = 65 kA Siemens type: 3VA52, m		Siemens type: 3VA52, max. 250 A; Iq = 10 kA
according to UL — usable for High Faults at 575/600 V at insidedelta circuit according to UL — usable for Standard Faults at 575/600 V at inside-delta circuit according to UL • of the fuse — usable for Standard Faults up to 575/600 V according to UL — usable for High Faults up to 575/600 V Type: Class RK5 / K5, max. 250 A; Iq = 10 kA Type: Class RK5 / K5, max. 400 A; Iq = 10 kA Type: Class J / L, max. 350 A; Iq = 100 kA		Siemens type: 3VA52, max. 250 A; Iq max = 65 kA
 usable for High Faults at 575/600 V at insidedelta circuit according to UL usable for Standard Faults at 575/600 V at inside-delta circuit according to UL of the fuse usable for Standard Faults up to 575/600 V according to UL usable for High Faults up to 575/600 V Type: Class RK5 / K5, max. 250 A; Iq = 10 kA Type: Class J / L, max. 350 A; Iq = 100 kA 		Siemens type: 3VA52, max. 250 A; lq = 10 kA
inside-delta circuit according to UL • of the fuse — usable for Standard Faults up to 575/600 V according to UL — usable for High Faults up to 575/600 V Type: Class RK5 / K5, max. 400 A; Iq = 10 kA Type: Class J / L, max. 350 A; Iq = 100 kA	— usable for High Faults at 575/600 V at inside-	Siemens type: 3VA52, max. 250 A; lq max = 65 kA
 of the fuse usable for Standard Faults up to 575/600 V according to UL usable for High Faults up to 575/600 V Type: Class RK5 / K5, max. 400 A; Iq = 10 kA Type: Class J / L, max. 350 A; Iq = 100 kA 		Siemens type: 3VA52, max. 250 A; lq = 10 kA
according to UL — usable for High Faults up to 575/600 V Type: Class J / L, max. 350 A; Iq = 100 kA	9	
— usable for High Faults up to 575/600 V Type: Class J / L, max. 350 A; Iq = 100 kA		Type: Class RK5 / K5, max. 400 A; Iq = 10 kA
	— usable for High Faults up to 575/600 V	Type: Class J / L, max. 350 A; Iq = 100 kA

 usable for Standard Faults at inside-delta circuit up to 575/600 V according to UL 	Type: Class RK5 / K5, max. 400 A; Iq = 10 kA
 usable for High Faults at inside-delta circuit up to 575/600 V according to UL 	Type: Class J / L, max. 350 A; Iq = 100 kA
operating power [hp] for 3-phase motors	
 at 200/208 V at 50 °C rated value 	50 hp
 at 220/230 V at 50 °C rated value 	50 hp
 at 460/480 V at 50 °C rated value 	100 hp
 at 200/208 V at inside-delta circuit at 50 °C rated value 	75 hp
 at 220/230 V at inside-delta circuit at 50 °C rated value 	100 hp
• at 460/480 V at inside-delta circuit at 50 °C rated value	200 hp
contact rating of auxiliary contacts according to UL	R300-B300
Safety related data	
protection class IP on the front acc. to IEC 60529	IP00; IP20 with cover
touch protection on the front acc. to IEC 60529	finger-safe, for vertical contact from the front with cover
electromagnetic compatibility	acc. to IEC 60947-4-2
ATEX	
certificate of suitability	
• ATEX	Yes
• IECEx	Yes
 according to ATEX directive 2014/34/EU 	BVS 18 ATEX F 003 X
type of protection according to ATEX directive 2014/34/EU	II (2)G [Ex eb Gb] [Ex db Gb] [Ex pxb Gb], II (2)D [Ex tb Db] [Ex pxb Db], I (M2) [Ex db Mb]
hardware fault tolerance acc. to IEC 61508 relating to ATEX	0
PFDavg with low demand rate acc. to IEC 61508 relating to ATEX	0.008
PFHD with high demand rate acc. to EN 62061 relating	
to ATEX	0.0000005 1/h
to ATEX Safety Integrity Level (SIL) acc. to IEC 61508 relating to ATEX	0.0000005 1/h SIL1
Safety Integrity Level (SIL) acc. to IEC 61508 relating	

Certificates/ approvals

General Product Approval

EMC

For use in hazardous locations













For use in hazardous locations Declaration of Conformity

Test Certificates

Marine / Shipping





Type Test Certificates/Test Report







Marine / Shipping

other





Confirmation

Further information

Information- and Downloadcenter (Catalogs, Brochures,...)

https://www.siemens.com/ic10

Industry Mall (Online ordering system)

https://mall.industry.siemens.com/mall/en/en/Catalog/product?mlfb=3RW5536-6HA14

Cax online generator

http://support.automation.siemens.com/WW/CAXorder/default.aspx?lang=en&mlfb=3RW5536-6HA14

Service&Support (Manuals, Certificates, Characteristics, FAQs,...)

https://support.industry.siemens.com/cs/ww/en/ps/3RW5536-6HA14

Image database (product images, 2D dimension drawings, 3D models, device circuit diagrams, EPLAN macros, ...)

http://www.automation.siemens.com/bilddb/cax_de.aspx?mlfb=3RW5536-6HA14&lang=en

Characteristic: Tripping characteristics, I2t, Let-through current

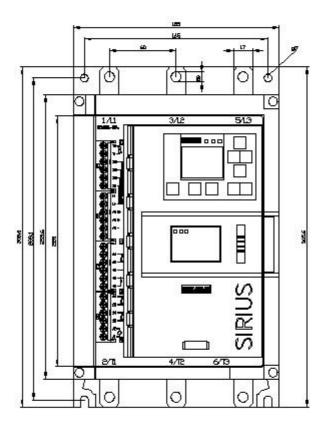
https://support.industry.siemens.com/cs/ww/en/ps/3RW5536-6HA14/char

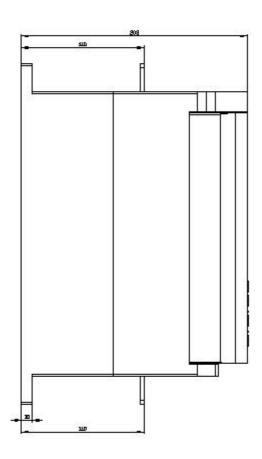
Characteristic: Installation altitude

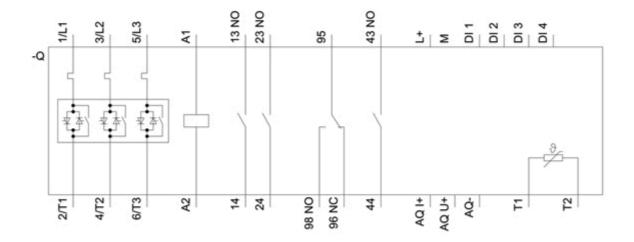
http://www.automation.siemens.com/bilddb/index.aspx?view=Search&mlfb=3RW5536-6HA14&objecttype=14&gridview=view1

Simulation Tool for Soft Starters (STS)

https://support.industry.siemens.com/cs/ww/en/view/101494917







last modified: 3/9/2021 🖸