SIEMENS

Data sheet 3RW5527-1HA14



SIRIUS soft starter 200-480 V 93 A, 110-250 V AC Screw terminals

product brand name	SIRIUS		
product category	Hybrid switching devices		
product designation	Soft starter		
product type designation	3RW55		
manufacturer's article number			
 of high feature HMI module usable 	3RW5980-0HF00		
 of communication module PROFINET standard usable 	3RW5980-0CS00		
 of communication module PROFINET high-feature usable 	3RW5950-0CH00		
 of communication module PROFIBUS usable 	3RW5980-0CP00		
 of communication module Modbus TCP usable 	3RW5980-0CT00		
 of communication module Modbus RTU usable 	3RW5980-0CR00		
 of communication module Ethernet/IP 	3RW5980-0CE00		
 of circuit breaker usable at 400 V 	3VA2216-7MN32-0AA0; Type of coordination 1, Iq = 15 kA, CLASS 10		
 of circuit breaker usable at 500 V 	3VA2216-7MN32-0AA0; Type of coordination 1, Iq = 10 kA, CLASS 10		
 of circuit breaker usable at 400 V at inside-delta circuit 	3VA2220-7MN32-0AA0: Type of coordination 1, Iq = 15 kA, CLASS 10		
 of circuit breaker usable at 500 V at inside-delta circuit 	3VA2220-7MN32-0AA0; Type of coordination 1, Iq = 10 kA, CLASS 10		
 of the gG fuse usable up to 690 V 	3NA3136-6; Type of coordination 1, Iq = 65 kA		
 of the gG fuse usable at inside-delta circuit up to 500 V 	3NA3136-6; Type of coordination 1, Iq = 65 kA		
 of full range R fuse link for semiconductor protection usable up to 690 V 	3NE1224-0; Type of coordination 2, Iq = 65 kA		
 of back-up R fuse link for semiconductor protection usable up to 690 V 	3NE3227: Type of coordination 2, Iq = 65 kA		

General technical data	
starting voltage [%]	20 100 %
stopping voltage [%]	50 50 %
start-up ramp time of soft starter	0 360 s
ramp-down time of soft starter	0 360 s
start torque [%]	10 100 %
stopping torque [%]	10 100 %
torque limitation [%]	20 200 %
current limiting value [%] adjustable	125 800 %
breakaway voltage [%] adjustable	40 100 %
breakaway time adjustable	0 2 s
number of parameter sets	3

accuracy class acc. to IEC 61557-12	5 %			
certificate of suitability	· ·			
CE marking	Yes			
UL approval	Yes			
CSA approval	Yes			
product component				
HMI-High Feature	Yes			
is supported HMI-High Feature	Yes			
product feature integrated bypass contact system	Yes			
number of controlled phases	3			
trip class	CLASS 10A / 10E (default) / 20E / 30E; acc. to IEC 60947-4-2			
current unbalance limiting value [%]	10 60 %			
ground-fault monitoring limiting value [%]	10 95 %			
recovery time after overload trip adjustable	60 1 800 s			
buffering time in the event of power failure				
for main current circuit	100 ms			
for control circuit	100 ms			
idle time adjustable	0 255 s			
insulation voltage rated value	480 V			
degree of pollution	3, acc. to IEC 60947-4-2			
impulse voltage rated value	6 kV			
blocking voltage of the thyristor maximum	1 400 V			
service factor	1.15			
surge voltage resistance rated value	6 kV			
maximum permissible voltage for safe isolation				
between main and auxiliary circuit	480 V; does not apply for thermistor connection			
utilization category acc. to IEC 60947-4-2	AC 53a			
shock resistance	15 g / 11 ms, from 6 g / 11 ms with potential contact lifting			
vibration resistance	15 mm up to 6 Hz; 2 g up to 500 Hz			
	To this of the orange of the control			
reference code acc. to IEC 81346-2	Q			
reference code acc. to IEC 81346-2 Substance Prohibitance (Date)				
reference code acc. to IEC 81346-2 Substance Prohibitance (Date) product function	Q 15.02.2018 00:00:00			
reference code acc. to IEC 81346-2 Substance Prohibitance (Date) product function • ramp-up (soft starting)	Q 15.02.2018 00:00:00 Yes			
reference code acc. to IEC 81346-2 Substance Prohibitance (Date) product function • ramp-up (soft starting) • ramp-down (soft stop)	Q 15.02.2018 00:00:00 Yes Yes			
reference code acc. to IEC 81346-2 Substance Prohibitance (Date) product function • ramp-up (soft starting) • ramp-down (soft stop) • breakaway pulse	Q 15.02.2018 00:00:00 Yes Yes			
reference code acc. to IEC 81346-2 Substance Prohibitance (Date) product function • ramp-up (soft starting) • ramp-down (soft stop) • breakaway pulse • adjustable current limitation	Q 15.02.2018 00:00:00 Yes Yes Yes Yes			
reference code acc. to IEC 81346-2 Substance Prohibitance (Date) product function • ramp-up (soft starting) • ramp-down (soft stop) • breakaway pulse • adjustable current limitation • creep speed in both directions of rotation	Q 15.02.2018 00:00:00 Yes Yes Yes Yes Yes			
reference code acc. to IEC 81346-2 Substance Prohibitance (Date) product function • ramp-up (soft starting) • ramp-down (soft stop) • breakaway pulse • adjustable current limitation	Q 15.02.2018 00:00:00 Yes Yes Yes Yes			
reference code acc. to IEC 81346-2 Substance Prohibitance (Date) product function • ramp-up (soft starting) • ramp-down (soft stop) • breakaway pulse • adjustable current limitation • creep speed in both directions of rotation • pump ramp down • DC braking	Q 15.02.2018 00:00:00 Yes Yes Yes Yes Yes Yes Yes Yes Yes			
reference code acc. to IEC 81346-2 Substance Prohibitance (Date) product function • ramp-up (soft starting) • ramp-down (soft stop) • breakaway pulse • adjustable current limitation • creep speed in both directions of rotation • pump ramp down • DC braking • motor heating	Q 15.02.2018 00:00:00 Yes Yes Yes Yes Yes Yes Yes Yes Yes Ye			
reference code acc. to IEC 81346-2 Substance Prohibitance (Date) product function • ramp-up (soft starting) • ramp-down (soft stop) • breakaway pulse • adjustable current limitation • creep speed in both directions of rotation • pump ramp down • DC braking	Q 15.02.2018 00:00:00 Yes Yes Yes Yes Yes Yes Yes Yes Yes Ye			
reference code acc. to IEC 81346-2 Substance Prohibitance (Date) product function • ramp-up (soft starting) • ramp-down (soft stop) • breakaway pulse • adjustable current limitation • creep speed in both directions of rotation • pump ramp down • DC braking • motor heating	Q 15.02.2018 00:00:00 Yes Yes Yes Yes Yes Yes Yes Yes Yes Ye			
reference code acc. to IEC 81346-2 Substance Prohibitance (Date) product function • ramp-up (soft starting) • ramp-down (soft stop) • breakaway pulse • adjustable current limitation • creep speed in both directions of rotation • pump ramp down • DC braking • motor heating • slave pointer function	Q 15.02.2018 00:00:00 Yes Yes Yes Yes Yes Yes Yes Yes Yes Ye			
reference code acc. to IEC 81346-2 Substance Prohibitance (Date) product function • ramp-up (soft starting) • ramp-down (soft stop) • breakaway pulse • adjustable current limitation • creep speed in both directions of rotation • pump ramp down • DC braking • motor heating • slave pointer function • trace function	Q 15.02.2018 00:00:00 Yes Yes Yes Yes Yes Yes Yes Yes Yes Ye			
reference code acc. to IEC 81346-2 Substance Prohibitance (Date) product function • ramp-up (soft starting) • ramp-down (soft stop) • breakaway pulse • adjustable current limitation • creep speed in both directions of rotation • pump ramp down • DC braking • motor heating • slave pointer function • trace function • intrinsic device protection	Q 15.02.2018 00:00:00 Yes Yes Yes Yes Yes Yes Yes Yes Yes Ye			
reference code acc. to IEC 81346-2 Substance Prohibitance (Date) product function • ramp-up (soft starting) • ramp-down (soft stop) • breakaway pulse • adjustable current limitation • creep speed in both directions of rotation • pump ramp down • DC braking • motor heating • slave pointer function • trace function • intrinsic device protection • motor overload protection	Q 15.02.2018 00:00:00 Yes Yes Yes Yes Yes Yes Yes Yes Yes Ye			
reference code acc. to IEC 81346-2 Substance Prohibitance (Date) product function • ramp-up (soft starting) • ramp-down (soft stop) • breakaway pulse • adjustable current limitation • creep speed in both directions of rotation • pump ramp down • DC braking • motor heating • slave pointer function • trace function • intrinsic device protection • motor overload protection	Q 15.02.2018 00:00:00 Yes Yes Yes Yes Yes Yes Yes Yes Yes Ye			
reference code acc. to IEC 81346-2 Substance Prohibitance (Date) product function • ramp-up (soft starting) • ramp-down (soft stop) • breakaway pulse • adjustable current limitation • creep speed in both directions of rotation • pump ramp down • DC braking • motor heating • slave pointer function • trace function • intrinsic device protection • motor overload protection • evaluation of thermistor motor protection • inside-delta circuit	Q 15.02.2018 00:00:00 Yes Yes Yes Yes Yes Yes Yes Yes Yes Ye			
reference code acc. to IEC 81346-2 Substance Prohibitance (Date) product function • ramp-up (soft starting) • ramp-down (soft stop) • breakaway pulse • adjustable current limitation • creep speed in both directions of rotation • pump ramp down • DC braking • motor heating • slave pointer function • trace function • intrinsic device protection • motor overload protection • evaluation of thermistor motor protection • inside-delta circuit • auto-RESET	Q 15.02.2018 00:00:00 Yes Yes Yes Yes Yes Yes Yes Yes Yes Ye			
reference code acc. to IEC 81346-2 Substance Prohibitance (Date) product function	Q 15.02.2018 00:00:00 Yes Yes Yes Yes Yes Yes Yes Yes Yes Ye			
reference code acc. to IEC 81346-2 Substance Prohibitance (Date) product function • ramp-up (soft starting) • ramp-down (soft stop) • breakaway pulse • adjustable current limitation • creep speed in both directions of rotation • pump ramp down • DC braking • motor heating • slave pointer function • trace function • intrinsic device protection • motor overload protection • evaluation of thermistor motor protection • inside-delta circuit • auto-RESET • manual RESET • remote reset	Q 15.02.2018 00:00:00 Yes Yes Yes Yes Yes Yes Yes Yes Yes Ye			
reference code acc. to IEC 81346-2 Substance Prohibitance (Date) product function • ramp-up (soft starting) • ramp-down (soft stop) • breakaway pulse • adjustable current limitation • creep speed in both directions of rotation • pump ramp down • DC braking • motor heating • slave pointer function • trace function • intrinsic device protection • motor overload protection • evaluation of thermistor motor protection • inside-delta circuit • auto-RESET • manual RESET • remote reset • communication function	Q 15.02.2018 00:00:00 Yes Yes Yes Yes Yes Yes Yes Yes Yes Ye			
reference code acc. to IEC 81346-2 Substance Prohibitance (Date) product function • ramp-up (soft starting) • ramp-down (soft stop) • breakaway pulse • adjustable current limitation • creep speed in both directions of rotation • pump ramp down • DC braking • motor heating • slave pointer function • trace function • intrinsic device protection • motor overload protection • motor overload protection • evaluation of thermistor motor protection • inside-delta circuit • auto-RESET • manual RESET • remote reset • communication function • operating measured value display	Q 15.02.2018 00:00:00 Yes Yes Yes Yes Yes Yes Yes Yes Yes Ye			
reference code acc. to IEC 81346-2 Substance Prohibitance (Date) product function • ramp-up (soft starting) • ramp-down (soft stop) • breakaway pulse • adjustable current limitation • creep speed in both directions of rotation • pump ramp down • DC braking • motor heating • slave pointer function • trace function • intrinsic device protection • intrinsic device protection • motor overload protection • evaluation of thermistor motor protection • inside-delta circuit • auto-RESET • manual RESET • remote reset • communication function • operating measured value display • event list • error logbook	Q 15.02.2018 00:00:00 Yes Yes Yes Yes Yes Yes Yes Yes Yes Ye			
reference code acc. to IEC 81346-2 Substance Prohibitance (Date) product function • ramp-up (soft starting) • ramp-down (soft stop) • breakaway pulse • adjustable current limitation • creep speed in both directions of rotation • pump ramp down • DC braking • motor heating • slave pointer function • trace function • intrinsic device protection • intrinsic device protection • motor overload protection • evaluation of thermistor motor protection • inside-delta circuit • auto-RESET • manual RESET • remote reset • communication function • operating measured value display • event list • error logbook • via software parameterizable	Q 15.02.2018 00:00:00 Yes Yes Yes Yes Yes Yes Yes Yes Yes Ye			
reference code acc. to IEC 81346-2 Substance Prohibitance (Date) product function • ramp-up (soft starting) • ramp-down (soft stop) • breakaway pulse • adjustable current limitation • creep speed in both directions of rotation • pump ramp down • DC braking • motor heating • slave pointer function • trace function • intrinsic device protection • intrinsic device protection • motor overload protection • evaluation of thermistor motor protection • inside-delta circuit • auto-RESET • manual RESET • remote reset • communication function • operating measured value display • event list • error logbook	Q 15.02.2018 00:00:00 Yes Yes Yes Yes Yes Yes Yes Yes Yes Ye			

- apring type terminal	No			
spring-type terminal	No			
PROFlenergy	Yes; in connection with the PROFINET Standard and PROFINET High- Feature communication modules			
firmware update	Yes			
removable terminal for control circuit				
	Yes			
voltage ramp	Yes			
• torque control	Yes			
 combined braking 	Yes			
analog output	Yes; 4 20 mA (default) / 0 10 V			
 programmable control inputs/outputs 	Yes			
 condition monitoring 	Yes			
 automatic parameterisation 	Yes			
 application wizards 	Yes			
 alternative run-down 	Yes			
 emergency operation mode 	Yes			
 reversing operation 	Yes			
 soft starting at heavy starting conditions 	Yes			
Power Electronics				
operational current				
• at 40 °C rated value	93 A			
at 40 °C rated value minimum	19 A			
at 50 °C rated value	82.5 A			
at 60 °C rated value at 60 °C rated value	75.5 A			
operational current at inside-delta circuit				
at 40 °C rated value	161 A			
at 50 °C rated value	143 A			
at 60 °C rated value	131 A			
	131 A			
operating voltage	200 400 V			
• rated value	200 480 V			
at inside-delta circuit rated value	200 480 V			
relative negative tolerance of the operating voltage	-15 %			
relative positive tolerance of the operating voltage	10 %			
relative negative tolerance of the operating voltage at inside-delta circuit	-15 %			
relative positive tolerance of the operating voltage at	10 %			
inside-delta circuit				
operating power for 3-phase motors				
 at 230 V at 40 °C rated value 	22 kW			
 at 230 V at inside-delta circuit at 40 °C rated value 	45 kW			
 at 400 V at 40 °C rated value 	45 kW			
 at 400 V at inside-delta circuit at 40 °C rated value 	90 kW			
Operating frequency 1 rated value	50 Hz			
Operating frequency 2 rated value	60 Hz			
relative negative tolerance of the operating frequency	-10 %			
relative positive tolerance of the operating frequency	10 %			
minimum load [%]	10 %; Relative to set le			
power loss [W] for rated value of the current at AC				
at 40 °C after startup	28 W			
at 50 °C after startup	25 W			
at 60 °C after startup	23 W			
power loss [W] at AC at current limitation 350 %				
• at 40 °C during startup	1 258 W			
at 40 °C during startup at 50 °C during startup				
	1 065 W			
at 60 °C during startup tupe of the meter protection	948 W			
type of the motor protection	Electronic, tripping in the event of thermal overload of the motor			
Control circuit/ Control	10			
type of voltage of the control supply voltage	AC			
control supply voltage at AC				
● at 50 Hz	110 250 V			

● at 60 Hz	110 250 V				
relative negative tolerance of the control supply voltage at AC at 50 Hz	-15 %				
relative positive tolerance of the control supply voltage at AC at 50 Hz	10 %				
relative negative tolerance of the control supply voltage at AC at 60 Hz	-15 %				
relative positive tolerance of the control supply voltage at AC at 60 Hz	10 %				
control supply voltage frequency	50 60 Hz				
relative negative tolerance of the control supply voltage frequency	-10 %				
relative positive tolerance of the control supply voltage frequency	10 %				
control supply current in standby mode rated value	100 mA				
holding current in bypass operation rated value	180 mA				
locked-rotor current at close of bypass contact	0.8 A				
maximum					
inrush current peak at application of control supply voltage maximum	43 A				
duration of inrush current peak at application of control supply voltage	1.6 ms				
design of the overvoltage protection	Varistor				
design of short-circuit protection for control circuit	4 A gG fuse (Icu=1 kA), 6 A quick-acting fuse (Icu=1 kA), C1 miniature circuit breaker (Icu= 600 A), C6 miniature circuit breaker (Icu= 300 A); Is not part of scope of supply				
Inputs/ Outputs					
number of digital inputs	4				
	4				
parameterizable					
number of inputs for thermistor connection	1; Type A PTC or Klixon / Thermoclick				
number of digital outputs	4				
 number of digital outputs parameterizable 	3				
number of digital outputs not parameterizable	1				
digital output version	3 normally-open contacts (NO) / 1 changeover contact (CO)				
number of analog outputs	1				
switching capacity current of the relay outputs					
 at AC-15 at 250 V rated value 	3 A				
• at DC-13 at 24 V rated value	1A				
Installation/ mounting/ dimensions					
mounting position	Vertical (can be rotated +/- 90° and tilted forward or backward +/- 22.5°)				
fastening method	screw fixing				
height	306 mm				
width	185 mm				
depth	203 mm				
required spacing with side-by-side mounting					
forwards	10 mm				
backwards	0 mm				
upwards	100 mm				
downwards	75 mm				
at the side	5 mm				
weight without packaging	7.15 kg				
	7.10 kg				
Connections/ Terminals					
type of electrical connection					
for main current circuit	box terminal				
 for control circuit 	screw-type terminals				
width of connection bar maximum	25 mm				
wire length for thermistor connection	25 mm				
wire length for thermistor connection • with conductor cross-section = 0.5 mm² maximum					
wire length for thermistor connection	25 mm				

type of connectable conductor cross-sections				
 for main contacts for box terminal using the front clamping point solid 	1x (2.5 16 mm²)			
 for main contacts for box terminal using the front clamping point finely stranded with core end processing 	1x (2.5 50 mm²)			
 for main contacts for box terminal using the front clamping point stranded 	1x (10 70 mm²)			
 at AWG cables for main contacts for box terminal using the front clamping point 	1x (10 2/0)			
 for main contacts for box terminal using the back clamping point solid 	1x (2.5 16 mm²)			
 at AWG cables for main contacts for box terminal using the back clamping point 	1x (10 2/0)			
 for main contacts for box terminal using both clamping points solid 	2x (2.5 16 mm²)			
 for main contacts for box terminal using both clamping points finely stranded with core end processing 	2x (2.5 35 mm²)			
 for main contacts for box terminal using both clamping points stranded 	2x (6 16 mm²), 2x (10 50 mm²)			
 for main contacts for box terminal using the back clamping point finely stranded with core end processing 	1x (2.5 50 mm²)			
 for main contacts for box terminal using the back clamping point stranded 	1x (10 70 mm²)			
type of connectable conductor cross-sections				
 for control circuit solid 	1x (0.5 4.0 mm²), 2x (0.5 2.5 mm²)			
 for control circuit finely stranded with core end processing 	1x (0.5 2.5 mm²), 2x (0.5 1.5 mm²)			
at AWG cables for control circuit solid	1x (20 12), 2x (20 14)			
wire length				
 between soft starter and motor maximum 	800 m			
 at the digital inputs at DC maximum 	1 000 m			
tightening torque				
 for main contacts with screw-type terminals 	4.5 6 N·m			
 for auxiliary and control contacts with screw-type terminals 	0.8 1.2 N·m			
tightening torque [lbf·in]				
 for main contacts with screw-type terminals 	40 53 lbf·in			
 for auxiliary and control contacts with screw-type terminals 	7 10.3 lbf·in			
Ambient conditions				
installation altitude at height above sea level maximum	5 000 m; Derating as of 1000 m, see catalog			
ambient temperature				
during operation	-25 +60 °C; Please observe derating at temperatures of 40 °C or above			
during storage and transport	-40 +80 °C			
environmental category				
• during operation acc. to IEC 60721	3K6 (no ice formation, only occasional condensation), 3C3 (no salt mist), 3S2 (sand must not get into the devices), 3M6			
 during storage acc. to IEC 60721 	1K6 (only occasional condensation), 1C2 (no salt mist), 1S2 (sand must not get inside the devices), 1M4			
during transport acc. to IEC 60721	2K2, 2C1, 2S1, 2M2 (max. fall height 0.3 m)			
EMC emitted interference	acc. to IEC 60947-4-2: Class A, Class B on request			
Communication/ Protocol				
communication module is supported				
 PROFINET standard 	Yes			
PROFINET high-feature	Yes			
EtherNet/IP	Yes			
Modbus RTU	Yes			
Modbus TCP	Yes			
PROFIBUS	Yes			
- 1 1101 1500				

UL/CSA ratings					
manufacturer's article number					
of circuit breaker					
 usable for Standard Faults at 460/480 V according to UL 	Siemens type: 3VA51, max. 125 A; Iq = 10 kA				
 usable for High Faults at 460/480 V according to UL 	Siemens type: 3VA51, max. 125 A; Iq max = 65 kA				
 usable for Standard Faults at 460/480 V at inside-delta circuit according to UL 	Siemens type: 3VA51, max. 125 A; Iq = 10 kA				
 usable for High Faults at 460/480 V at inside- delta circuit according to UL 	Siemens type: 3VA51, max. 125 A; Iq max = 65 kA				
 usable for Standard Faults at 575/600 V according to UL 	Siemens type: 3VA51, max. 125 A; lq = 10 kA				
 usable for High Faults at 575/600 V at inside- delta circuit according to UL 	Siemens type: 3VA51, max. 125 A; lq max = 65 kA				
 usable for Standard Faults at 575/600 V at inside-delta circuit according to UL 	Siemens type: 3VA51, max. 125 A; Iq = 10 kA				
of the fuse					
 usable for Standard Faults up to 575/600 V according to UL 	Type: Class RK5 / K5, max. 300 A; lq = 10 kA				
 usable for High Faults up to 575/600 V according to UL 	Type: Class J / L, max. 250 A; Iq = 100 kA				
 usable for Standard Faults at inside-delta circuit up to 575/600 V according to UL 	Type: Class RK5 / K5, max. 300 A; Iq = 10 kA				
— usable for High Faults at inside-delta circuit up to 575/600 V according to UL	Type: Class J / L, max. 250 A; Iq = 100 kA				
operating power [hp] for 3-phase motors					
 at 200/208 V at 50 °C rated value 	25 hp				
 at 220/230 V at 50 °C rated value 	30 hp				
 at 460/480 V at 50 °C rated value 	60 hp				
 at 200/208 V at inside-delta circuit at 50 °C rated value 	40 hp				
 at 220/230 V at inside-delta circuit at 50 °C rated value 	50 hp				
at 460/480 V at inside-delta circuit at 50 °C rated value	100 hp				
contact rating of auxiliary contacts according to UL	R300-B300				
Safety related data					
protection class IP on the front acc. to IEC 60529	IP00; IP20 with cover				
touch protection on the front acc. to IEC 60529	finger-safe, for vertical conta	ct from the front with c	over		
electromagnetic compatibility	acc. to IEC 60947-4-2				
ATEX					
certificate of suitability					
• ATEX	Yes				
• IECEx	Yes				
 according to ATEX directive 2014/34/EU 	BVS 18 ATEX F 003 X				
type of protection according to ATEX directive 2014/34/EU	II (2)G [Ex eb Gb] [Ex db Gb] [Ex pxb Gb], II (2)D [Ex tb Db] [Ex pxb Db], I (M2) [Ex db Mb]				
hardware fault tolerance acc. to IEC 61508 relating to ATEX	0				
PFDavg with low demand rate acc. to IEC 61508 relating to ATEX	0.008				
PFHD with high demand rate acc. to EN 62061 relating to ATEX	0.0000005 1/h				
Safety Integrity Level (SIL) acc. to IEC 61508 relating to ATEX	SIL1				
T1 value for proof test interval or service life acc. to IEC 61508 relating to ATEX	3 y				
Certificates/ approvals					
General Product Approval		EMC	For use in hazard- ous locations		













For use in hazardous locations Declaration of Conformity

Test Certificates

Marine / Shipping





Type Test Certificates/Test Report







Marine / Shipping

other





Confirmation

Further information

Information- and Downloadcenter (Catalogs, Brochures,...)

https://www.siemens.com/ic10

Industry Mall (Online ordering system)

https://mall.industry.siemens.com/mall/en/en/Catalog/product?mlfb=3RW5527-1HA14

Cax online generator

http://support.automation.siemens.com/WW/CAXorder/default.aspx?lang=en&mlfb=3RW5527-1HA14

Service&Support (Manuals, Certificates, Characteristics, FAQs,...)

https://support.industry.siemens.com/cs/ww/en/ps/3RW5527-1HA14

 $Image\ database\ (product\ images,\ 2D\ dimension\ drawings,\ 3D\ models,\ device\ circuit\ diagrams,\ EPLAN\ macros,\ ...)$

http://www.automation.siemens.com/bilddb/cax_de.aspx?mlfb=3RW5527-1HA14&lang=en

Characteristic: Tripping characteristics, I2t, Let-through current

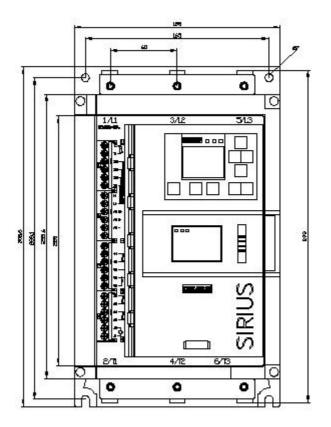
https://support.industry.siemens.com/cs/ww/en/ps/3RW5527-1HA14/char

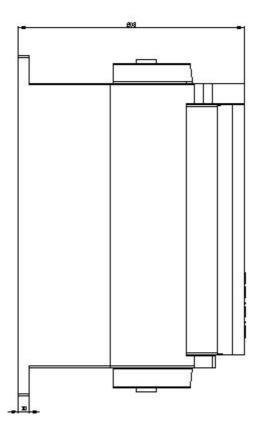
Characteristic: Installation altitude

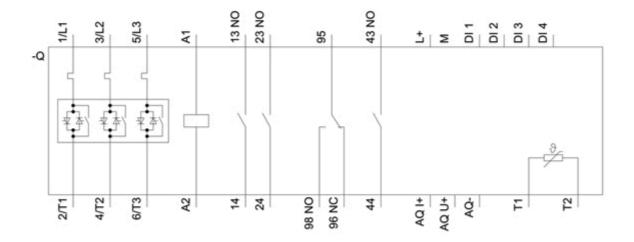
http://www.automation.siemens.com/bilddb/index.aspx?view=Search&mlfb=3RW5527-1HA14&objecttype=14&gridview=view1

Simulation Tool for Soft Starters (STS)

https://support.industry.siemens.com/cs/ww/en/view/101494917







last modified: 3/9/2021 🖸