SIEMENS

Data sheet

3RW5526-3HA14



SIRIUS soft starter 200-480 V 77 A, 110-250 V AC spring-type terminals

product brand name	SIRIUS
product category	Hybrid switching devices
product designation	Soft starter
product type designation	3RW55
manufacturer's article number	
 of high feature HMI module usable 	<u>3RW5980-0HF00</u>
 of communication module PROFINET standard usable 	<u>3RW5980-0CS00</u>
 of communication module PROFINET high-feature usable 	<u>3RW5950-0CH00</u>
 of communication module PROFIBUS usable 	<u>3RW5980-0CP00</u>
 of communication module Modbus TCP usable 	<u>3RW5980-0CT00</u>
 of communication module Modbus RTU usable 	<u>3RW5980-0CR00</u>
 of communication module Ethernet/IP 	<u>3RW5980-0CE00</u>
 of circuit breaker usable at 400 V 	3VA2110-7MN32-0AA0; Type of coordination 1, Iq = 65 kA, CLASS 10
 of circuit breaker usable at 500 V 	3VA2110-7MN32-0AA0: Type of coordination 1. lq = 20 kA, CLASS 10
 of circuit breaker usable at 400 V at inside-delta circuit 	3VA2216-7MN32-0AA0; Type of coordination 1, Iq = 65 kA, CLASS 10
 of circuit breaker usable at 500 V at inside-delta circuit 	3VA2216-7MN32-0AA0; Type of coordination 1, Iq = 65 kA, CLASS 10
 of the gG fuse usable up to 690 V 	3NA3132-6; Type of coordination 1, Iq = 65 kA
 of the gG fuse usable at inside-delta circuit up to 500 V 	<u>3NA3132-6; Type of coordination 1, Iq = 65 kA</u>
 of full range R fuse link for semiconductor protection usable up to 690 V 	<u>3NE1224-0; Type of coordination 2, Iq = 65 kA</u>
 of back-up R fuse link for semiconductor protection usable up to 690 V 	<u>3NE3227: Type of coordination 2. Iq = 65 kA</u>
General technical data	
starting voltage [%]	20 100 %
stopping voltage [%]	50 50 %
start-up ramp time of soft starter	0 360 s
ramp-down time of soft starter	0 360 s
start torque [%]	10 100 %
stopping torque [%]	10 100 %
torque limitation [%]	20 200 %
current limiting value [%] adjustable	125 800 %
breakaway voltage [%] adjustable	40 100 %
breakaway time adjustable	0 2 s
number of parameter sets	3


accuracy class acc. to IEC 61557-12	5 %
certificate of suitability	
CE marking	Yes
 UL approval 	Yes
CSA approval	Yes
product component	
HMI-High Feature	Yes
 is supported HMI-High Feature 	Yes
product feature integrated bypass contact system	Yes
number of controlled phases	3
trip class	CLASS 10A / 10E (default) / 20E / 30E; acc. to IEC 60947-4-2
current unbalance limiting value [%]	10 60 %
ground-fault monitoring limiting value [%]	10 95 %
recovery time after overload trip adjustable	60 1 800 s
buffering time in the event of power failure	
 for main current circuit 	100 ms
for control circuit	100 ms
idle time adjustable	0 255 s
insulation voltage rated value	480 V
degree of pollution	3, acc. to IEC 60947-4-2
impulse voltage rated value	6 kV
blocking voltage of the thyristor maximum	1 400 V
service factor	1.15
surge voltage resistance rated value	6 kV
maximum permissible voltage for safe isolation	
 between main and auxiliary circuit 	480 V; does not apply for thermistor connection
utilization category acc. to IEC 60947-4-2	AC 53a
shock resistance	15 g / 11 ms, from 6 g / 11 ms with potential contact lifting
vibration resistance	15 mm up to 6 Hz; 2 g up to 500 Hz
Vibration resistance	
reference code acc. to IEC 81346-2	Q
reference code acc. to IEC 81346-2	Q
reference code acc. to IEC 81346-2 Substance Prohibitance (Date)	Q
reference code acc. to IEC 81346-2 Substance Prohibitance (Date) product function	Q 15.02.2018 00:00:00
reference code acc. to IEC 81346-2 Substance Prohibitance (Date) product function • ramp-up (soft starting)	Q 15.02.2018 00:00:00 Yes
reference code acc. to IEC 81346-2 Substance Prohibitance (Date) product function • ramp-up (soft starting) • ramp-down (soft stop)	Q 15.02.2018 00:00:00 Yes Yes
reference code acc. to IEC 81346-2 Substance Prohibitance (Date) product function • ramp-up (soft starting) • ramp-down (soft stop) • breakaway pulse	Q 15.02.2018 00:00:00 Yes Yes
reference code acc. to IEC 81346-2 Substance Prohibitance (Date) product function • ramp-up (soft starting) • ramp-down (soft stop) • breakaway pulse • adjustable current limitation	Q 15.02.2018 00:00:00 Yes Yes Yes
reference code acc. to IEC 81346-2 Substance Prohibitance (Date) product function • ramp-up (soft starting) • ramp-down (soft stop) • breakaway pulse • adjustable current limitation • creep speed in both directions of rotation	Q 15.02.2018 00:00:00 Yes Yes Yes Yes Yes
reference code acc. to IEC 81346-2 Substance Prohibitance (Date) product function • ramp-up (soft starting) • ramp-down (soft stop) • breakaway pulse • adjustable current limitation • creep speed in both directions of rotation • pump ramp down	Q 15.02.2018 00:00:00 Yes Yes Yes Yes Yes Yes
reference code acc. to IEC 81346-2 Substance Prohibitance (Date) product function • ramp-up (soft starting) • ramp-down (soft stop) • breakaway pulse • adjustable current limitation • creep speed in both directions of rotation • pump ramp down • DC braking	Q 15.02.2018 00:00:00 Yes Yes Yes Yes Yes Yes Yes
reference code acc. to IEC 81346-2 Substance Prohibitance (Date) product function • ramp-up (soft starting) • ramp-down (soft stop) • breakaway pulse • adjustable current limitation • creep speed in both directions of rotation • pump ramp down • DC braking • motor heating	Q 15.02.2018 00:00:00 Yes Yes Yes Yes Yes Yes Yes Yes
reference code acc. to IEC 81346-2 Substance Prohibitance (Date) product function • ramp-up (soft starting) • ramp-down (soft stop) • breakaway pulse • adjustable current limitation • creep speed in both directions of rotation • pump ramp down • DC braking • motor heating • slave pointer function	Q 15.02.2018 00:00:00 Yes Yes Yes Yes Yes Yes Yes Yes Yes
reference code acc. to IEC 81346-2 Substance Prohibitance (Date) product function • ramp-up (soft starting) • ramp-down (soft stop) • breakaway pulse • adjustable current limitation • creep speed in both directions of rotation • pump ramp down • DC braking • motor heating • slave pointer function • trace function	Q 15.02.2018 00:00:00 Yes Yes Yes Yes Yes Yes Yes Yes Yes Yes
reference code acc. to IEC 81346-2 Substance Prohibitance (Date) product function • ramp-up (soft starting) • ramp-down (soft stop) • breakaway pulse • adjustable current limitation • creep speed in both directions of rotation • pump ramp down • DC braking • motor heating • slave pointer function • trace function • intrinsic device protection	Q 15.02.2018 00:00:00 Yes Yes Yes Yes Yes Yes Yes Yes
reference code acc. to IEC 81346-2 Substance Prohibitance (Date) product function • ramp-up (soft starting) • ramp-down (soft stop) • breakaway pulse • adjustable current limitation • creep speed in both directions of rotation • pump ramp down • DC braking • motor heating • slave pointer function • trace function • intrinsic device protection • motor overload protection	Q 15.02.2018 00:00:00 Yes Yes Yes Yes Yes Yes Yes Yes
reference code acc. to IEC 81346-2 Substance Prohibitance (Date) product function • ramp-up (soft starting) • ramp-down (soft stop) • breakaway pulse • adjustable current limitation • creep speed in both directions of rotation • pump ramp down • DC braking • motor heating • slave pointer function • trace function • intrinsic device protection • motor overload protection	Q 15.02.2018 00:00:00 Yes Yes Yes Yes Yes Yes Yes Yes
reference code acc. to IEC 81346-2 Substance Prohibitance (Date) product function • ramp-up (soft starting) • ramp-down (soft stop) • breakaway pulse • adjustable current limitation • creep speed in both directions of rotation • pump ramp down • DC braking • motor heating • slave pointer function • trace function • intrinsic device protection • motor overload protection • motor overload protection	Q 15.02.2018 00:00:00 Yes Yes Yes Yes Yes Yes Yes Yes
reference code acc. to IEC 81346-2 Substance Prohibitance (Date) product function • ramp-up (soft starting) • ramp-down (soft stop) • breakaway pulse • adjustable current limitation • creep speed in both directions of rotation • pump ramp down • DC braking • motor heating • slave pointer function • trace function • intrinsic device protection • motor overload protection • evaluation of thermistor motor protection • inside-delta circuit • auto-RESET	Q 15.02.2018 00:00:00 Yes Yes Yes Yes Yes Yes Yes Yes
reference code acc. to IEC 81346-2 Substance Prohibitance (Date) product function • ramp-up (soft starting) • ramp-down (soft stop) • breakaway pulse • adjustable current limitation • creep speed in both directions of rotation • pump ramp down • DC braking • motor heating • slave pointer function • trace function • intrinsic device protection • motor overload protection • motor overload protection • inside-delta circuit • auto-RESET • manual RESET	Q 15.02.2018 00:00:00 Yes Yes Yes Yes Yes Yes Yes Yes
reference code acc. to IEC 81346-2 Substance Prohibitance (Date) product function • ramp-up (soft starting) • ramp-down (soft stop) • breakaway pulse • adjustable current limitation • creep speed in both directions of rotation • pump ramp down • DC braking • motor heating • slave pointer function • trace function • intrinsic device protection • motor overload protection • motor overload protection • motor RESET • manual RESET • remote reset	Q 15.02.2018 00:00:00 Yes Yes Yes Yes Yes Yes Yes Yes
reference code acc. to IEC 81346-2 Substance Prohibitance (Date) product function • ramp-up (soft starting) • ramp-down (soft stop) • breakaway pulse • adjustable current limitation • creep speed in both directions of rotation • pump ramp down • DC braking • motor heating • slave pointer function • trace function • intrinsic device protection • motor overload protection • motor overload protection • motor RESET • manual RESET • remote reset • communication function	Q 15.02.2018 00:00:00 Yes Yes Yes Yes Yes Yes Yes Yes
reference code acc. to IEC 81346-2 Substance Prohibitance (Date) product function • ramp-up (soft starting) • ramp-down (soft stop) • breakaway pulse • adjustable current limitation • creep speed in both directions of rotation • pump ramp down • DC braking • motor heating • slave pointer function • trace function • intrinsic device protection • motor overload protection • motor overload protection • motor eletta circuit • auto-RESET • remote reset • communication function • operating measured value display • event list	Q 15.02.2018 00:00:00 Yes Yes Yes Yes Yes Yes Yes Yes
reference code acc. to IEC 81346-2 Substance Prohibitance (Date) product function • ramp-up (soft starting) • ramp-down (soft stop) • breakaway pulse • adjustable current limitation • creep speed in both directions of rotation • pump ramp down • DC braking • motor heating • slave pointer function • trace function • intrinsic device protection • motor overload protection • motor overload protection • auto-RESET • manual RESET • remote reset • communication function • operating measured value display • event list • error logbook	Q 15.02.2018 00:00:00 Yes Yes Yes Yes Yes Yes Yes Yes
reference code acc. to IEC 81346-2 Substance Prohibitance (Date) product function ramp-up (soft starting) ramp-down (soft stop) breakaway pulse adjustable current limitation creep speed in both directions of rotation pump ramp down DC braking motor heating slave pointer function trace function intrinsic device protection motor overload protection evaluation of thermistor motor protection inside-delta circuit auto-RESET remote reset communication function operating measured value display event list error logbook via software parameterizable	Q 15.02.2018 00:00:00 Yes Yes Yes Yes Yes Yes Yes Yes
reference code acc. to IEC 81346-2 Substance Prohibitance (Date) product function • ramp-up (soft starting) • ramp-down (soft stop) • breakaway pulse • adjustable current limitation • creep speed in both directions of rotation • pump ramp down • DC braking • motor heating • slave pointer function • trace function • intrinsic device protection • motor overload protection • motor overload protection • auto-RESET • manual RESET • remote reset • communication function • operating measured value display • event list • error logbook	Q 15.02.2018 00:00:00 Yes Yes Yes Yes Yes Yes Yes Yes

 spring-type terminal 	Yes
PROFlenergy	Yes; in connection with the PROFINET Standard and PROFINET High-
	Feature communication modules
 firmware update 	Yes
 removable terminal for control circuit 	Yes
 voltage ramp 	Yes
torque control	Yes
 combined braking 	Yes
 analog output 	Yes; 4 20 mA (default) / 0 10 V
 programmable control inputs/outputs 	Yes
 condition monitoring 	Yes
 automatic parameterisation 	Yes
 application wizards 	Yes
 alternative run-down 	Yes
 emergency operation mode 	Yes
reversing operation	Yes
 soft starting at heavy starting conditions 	Yes
Power Electronics	
operational current	
at 40 °C rated value	77 A
• at 40 °C rated value minimum	16 A
at 50 °C rated value	68 A
at 60 °C rated value	62 A
operational current at inside-delta circuit	02 A
• at 40 °C rated value	133 A
• at 50 °C rated value	118 A
at 50 °C rated value at 60 °C rated value	107 A
operating voltage	- 107 A
rated value	200 480 V
 rated value at inside-delta circuit rated value 	200 480 V
	-15 %
relative negative tolerance of the operating voltage	10 %
relative positive tolerance of the operating voltage relative negative tolerance of the operating voltage at	-15 %
inside-delta circuit	-13 //
relative positive tolerance of the operating voltage at inside-delta circuit	10 %
operating power for 3-phase motors	
 at 230 V at 40 °C rated value 	22 kW
 at 230 V at inside-delta circuit at 40 °C rated value 	37 kW
 at 400 V at 40 °C rated value 	37 kW
 at 400 V at inside-delta circuit at 40 °C rated value 	75 kW
Operating frequency 1 rated value	50 Hz
Operating frequency 2 rated value	60 Hz
relative negative tolerance of the operating frequency	-10 %
relative positive tolerance of the operating frequency	10 %
minimum load [%]	10 %; Relative to set le
power loss [W] for rated value of the current at AC	
• at 40 °C after startup	23 W
• at 50 °C after startup	20 W
• at 60 °C after startup	19 W
power loss [W] at AC at current limitation 350 %	
 at 40 °C during startup 	1 083 W
 at 50 °C during startup 	921 W
• at 60 °C during startup	814 W
type of the motor protection	Electronic, tripping in the event of thermal overload of the motor
Control circuit/ Control	
type of voltage of the control supply voltage	AC
control supply voltage at AC	
• at 50 Hz	110 250 V

• at 60 Hz	110 250 V
relative negative tolerance of the control supply voltage at AC at 50 Hz	-15 %
relative positive tolerance of the control supply voltage at AC at 50 Hz	10 %
relative negative tolerance of the control supply voltage at AC at 60 Hz	-15 %
relative positive tolerance of the control supply voltage at AC at 60 Hz	10 %
control supply voltage frequency	50 60 Hz
relative negative tolerance of the control supply voltage frequency	-10 %
relative positive tolerance of the control supply voltage frequency	10 %
control supply current in standby mode rated value	100 mA
holding current in bypass operation rated value	180 mA
locked-rotor current at close of bypass contact maximum	0.8 A
inrush current peak at application of control supply voltage maximum	43 A
duration of inrush current peak at application of control supply voltage	1.6 ms
design of the overvoltage protection	Varistor
design of short-circuit protection for control circuit	4 A gG fuse (Icu=1 kA), 6 A quick-acting fuse (Icu=1 kA), C1 miniature circuit breaker (Icu= 600 A), C6 miniature circuit breaker (Icu= 300 A); Is not part of scope of supply
Inputs/ Outputs	
number of digital inputs	4
parameterizable	4
number of inputs for thermistor connection	1; Type A PTC or Klixon / Thermoclick
 number of digital outputs 	4
 number of digital outputs parameterizable 	3
 number of digital outputs not parameterizable 	1
digital output version	3 normally-open contacts (NO) / 1 changeover contact (CO)
number of analog outputs	1
switching capacity current of the relay outputs	
 at AC-15 at 250 V rated value 	3 A
 at DC-13 at 24 V rated value 	1 A
Installation/ mounting/ dimensions	
mounting position	Vertical (can be rotated +/- 90° and tilted forward or backward +/- 22.5°)
fastening method	screw fixing
height	306 mm
width	185 mm
depth	203 mm
required spacing with side-by-side mounting	
• forwards	10 mm
backwards	0 mm
• upwards	100 mm
downwards	75 mm
at the side	5 mm
weight without packaging	7.15 kg
Connections/ Terminals	
type of electrical connection	
 for main current circuit 	box terminal
for control circuit	spring-loaded terminals
width of connection bar maximum	25 mm
wire length for thermistor connection	
 with conductor cross-section = 0.5 mm² maximum 	50 m
 with conductor cross-section = 1.5 mm² maximum 	150 m
 with conductor cross-section = 2.5 mm² maximum 	250 m

type of connectable conductor cross-sections	
 for main contacts for box terminal using the front clamping point solid 	1x (2.5 16 mm²)
 for main contacts for box terminal using the front clamping point finely stranded with core end processing 	1x (2.5 50 mm²)
 for main contacts for box terminal using the front clamping point stranded 	1x (10 70 mm²)
 at AWG cables for main contacts for box terminal using the front clamping point 	1x (10 2/0)
 for main contacts for box terminal using the back clamping point solid 	1x (2.5 16 mm²)
 at AWG cables for main contacts for box terminal using the back clamping point 	1x (10 2/0)
 for main contacts for box terminal using both clamping points solid 	2x (2.5 16 mm²)
 for main contacts for box terminal using both clamping points finely stranded with core end processing 	2x (2.5 35 mm²)
 for main contacts for box terminal using both clamping points stranded 	2x (6 16 mm²), 2x (10 50 mm²)
 for main contacts for box terminal using the back clamping point finely stranded with core end processing 	1x (2.5 50 mm²)
 for main contacts for box terminal using the back clamping point stranded 	1x (10 70 mm²)
type of connectable conductor cross-sections	
 for control circuit solid 	2x (0.25 1.5 mm²)
 for control circuit finely stranded with core end processing 	2x (0.25 1.5 mm ²)
 at AWG cables for control circuit solid 	2x (24 16)
 at AWG cables for control circuit finely stranded with core end processing 	2x (24 16)
wire length	
 between soft starter and motor maximum 	800 m
 at the digital inputs at DC maximum 	1 000 m
tightening torque	
 for main contacts with screw-type terminals 	4.5 6 N·m
 for auxiliary and control contacts with screw-type terminals 	0.8 1.2 N·m
tightening torque [lbf·in]	
 for main contacts with screw-type terminals for auxiliary and control contacts with screw-type terminals 	40 53 lbf·in 7 10.3 lbf·in
Ambient conditions	
installation altitude at height above sea level maximum	5 000 m; Derating as of 1000 m, see catalog
ambient temperature	o ooo m, Doraling as or rood m, see calalog
during operation	-25 +60 °C; Please observe derating at temperatures of 40 °C or above
 during storage and transport 	-40 +80 °C
environmental category	
• during operation acc. to IEC 60721	3K6 (no ice formation, only occasional condensation), 3C3 (no salt mist), 3S2 (sand must not get into the devices), 3M6
• during storage acc. to IEC 60721	1K6 (only occasional condensation), 1C2 (no salt mist), 1S2 (sand must not get inside the devices), 1M4
 during transport acc. to IEC 60721 	2K2, 2C1, 2S1, 2M2 (max. fall height 0.3 m)
EMC emitted interference	acc. to IEC 60947-4-2: Class A, Class B on request
Communication/ Protocol	
communication module is supported	
PROFINET standard	Yes
PROFINET high-feature	Yes
EtherNet/IP	Yes
Modbus RTU	Yes

Modbus TCP PROFIBUS UL/CSA ratings	
UL/CSA ratings	Yes
	Yes
manufacturer's article number	
of circuit breaker	
usable for Standard Faults at 460/480 V according to UL	Siemens type: 3VA51, max. 125 A; lq = 10 kA
— usable for High Faults at 460/480 V according to UL	Siemens type: 3VA51, max. 125 A; lq max = 65 kA
— usable for Standard Faults at 460/480 V at inside-delta circuit according to UL	Siemens type: 3VA51, max. 125 A; lq = 10 kA
 — usable for High Faults at 460/480 V at inside- delta circuit according to UL 	Siemens type: 3VA51, max. 125 A; lq max = 65 kA
 — usable for Standard Faults at 575/600 V according to UL 	Siemens type: 3VA51, max. 125 A; lq = 10 kA
 — usable for High Faults at 575/600 V at inside- delta circuit according to UL 	Siemens type: 3VA51, max. 125 A; lq max = 65 kA
 usable for Standard Faults at 575/600 V at inside-delta circuit according to UL of the fuse 	Siemens type: 3VA51, max. 125 A; lq = 10 kA
 Of the fuse — usable for Standard Faults up to 575/600 V according to UL 	Type: Class RK5 / K5, max. 250 A; lq = 10 kA
 — usable for High Faults up to 575/600 V according to UL 	Type: Class J / L, max. 250 A; Iq = 100 kA
 — usable for Standard Faults at inside-delta circuit up to 575/600 V according to UL 	Type: Class RK5 / K5, max. 250 A; lq = 10 kA
— usable for High Faults at inside-delta circuit up to 575/600 V according to UL	Type: Class J / L, max. 250 A; lq = 100 kA
operating power [hp] for 3-phase motors	
 at 200/208 V at 50 °C rated value 	20 hp
 at 220/230 V at 50 °C rated value 	25 hp
 at 460/480 V at 50 °C rated value 	50 hp
 at 200/208 V at inside-delta circuit at 50 °C rated value 	30 hp
• at 220/230 V at inside-delta circuit at 50 °C rated value	40 hp
at 460/480 V at inside-delta circuit at 50 °C rated value	75 hp
contact rating of auxiliary contacts according to UL	R300-B300
Safety related data	
protection class IP on the front acc. to IEC 60529	IP00; IP20 with cover
touch protection on the front acc. to IEC 60529	finger-safe, for vertical contact from the front with cover
electromagnetic compatibility	acc. to IEC 60947-4-2
ATEX	
certificate of suitability	
• ATEX	Yes
• IECEx	Yes
 according to ATEX directive 2014/34/EU 	BVS 18 ATEX F 003 X
type of protection according to ATEX directive	II (2)G [Ex eb Gb] [Ex db Gb] [Ex pxb Gb], II (2)D [Ex tb Db] [Ex pxb Db], I (M2) [Ex db Mb]
2014/34/EU	0
2014/34/EU hardware fault tolerance acc. to IEC 61508 relating to ATEX	0
2014/34/EU hardware fault tolerance acc. to IEC 61508 relating to ATEX PFDavg with low demand rate acc. to IEC 61508 relating to ATEX	0.008
2014/34/EU hardware fault tolerance acc. to IEC 61508 relating to ATEX PFDavg with low demand rate acc. to IEC 61508 relating to ATEX PFHD with high demand rate acc. to EN 62061 relating to ATEX	0.008 0.0000005 1/h
2014/34/EU hardware fault tolerance acc. to IEC 61508 relating to ATEX PFDavg with low demand rate acc. to IEC 61508 relating to ATEX PFHD with high demand rate acc. to EN 62061 relating to ATEX Safety Integrity Level (SIL) acc. to IEC 61508 relating to ATEX	0.008 0.0000005 1/h SIL1
2014/34/EU hardware fault tolerance acc. to IEC 61508 relating to ATEX PFDavg with low demand rate acc. to IEC 61508 relating to ATEX PFHD with high demand rate acc. to EN 62061 relating to ATEX Safety Integrity Level (SIL) acc. to IEC 61508 relating to ATEX T1 value for proof test interval or service life acc. to IEC 61508 relating to ATEX	0.008 0.0000005 1/h
2014/34/EU hardware fault tolerance acc. to IEC 61508 relating to ATEX PFDavg with low demand rate acc. to IEC 61508 relating to ATEX PFHD with high demand rate acc. to EN 62061 relating to ATEX Safety Integrity Level (SIL) acc. to IEC 61508 relating to ATEX T1 value for proof test interval or service life acc. to	0.008 0.0000005 1/h SIL1



Cax online generator

http://support.automation.siemens.com/WW/CAXorder/default.aspx?lang=en&mlfb=3RW5526-3HA14

Service&Support (Manuals, Certificates, Characteristics, FAQs,...)

https://support.industry.siemens.com/cs/ww/en/ps/3RW5526-3HA14

Image database (product images, 2D dimension drawings, 3D models, device circuit diagrams, EPLAN macros, ...) http://www.automation.siemens.com/bilddb/cax_de.aspx?mlfb=3RW5526-3HA14&lang=en

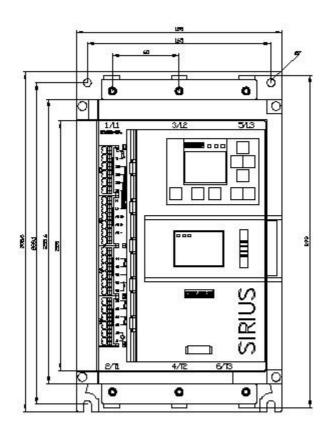
Characteristic: Tripping characteristics, I2t, Let-through current

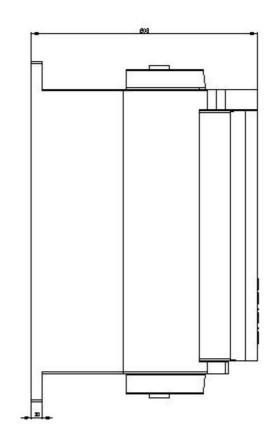
https://support.industry.siemens.com/cs/ww/en/ps/3RW5526-3HA14/char

Characteristic: Installation altitude

http://www.automation.siemens.com/bilddb/index.aspx?view=Search&mlfb=3RW5526-3HA14&objecttype=14&gridview=view1 Simulation Tool for Soft Starters (STS)

https://support.industry.siemens.com/cs/ww/en/view/101494917







last modified:

3/9/2021 🖸