## **SIEMENS**

Data sheet 3RW5517-1HA15



SIRIUS soft starter 200-600 V 38 A, 110-250 V AC Screw terminals

product brand name	SIRIUS
product category	Hybrid switching devices
product designation	Soft starter
product type designation	3RW55
manufacturer's article number	
<ul> <li>of high feature HMI module usable</li> </ul>	3RW5980-0HF00
<ul> <li>of communication module PROFINET standard usable</li> </ul>	3RW5980-0CS00
<ul> <li>of communication module PROFINET high-feature usable</li> </ul>	3RW5950-0CH00
<ul> <li>of communication module PROFIBUS usable</li> </ul>	3RW5980-0CP00
<ul> <li>of communication module Modbus TCP usable</li> </ul>	3RW5980-0CT00
<ul> <li>of communication module Modbus RTU usable</li> </ul>	3RW5980-0CR00
<ul> <li>of communication module Ethernet/IP</li> </ul>	3RW5980-0CE00
<ul> <li>of circuit breaker usable at 400 V</li> </ul>	3RV2032-4WA10; Type of coordination 1, Iq = 65 kA, CLASS 10
<ul> <li>of circuit breaker usable at 500 V</li> </ul>	3RV2032-4WA10; Type of coordination 1, Iq = 10 kA, CLASS 10
<ul> <li>of circuit breaker usable at 400 V at inside-delta circuit</li> </ul>	3RV2032-4RA10: Type of coordination 1, Iq = 65 kA, CLASS 10
<ul> <li>of circuit breaker usable at 500 V at inside-delta circuit</li> </ul>	3RV2032-4RA10; Type of coordination 1, Iq = 10 kA, CLASS 10
<ul> <li>of the gG fuse usable up to 690 V</li> </ul>	3NA3824-6; Type of coordination 1, Iq = 65 kA
<ul> <li>of the gG fuse usable at inside-delta circuit up to 500 V</li> </ul>	3NA3824-6; Type of coordination 1, Iq = 65 kA
<ul> <li>of full range R fuse link for semiconductor protection usable up to 690 V</li> </ul>	3NE1820-0; Type of coordination 2, Iq = 65 kA
<ul> <li>of back-up R fuse link for semiconductor protection usable up to 690 V</li> </ul>	3NE8024-1: Type of coordination 2, Iq = 65 kA

General technical data	
starting voltage [%]	20 100 %
stopping voltage [%]	50 50 %
start-up ramp time of soft starter	0 360 s
ramp-down time of soft starter	0 360 s
start torque [%]	10 100 %
stopping torque [%]	10 100 %
torque limitation [%]	20 200 %
current limiting value [%] adjustable	125 800 %
breakaway voltage [%] adjustable	40 100 %
breakaway time adjustable	0 2 s
number of parameter sets	3

accuracy class acc. to IEC 61557-12	5 %
certificate of suitability	
CE marking	Yes
UL approval	Yes
CSA approval	Yes
product component	
HMI-High Feature	Yes
is supported HMI-High Feature	Yes
product feature integrated bypass contact system	Yes
number of controlled phases	3
trip class	CLASS 10A / 10E (default) / 20E / 30E; acc. to IEC 60947-4-2
current unbalance limiting value [%]	10 60 %
ground-fault monitoring limiting value [%]	10 95 %
recovery time after overload trip adjustable	60 1 800 s
buffering time in the event of power failure	
for main current circuit	100 ms
for control circuit	100 ms
idle time adjustable	0 255 s
insulation voltage rated value	600 V
degree of pollution	3, acc. to IEC 60947-4-2
impulse voltage rated value	6 kV
blocking voltage of the thyristor maximum	1 600 V
service factor	1.15
surge voltage resistance rated value	6 kV
maximum permissible voltage for safe isolation	
between main and auxiliary circuit	600 V; does not apply for thermistor connection
utilization category acc. to IEC 60947-4-2	AC 53a
shock resistance	15 g / 11 ms, from 6 g / 11 ms with potential contact lifting
vibration resistance	15 mm up to 6 Hz; 2 g up to 500 Hz
reference code acc. to IEC 81346-2	Q
reference code acc. to IEC 81346-2 Substance Prohibitance (Date)	
reference code acc. to IEC 81346-2 Substance Prohibitance (Date) product function	Q 15.02.2018 00:00:00
reference code acc. to IEC 81346-2 Substance Prohibitance (Date) product function • ramp-up (soft starting)	Q 15.02.2018 00:00:00 Yes
reference code acc. to IEC 81346-2 Substance Prohibitance (Date) product function • ramp-up (soft starting) • ramp-down (soft stop)	Q 15.02.2018 00:00:00 Yes Yes
reference code acc. to IEC 81346-2  Substance Prohibitance (Date)  product function  • ramp-up (soft starting)  • ramp-down (soft stop)  • breakaway pulse	Q 15.02.2018 00:00:00 Yes Yes Yes
reference code acc. to IEC 81346-2 Substance Prohibitance (Date) product function • ramp-up (soft starting) • ramp-down (soft stop) • breakaway pulse • adjustable current limitation	Q 15.02.2018 00:00:00 Yes Yes Yes Yes
reference code acc. to IEC 81346-2  Substance Prohibitance (Date)  product function  • ramp-up (soft starting)  • ramp-down (soft stop)  • breakaway pulse	Q 15.02.2018 00:00:00 Yes Yes Yes Yes Yes Yes
reference code acc. to IEC 81346-2  Substance Prohibitance (Date)  product function  • ramp-up (soft starting)  • ramp-down (soft stop)  • breakaway pulse  • adjustable current limitation  • creep speed in both directions of rotation  • pump ramp down	Q 15.02.2018 00:00:00 Yes Yes Yes Yes Yes Yes
reference code acc. to IEC 81346-2  Substance Prohibitance (Date)  product function  • ramp-up (soft starting)  • ramp-down (soft stop)  • breakaway pulse  • adjustable current limitation  • creep speed in both directions of rotation	Q 15.02.2018 00:00:00  Yes Yes Yes Yes Yes Yes Yes Yes Yes
reference code acc. to IEC 81346-2  Substance Prohibitance (Date)  product function  • ramp-up (soft starting)  • ramp-down (soft stop)  • breakaway pulse  • adjustable current limitation  • creep speed in both directions of rotation  • pump ramp down  • DC braking  • motor heating	Q 15.02.2018 00:00:00  Yes Yes Yes Yes Yes Yes Yes Yes Yes Ye
reference code acc. to IEC 81346-2  Substance Prohibitance (Date)  product function  • ramp-up (soft starting)  • ramp-down (soft stop)  • breakaway pulse  • adjustable current limitation  • creep speed in both directions of rotation  • pump ramp down  • DC braking  • motor heating  • slave pointer function	Q 15.02.2018 00:00:00  Yes Yes Yes Yes Yes Yes Yes Yes Yes Ye
reference code acc. to IEC 81346-2  Substance Prohibitance (Date)  product function  • ramp-up (soft starting)  • ramp-down (soft stop)  • breakaway pulse  • adjustable current limitation  • creep speed in both directions of rotation  • pump ramp down  • DC braking  • motor heating	Q 15.02.2018 00:00:00  Yes Yes Yes Yes Yes Yes Yes Yes Yes Ye
reference code acc. to IEC 81346-2  Substance Prohibitance (Date)  product function  • ramp-up (soft starting)  • ramp-down (soft stop)  • breakaway pulse  • adjustable current limitation  • creep speed in both directions of rotation  • pump ramp down  • DC braking  • motor heating  • slave pointer function	Q 15.02.2018 00:00:00  Yes Yes Yes Yes Yes Yes Yes Yes Yes Ye
reference code acc. to IEC 81346-2  Substance Prohibitance (Date)  product function  • ramp-up (soft starting)  • ramp-down (soft stop)  • breakaway pulse  • adjustable current limitation  • creep speed in both directions of rotation  • pump ramp down  • DC braking  • motor heating  • slave pointer function  • trace function	Q 15.02.2018 00:00:00  Yes Yes Yes Yes Yes Yes Yes Yes Yes Ye
reference code acc. to IEC 81346-2  Substance Prohibitance (Date)  product function  • ramp-up (soft starting)  • ramp-down (soft stop)  • breakaway pulse  • adjustable current limitation  • creep speed in both directions of rotation  • pump ramp down  • DC braking  • motor heating  • slave pointer function  • trace function  • intrinsic device protection	Q 15.02.2018 00:00:00  Yes Yes Yes Yes Yes Yes Yes Yes Yes Ye
reference code acc. to IEC 81346-2  Substance Prohibitance (Date)  product function  • ramp-up (soft starting)  • ramp-down (soft stop)  • breakaway pulse  • adjustable current limitation  • creep speed in both directions of rotation  • pump ramp down  • DC braking  • motor heating  • slave pointer function  • trace function  • intrinsic device protection  • motor overload protection	Q 15.02.2018 00:00:00  Yes Yes Yes Yes Yes Yes Yes Yes Yes Ye
reference code acc. to IEC 81346-2  Substance Prohibitance (Date)  product function  • ramp-up (soft starting)  • ramp-down (soft stop)  • breakaway pulse  • adjustable current limitation  • creep speed in both directions of rotation  • pump ramp down  • DC braking  • motor heating  • slave pointer function  • trace function  • intrinsic device protection  • motor overload protection	Q 15.02.2018 00:00:00  Yes Yes Yes Yes Yes Yes Yes Yes Yes Ye
reference code acc. to IEC 81346-2  Substance Prohibitance (Date)  product function  • ramp-up (soft starting)  • ramp-down (soft stop)  • breakaway pulse  • adjustable current limitation  • creep speed in both directions of rotation  • pump ramp down  • DC braking  • motor heating  • slave pointer function  • trace function  • intrinsic device protection  • motor overload protection  • evaluation of thermistor motor protection  • inside-delta circuit	Q 15.02.2018 00:00:00  Yes Yes Yes Yes Yes Yes Yes Yes Yes Ye
reference code acc. to IEC 81346-2  Substance Prohibitance (Date)  product function  • ramp-up (soft starting)  • ramp-down (soft stop)  • breakaway pulse  • adjustable current limitation  • creep speed in both directions of rotation  • pump ramp down  • DC braking  • motor heating  • slave pointer function  • trace function  • intrinsic device protection  • motor overload protection  • evaluation of thermistor motor protection  • inside-delta circuit  • auto-RESET	Q 15.02.2018 00:00:00  Yes Yes Yes Yes Yes Yes Yes Yes Yes Ye
reference code acc. to IEC 81346-2  Substance Prohibitance (Date)  product function	Q 15.02.2018 00:00:00  Yes Yes Yes Yes Yes Yes Yes Yes Yes Ye
reference code acc. to IEC 81346-2  Substance Prohibitance (Date)  product function  • ramp-up (soft starting)  • ramp-down (soft stop)  • breakaway pulse  • adjustable current limitation  • creep speed in both directions of rotation  • pump ramp down  • DC braking  • motor heating  • slave pointer function  • trace function  • intrinsic device protection  • motor overload protection  • evaluation of thermistor motor protection  • inside-delta circuit  • auto-RESET  • manual RESET  • remote reset	Q 15.02.2018 00:00:00  Yes Yes Yes Yes Yes Yes Yes Yes Yes Ye
reference code acc. to IEC 81346-2  Substance Prohibitance (Date)  product function  • ramp-up (soft starting)  • ramp-down (soft stop)  • breakaway pulse  • adjustable current limitation  • creep speed in both directions of rotation  • pump ramp down  • DC braking  • motor heating  • slave pointer function  • trace function  • intrinsic device protection  • motor overload protection  • evaluation of thermistor motor protection  • inside-delta circuit  • auto-RESET  • manual RESET  • remote reset  • communication function	Q 15.02.2018 00:00:00  Yes Yes Yes Yes Yes Yes Yes Yes Yes Ye
reference code acc. to IEC 81346-2  Substance Prohibitance (Date)  product function  • ramp-up (soft starting) • ramp-down (soft stop) • breakaway pulse • adjustable current limitation • creep speed in both directions of rotation • pump ramp down • DC braking • motor heating • slave pointer function • trace function • intrinsic device protection • motor overload protection  • motor overload protection  • evaluation of thermistor motor protection • inside-delta circuit • auto-RESET • manual RESET • remote reset • communication function • operating measured value display	Q 15.02.2018 00:00:00  Yes Yes Yes Yes Yes Yes Yes Yes Yes Ye
reference code acc. to IEC 81346-2  Substance Prohibitance (Date)  product function  • ramp-up (soft starting) • ramp-down (soft stop) • breakaway pulse • adjustable current limitation • creep speed in both directions of rotation • pump ramp down • DC braking • motor heating • slave pointer function • trace function • intrinsic device protection • intrinsic device protection • motor overload protection  • evaluation of thermistor motor protection • inside-delta circuit • auto-RESET • manual RESET • remote reset • communication function • operating measured value display • event list • error logbook	Q 15.02.2018 00:00:00  Yes Yes Yes Yes Yes Yes Yes Yes Yes Ye
reference code acc. to IEC 81346-2  Substance Prohibitance (Date)  product function  • ramp-up (soft starting) • ramp-down (soft stop) • breakaway pulse • adjustable current limitation • creep speed in both directions of rotation • pump ramp down • DC braking • motor heating • slave pointer function • trace function • intrinsic device protection • intrinsic device protection • motor overload protection  • evaluation of thermistor motor protection • inside-delta circuit • auto-RESET • manual RESET • remote reset • communication function • operating measured value display • event list • error logbook • via software parameterizable	Q 15.02.2018 00:00:00  Yes Yes Yes Yes Yes Yes Yes Yes Yes Ye
reference code acc. to IEC 81346-2  Substance Prohibitance (Date)  product function  • ramp-up (soft starting) • ramp-down (soft stop) • breakaway pulse • adjustable current limitation • creep speed in both directions of rotation • pump ramp down • DC braking • motor heating • slave pointer function • trace function • intrinsic device protection • intrinsic device protection • motor overload protection  • evaluation of thermistor motor protection • inside-delta circuit • auto-RESET • manual RESET • remote reset • communication function • operating measured value display • event list • error logbook	Q 15.02.2018 00:00:00  Yes Yes Yes Yes Yes Yes Yes Yes Yes Ye

	Al-
spring-type terminal	No
PROFlenergy	Yes; in connection with the PROFINET Standard and PROFINET High- Feature communication modules
firmware update	Yes
removable terminal for control circuit	
	Yes
voltage ramp	Yes
• torque control	Yes
combined braking	Yes
analog output	Yes; 4 20 mA (default) / 0 10 V
<ul> <li>programmable control inputs/outputs</li> </ul>	Yes
<ul> <li>condition monitoring</li> </ul>	Yes
<ul> <li>automatic parameterisation</li> </ul>	Yes
<ul> <li>application wizards</li> </ul>	Yes
alternative run-down	Yes
<ul> <li>emergency operation mode</li> </ul>	Yes
<ul> <li>reversing operation</li> </ul>	Yes
<ul> <li>soft starting at heavy starting conditions</li> </ul>	Yes
Power Electronics	
operational current	
• at 40 °C rated value	38 A
• at 40 °C rated value minimum	7.5 A
• at 50 °C rated value	33.5 A
• at 60 °C rated value	30.5 A
operational current at inside-delta circuit	
• at 40 °C rated value	65.8 A
at 50 °C rated value	58 A
at 60 °C rated value	52.8 A
operating voltage	02.071
• rated value	200 600 V
at inside-delta circuit rated value	200 600 V
relative negative tolerance of the operating voltage	-15 %
relative positive tolerance of the operating voltage	10 %
relative positive tolerance of the operating voltage at	-15 %
inside-delta circuit	-13 /0
relative positive tolerance of the operating voltage at	10 %
inside-delta circuit	
operating power for 3-phase motors	
<ul> <li>at 230 V at 40 °C rated value</li> </ul>	11 kW
<ul> <li>at 230 V at inside-delta circuit at 40 °C rated value</li> </ul>	18.5 kW
<ul> <li>at 400 V at 40 °C rated value</li> </ul>	18.5 kW
• at 400 V at inside-delta circuit at 40 °C rated value	30 kW
<ul> <li>at 500 V at 40 °C rated value</li> </ul>	22 kW
• at 500 V at inside-delta circuit at 40 °C rated value	37 kW
Operating frequency 1 rated value	50 Hz
Operating frequency 2 rated value	60 Hz
relative negative tolerance of the operating frequency	-10 %
relative positive tolerance of the operating frequency	10 %
minimum load [%]	10 %; Relative to set le
power loss [W] for rated value of the current at AC	
• at 40 °C after startup	11 W
<ul> <li>at 50 °C after startup</li> </ul>	10 W
at 60 °C after startup	9 W
power loss [W] at AC at current limitation 350 %	
• at 40 °C during startup	616 W
at 50 °C during startup	511 W
at 60 °C during startup	447 W
type of the motor protection	Electronic, tripping in the event of thermal overload of the motor
Control circuit/ Control	
type of voltage of the control supply voltage	AC
),	

control supply voltage at AC	
● at 50 Hz	110 250 V
● at 60 Hz	110 250 V
relative negative tolerance of the control supply voltage at AC at 50 Hz	-15 % 
relative positive tolerance of the control supply voltage at AC at 50 Hz	10 %
relative negative tolerance of the control supply voltage at AC at 60 Hz	-15 %
relative positive tolerance of the control supply voltage at AC at 60 Hz	10 %
control supply voltage frequency	50 60 Hz
relative negative tolerance of the control supply voltage frequency	-10 %
relative positive tolerance of the control supply voltage frequency	10 %
control supply current in standby mode rated value	100 mA
holding current in bypass operation rated value	165 mA
locked-rotor current at close of bypass contact maximum	0.2 A
inrush current peak at application of control supply voltage maximum	43 A
duration of inrush current peak at application of control supply voltage	1.6 ms
design of the overvoltage protection	Varistor
design of short-circuit protection for control circuit	4 A gG fuse (Icu=1 kA), 6 A quick-acting fuse (Icu=1 kA), C1 miniature circuit breaker (Icu= 600 A), C6 miniature circuit breaker (Icu= 300 A); Is not part of scope of supply
Inputs/ Outputs	
number of digital inputs	4
parameterizable	4
number of inputs for thermistor connection	1; Type A PTC or Klixon / Thermoclick
<ul> <li>number of digital outputs</li> </ul>	4
<ul> <li>number of digital outputs parameterizable</li> </ul>	3
<ul> <li>number of digital outputs not parameterizable</li> </ul>	1
digital output version	3 normally-open contacts (NO) / 1 changeover contact (CO)
number of analog outputs	1
switching capacity current of the relay outputs	
<ul><li>at AC-15 at 250 V rated value</li></ul>	3 A
at DC-13 at 24 V rated value	1 A
Installation/ mounting/ dimensions	
mounting position	Vertical (can be rotated +/- 90° and tilted forward or backward +/- 22.5°)
fastening method	screw fixing
height	275 mm
width	170 mm
depth	152 mm
required spacing with side-by-side mounting	
• forwards	10 mm
backwards	0 mm
upwards     downwards	100 mm
• downwards	75 mm
• at the side	5 mm
	2.6 kg
weight without packaging	2.6 kg
Connections/ Terminals	2.6 kg
Connections/ Terminals type of electrical connection	
Connections/ Terminals  type of electrical connection  • for main current circuit	screw-type terminals
type of electrical connection  of or main current circuit for control circuit	
type of electrical connection	screw-type terminals screw-type terminals
type of electrical connection  of or main current circuit for control circuit	screw-type terminals

• with conductor cross-section = 2.5 mm² maximum	250 m
type of connectable conductor cross-sections	200 111
• for main contacts	
— solid	2x (1.0 2.5 mm²), 2x (2.5 10 mm²)
finely stranded with core end processing	2x (1.0 2.5 mm²), 2x (2.5 6.0 mm²)
at AWG cables for main current circuit solid	2x (16 12), 2x (14 8)
type of connectable conductor cross-sections	
for control circuit solid	1x (0.5 4.0 mm²), 2x (0.5 2.5 mm²)
for control circuit finely stranded with core end	1x (0.5 2.5 mm²), 2x (0.5 1.5 mm²)
processing	( • • • • • • • • • • • • • • • • •
at AWG cables for control circuit solid	1x (20 12), 2x (20 14)
wire length	
<ul> <li>between soft starter and motor maximum</li> </ul>	800 m
<ul> <li>at the digital inputs at DC maximum</li> </ul>	1 000 m
Ambient conditions	
installation altitude at height above sea level maximum	5 000 m; Derating as of 1000 m, see catalog
ambient temperature	
<ul> <li>during operation</li> </ul>	-25 +60 °C; Please observe derating at temperatures of 40 °C or
	above
during storage and transport	-25 +80 °C
environmental category	
<ul> <li>during operation acc. to IEC 60721</li> </ul>	3K6 (no ice formation, only occasional condensation), 3C3 (no salt
- during starage and to IEC 00704	mist), 3S2 (sand must not get into the devices), 3M6
<ul> <li>during storage acc. to IEC 60721</li> </ul>	1K6 (only occasional condensation), 1C2 (no salt mist), 1S2 (sand must not get inside the devices), 1M4
<ul> <li>during transport acc. to IEC 60721</li> </ul>	2K2, 2C1, 2S1, 2M2 (max. fall height 0.3 m)
EMC emitted interference	acc. to IEC 60947-4-2: Class A, Class B on request
Communication/ Protocol	
communication module is supported	
PROFINET standard	Yes
PROFINET high-feature	No
• EtherNet/IP	No
Modbus RTU	No
Modbus TCP	Yes
PROFIBUS	Yes
UL/CSA ratings	
manufacturer's article number	
of circuit breaker	
usable for Standard Faults at 460/480 V     according to UL	Siemens type: 3RV2742, max. 70 A or 3VA51, max. 125 A; lq = 5 kA
<ul> <li>usable for High Faults at 460/480 V according to UL</li> </ul>	Siemens type: 3RV2742, max.40 A or 3VA51, max. 60 A; Iq max = 65 kA
<ul> <li>usable for Standard Faults at 460/480 V at inside-delta circuit according to UL</li> </ul>	Siemens type: 3RV2742, max. 70 A or 3VA51, max. 125 A; lq = 5 kA
<ul> <li>usable for High Faults at 460/480 V at inside- delta circuit according to UL</li> </ul>	Siemens type: 3VA51, max. 60 A; lq max = 65 kA
<ul> <li>usable for Standard Faults at 575/600 V according to UL</li> </ul>	Siemens type: 3RV2742, max. 70 A or 3VA51, max. 125 A; lq = 5 kA
<ul> <li>usable for High Faults at 575/600 V at inside- delta circuit according to UL</li> </ul>	Siemens type: 3VA51, max. 60 A; lq max = 65 kA
<ul> <li>usable for Standard Faults at 575/600 V at inside-delta circuit according to UL</li> </ul>	Siemens type: 3RV2742, max. 70 A or 3VA51, max. 125 A; lq = 5 kA
• of the fuse	
<ul> <li>usable for Standard Faults up to 575/600 V according to UL</li> </ul>	Type: Class RK5 / K5, max. 150 A; Iq = 5 kA
<ul> <li>usable for High Faults up to 575/600 V according to UL</li> </ul>	Type: Class J / L, max. 150 A; Iq = 100 kA
<ul> <li>usable for Standard Faults at inside-delta circuit up to 575/600 V according to UL</li> </ul>	Type: Class RK5 / K5, max. 150 A; Iq = 5 kA
<ul> <li>usable for High Faults at inside-delta circuit up to 575/600 V according to UL</li> </ul>	Type: Class J / L, max. 150 A; Iq = 100 kA
operating power [hp] for 3-phase motors	

<ul> <li>at 200/208 V at 50 °C rated value</li> </ul>	10 hp
<ul> <li>at 220/230 V at 50 °C rated value</li> </ul>	10 hp
<ul> <li>at 460/480 V at 50 °C rated value</li> </ul>	20 hp
<ul> <li>at 575/600 V at 50 °C rated value</li> </ul>	30 hp
<ul> <li>at 200/208 V at inside-delta circuit at 50 °C rated value</li> </ul>	15 hp
<ul> <li>at 220/230 V at inside-delta circuit at 50 °C rated value</li> </ul>	20 hp
<ul> <li>at 460/480 V at inside-delta circuit at 50 °C rated value</li> </ul>	40 hp
<ul> <li>at 575/600 V at inside-delta circuit at 50 °C rated value</li> </ul>	50 hp
contact rating of auxiliary contacts according to UL	R300-B300
Safety related data	
protection class IP on the front acc. to IEC 60529	IP20
touch protection on the front acc. to IEC 60529	finger-safe, for vertical contact from the front
electromagnetic compatibility	acc. to IEC 60947-4-2
ATEX	
certificate of suitability	
• ATEX	Yes
• IECEx	Yes
according to ATEX directive 2014/34/EU	BVS 18 ATEX F 003 X
type of protection according to ATEX directive 2014/34/EU	II (2)G [Ex eb Gb] [Ex db Gb] [Ex pxb Gb], II (2)D [Ex tb Db] [Ex pxb Db], I (M2) [Ex db Mb]
hardware fault tolerance acc. to IEC 61508 relating to ATEX	0
Safety Integrity Level (SIL) acc. to IEC 61508 relating to ATEX	SIL1

Certificates/ approvals

**General Product Approval** 

**EMC** 

For use in hazardous locations













For use in hazardous locations **Declaration of Conformity** 

**Test Certificates** 

Marine / Shipping





Type Test Certificates/Test Report







Marine / Shipping

other





Confirmation

## Further information

Information- and Downloadcenter (Catalogs, Brochures,...)

https://www.siemens.com/ic10

Industry Mall (Online ordering system)

https://mall.industry.siemens.com/mall/en/en/Catalog/product?mlfb=3RW5517-1HA15

Cax online generator

http://support.automation.siemens.com/WW/CAXorder/default.aspx?lang=en&mlfb=3RW5517-1HA15

Service&Support (Manuals, Certificates, Characteristics, FAQs,...) <a href="https://support.industry.siemens.com/cs/ww/en/ps/3RW5517-1HA15">https://support.industry.siemens.com/cs/ww/en/ps/3RW5517-1HA15</a>

Image database (product images, 2D dimension drawings, 3D models, device circuit diagrams, EPLAN macros, ...) <a href="http://www.automation.siemens.com/bilddb/cax\_de.aspx?mlfb=3RW5517-1HA15&lang=en">http://www.automation.siemens.com/bilddb/cax\_de.aspx?mlfb=3RW5517-1HA15&lang=en</a>

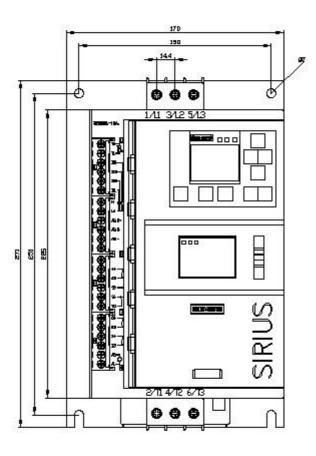
Characteristic: Tripping characteristics, I²t, Let-through current https://support.industry.siemens.com/cs/ww/en/ps/3RW5517-1HA15/char


Characteristic: Installation altitude

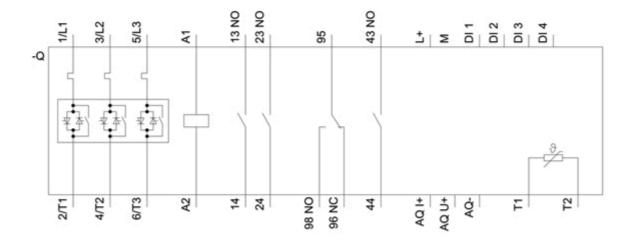
http://www.automation.siemens.com/bilddb/index.aspx?view=Search&mlfb=3RW5517-1HA15&objecttype=14&gridview=view1

Simulation Tool for Soft Starters (STS)

https://support.industry.siemens.com/cs/ww/en/view/101494917







last modified: 3/9/2021 🖸