SIEMENS

Data sheet 3RW5515-1HA15



SIRIUS soft starter 200-600 V 25 A, 110-250 V AC Screw terminals

product brand name	SIRIUS
product category	Hybrid switching devices
product designation	Soft starter
product type designation	3RW55
manufacturer's article number	
 of high feature HMI module usable 	3RW5980-0HF00
 of communication module PROFINET standard usable 	3RW5980-0CS00
 of communication module PROFINET high-feature usable 	3RW5950-0CH00
 of communication module PROFIBUS usable 	3RW5980-0CP00
 of communication module Modbus TCP usable 	3RW5980-0CT00
 of communication module Modbus RTU usable 	3RW5980-0CR00
 of communication module Ethernet/IP 	3RW5980-0CE00
 of circuit breaker usable at 400 V 	3RV2032-4EA10; Type of coordination 1, Iq = 65 kA, CLASS 10
 of circuit breaker usable at 500 V 	3RV2032-4EA10; Type of coordination 1, Iq = 15 kA, CLASS 10
 of circuit breaker usable at 400 V at inside-delta circuit 	3RV2032-4VA10; Type of coordination 1, Iq = 65 kA, CLASS 10
 of circuit breaker usable at 500 V at inside-delta circuit 	3RV2032-4VA10; Type of coordination 1, Iq = 15 kA, CLASS 10
 of the gG fuse usable up to 690 V 	3NA3822-6; Type of coordination 1, Iq = 65 kA
 of the gG fuse usable at inside-delta circuit up to 500 V 	3NA3822-6; Type of coordination 1, Iq = 65 kA
 of full range R fuse link for semiconductor protection usable up to 690 V 	3NE1817-0; Type of coordination 2, Iq = 65 kA
 of back-up R fuse link for semiconductor protection usable up to 690 V 	3NE8021-1: Type of coordination 2, Iq = 65 kA

General technical data	
starting voltage [%]	20 100 %
stopping voltage [%]	50 50 %
start-up ramp time of soft starter	0 360 s
ramp-down time of soft starter	0 360 s
start torque [%]	10 100 %
stopping torque [%]	10 100 %
torque limitation [%]	20 200 %
current limiting value [%] adjustable	125 800 %
breakaway voltage [%] adjustable	40 100 %
breakaway time adjustable	0 2 s
number of parameter sets	3

accuracy class acc. to IEC 61557-12	5 %
certificate of suitability	
CE marking	Yes
UL approval	Yes
CSA approval	Yes
product component	
HMI-High Feature	Yes
is supported HMI-High Feature	Yes
product feature integrated bypass contact system	Yes
number of controlled phases	3
trip class	CLASS 10A / 10E (default) / 20E / 30E; acc. to IEC 60947-4-2
current unbalance limiting value [%]	10 60 %
ground-fault monitoring limiting value [%]	10 95 %
recovery time after overload trip adjustable	60 1 800 s
buffering time in the event of power failure	
for main current circuit	100 ms
for control circuit	100 ms
idle time adjustable	0 255 s
insulation voltage rated value	600 V
degree of pollution	3, acc. to IEC 60947-4-2
impulse voltage rated value	6 kV
blocking voltage of the thyristor maximum	1 600 V
service factor	1.15
surge voltage resistance rated value	6 kV
maximum permissible voltage for safe isolation	
between main and auxiliary circuit	600 V; does not apply for thermistor connection
utilization category acc. to IEC 60947-4-2	AC 53a
shock resistance	15 g / 11 ms, from 6 g / 11 ms with potential contact lifting
vibration resistance	15 mm up to 6 Hz; 2 g up to 500 Hz
reference code acc. to IEC 81346-2	Q
reference code acc. to IEC 81346-2 Substance Prohibitance (Date)	
reference code acc. to IEC 81346-2 Substance Prohibitance (Date) product function	Q 15.02.2018 00:00:00
reference code acc. to IEC 81346-2 Substance Prohibitance (Date) product function • ramp-up (soft starting)	Q 15.02.2018 00:00:00 Yes
reference code acc. to IEC 81346-2 Substance Prohibitance (Date) product function • ramp-up (soft starting) • ramp-down (soft stop)	Q 15.02.2018 00:00:00 Yes Yes
reference code acc. to IEC 81346-2 Substance Prohibitance (Date) product function • ramp-up (soft starting) • ramp-down (soft stop) • breakaway pulse	Q 15.02.2018 00:00:00 Yes Yes Yes
reference code acc. to IEC 81346-2 Substance Prohibitance (Date) product function • ramp-up (soft starting) • ramp-down (soft stop) • breakaway pulse • adjustable current limitation	Q 15.02.2018 00:00:00 Yes Yes Yes Yes
reference code acc. to IEC 81346-2 Substance Prohibitance (Date) product function • ramp-up (soft starting) • ramp-down (soft stop) • breakaway pulse	Q 15.02.2018 00:00:00 Yes Yes Yes Yes Yes Yes
reference code acc. to IEC 81346-2 Substance Prohibitance (Date) product function • ramp-up (soft starting) • ramp-down (soft stop) • breakaway pulse • adjustable current limitation • creep speed in both directions of rotation • pump ramp down	Q 15.02.2018 00:00:00 Yes Yes Yes Yes Yes Yes
reference code acc. to IEC 81346-2 Substance Prohibitance (Date) product function • ramp-up (soft starting) • ramp-down (soft stop) • breakaway pulse • adjustable current limitation • creep speed in both directions of rotation	Q 15.02.2018 00:00:00 Yes Yes Yes Yes Yes Yes Yes Yes Yes
reference code acc. to IEC 81346-2 Substance Prohibitance (Date) product function • ramp-up (soft starting) • ramp-down (soft stop) • breakaway pulse • adjustable current limitation • creep speed in both directions of rotation • pump ramp down • DC braking • motor heating	Q 15.02.2018 00:00:00 Yes Yes Yes Yes Yes Yes Yes Yes Yes Ye
reference code acc. to IEC 81346-2 Substance Prohibitance (Date) product function • ramp-up (soft starting) • ramp-down (soft stop) • breakaway pulse • adjustable current limitation • creep speed in both directions of rotation • pump ramp down • DC braking • motor heating • slave pointer function	Q 15.02.2018 00:00:00 Yes Yes Yes Yes Yes Yes Yes Yes Yes Ye
reference code acc. to IEC 81346-2 Substance Prohibitance (Date) product function • ramp-up (soft starting) • ramp-down (soft stop) • breakaway pulse • adjustable current limitation • creep speed in both directions of rotation • pump ramp down • DC braking • motor heating	Q 15.02.2018 00:00:00 Yes Yes Yes Yes Yes Yes Yes Yes Yes Ye
reference code acc. to IEC 81346-2 Substance Prohibitance (Date) product function • ramp-up (soft starting) • ramp-down (soft stop) • breakaway pulse • adjustable current limitation • creep speed in both directions of rotation • pump ramp down • DC braking • motor heating • slave pointer function	Q 15.02.2018 00:00:00 Yes Yes Yes Yes Yes Yes Yes Yes Yes Ye
reference code acc. to IEC 81346-2 Substance Prohibitance (Date) product function • ramp-up (soft starting) • ramp-down (soft stop) • breakaway pulse • adjustable current limitation • creep speed in both directions of rotation • pump ramp down • DC braking • motor heating • slave pointer function • trace function	Q 15.02.2018 00:00:00 Yes Yes Yes Yes Yes Yes Yes Yes Yes Ye
reference code acc. to IEC 81346-2 Substance Prohibitance (Date) product function • ramp-up (soft starting) • ramp-down (soft stop) • breakaway pulse • adjustable current limitation • creep speed in both directions of rotation • pump ramp down • DC braking • motor heating • slave pointer function • trace function • intrinsic device protection	Q 15.02.2018 00:00:00 Yes Yes Yes Yes Yes Yes Yes Yes Yes Ye
reference code acc. to IEC 81346-2 Substance Prohibitance (Date) product function • ramp-up (soft starting) • ramp-down (soft stop) • breakaway pulse • adjustable current limitation • creep speed in both directions of rotation • pump ramp down • DC braking • motor heating • slave pointer function • trace function • intrinsic device protection • motor overload protection	Q 15.02.2018 00:00:00 Yes Yes Yes Yes Yes Yes Yes Yes Yes Ye
reference code acc. to IEC 81346-2 Substance Prohibitance (Date) product function • ramp-up (soft starting) • ramp-down (soft stop) • breakaway pulse • adjustable current limitation • creep speed in both directions of rotation • pump ramp down • DC braking • motor heating • slave pointer function • trace function • intrinsic device protection • motor overload protection	Q 15.02.2018 00:00:00 Yes Yes Yes Yes Yes Yes Yes Yes Yes Ye
reference code acc. to IEC 81346-2 Substance Prohibitance (Date) product function • ramp-up (soft starting) • ramp-down (soft stop) • breakaway pulse • adjustable current limitation • creep speed in both directions of rotation • pump ramp down • DC braking • motor heating • slave pointer function • trace function • intrinsic device protection • motor overload protection • evaluation of thermistor motor protection • inside-delta circuit	Q 15.02.2018 00:00:00 Yes Yes Yes Yes Yes Yes Yes Yes Yes Ye
reference code acc. to IEC 81346-2 Substance Prohibitance (Date) product function • ramp-up (soft starting) • ramp-down (soft stop) • breakaway pulse • adjustable current limitation • creep speed in both directions of rotation • pump ramp down • DC braking • motor heating • slave pointer function • trace function • intrinsic device protection • motor overload protection • evaluation of thermistor motor protection • inside-delta circuit • auto-RESET	Q 15.02.2018 00:00:00 Yes Yes Yes Yes Yes Yes Yes Yes Yes Ye
reference code acc. to IEC 81346-2 Substance Prohibitance (Date) product function	Q 15.02.2018 00:00:00 Yes Yes Yes Yes Yes Yes Yes Yes Yes Ye
reference code acc. to IEC 81346-2 Substance Prohibitance (Date) product function • ramp-up (soft starting) • ramp-down (soft stop) • breakaway pulse • adjustable current limitation • creep speed in both directions of rotation • pump ramp down • DC braking • motor heating • slave pointer function • trace function • intrinsic device protection • motor overload protection • evaluation of thermistor motor protection • inside-delta circuit • auto-RESET • manual RESET • remote reset	Q 15.02.2018 00:00:00 Yes Yes Yes Yes Yes Yes Yes Yes Yes Ye
reference code acc. to IEC 81346-2 Substance Prohibitance (Date) product function • ramp-up (soft starting) • ramp-down (soft stop) • breakaway pulse • adjustable current limitation • creep speed in both directions of rotation • pump ramp down • DC braking • motor heating • slave pointer function • trace function • intrinsic device protection • motor overload protection • evaluation of thermistor motor protection • inside-delta circuit • auto-RESET • manual RESET • remote reset • communication function	Q 15.02.2018 00:00:00 Yes Yes Yes Yes Yes Yes Yes Yes Yes Ye
reference code acc. to IEC 81346-2 Substance Prohibitance (Date) product function • ramp-up (soft starting) • ramp-down (soft stop) • breakaway pulse • adjustable current limitation • creep speed in both directions of rotation • pump ramp down • DC braking • motor heating • slave pointer function • trace function • intrinsic device protection • motor overload protection • motor overload protection • evaluation of thermistor motor protection • inside-delta circuit • auto-RESET • manual RESET • remote reset • communication function • operating measured value display	Q 15.02.2018 00:00:00 Yes Yes Yes Yes Yes Yes Yes Yes Yes Ye
reference code acc. to IEC 81346-2 Substance Prohibitance (Date) product function • ramp-up (soft starting) • ramp-down (soft stop) • breakaway pulse • adjustable current limitation • creep speed in both directions of rotation • pump ramp down • DC braking • motor heating • slave pointer function • trace function • intrinsic device protection • intrinsic device protection • motor overload protection • evaluation of thermistor motor protection • inside-delta circuit • auto-RESET • manual RESET • remote reset • communication function • operating measured value display • event list • error logbook	Q 15.02.2018 00:00:00 Yes Yes Yes Yes Yes Yes Yes Yes Yes Ye
reference code acc. to IEC 81346-2 Substance Prohibitance (Date) product function • ramp-up (soft starting) • ramp-down (soft stop) • breakaway pulse • adjustable current limitation • creep speed in both directions of rotation • pump ramp down • DC braking • motor heating • slave pointer function • trace function • intrinsic device protection • intrinsic device protection • motor overload protection • evaluation of thermistor motor protection • inside-delta circuit • auto-RESET • manual RESET • remote reset • communication function • operating measured value display • event list • error logbook • via software parameterizable	Q 15.02.2018 00:00:00 Yes Yes Yes Yes Yes Yes Yes Yes Yes Ye
reference code acc. to IEC 81346-2 Substance Prohibitance (Date) product function • ramp-up (soft starting) • ramp-down (soft stop) • breakaway pulse • adjustable current limitation • creep speed in both directions of rotation • pump ramp down • DC braking • motor heating • slave pointer function • trace function • intrinsic device protection • intrinsic device protection • motor overload protection • evaluation of thermistor motor protection • inside-delta circuit • auto-RESET • manual RESET • remote reset • communication function • operating measured value display • event list • error logbook	Q 15.02.2018 00:00:00 Yes Yes Yes Yes Yes Yes Yes Yes Yes Ye

 spring-type terminal 	No
PROFlenergy	Yes; in connection with the PROFINET Standard and PROFINET High- Feature communication modules
firmware update	Yes
removable terminal for control circuit	
	Yes
voltage ramp	Yes
• torque control	Yes
combined braking	Yes
analog output	Yes; 4 20 mA (default) / 0 10 V
 programmable control inputs/outputs 	Yes
 condition monitoring 	Yes
 automatic parameterisation 	Yes
 application wizards 	Yes
 alternative run-down 	Yes
 emergency operation mode 	Yes
 reversing operation 	Yes
 soft starting at heavy starting conditions 	Yes
Power Electronics	
operational current	
• at 40 °C rated value	25 A
at 40 °C rated value at 40 °C rated value minimum	5 A
at 40 C rated value minimum at 50 °C rated value	22.3 A
at 50 °C rated value at 60 °C rated value	22.3 A 19.6 A
	19.0 A
operational current at inside-delta circuit	40.0 A
• at 40 °C rated value	43.3 A
• at 50 °C rated value	39 A
at 60 °C rated value	33.9 A
operating voltage	
rated value	200 600 V
at inside-delta circuit rated value	200 600 V
relative negative tolerance of the operating voltage	-15 %
relative positive tolerance of the operating voltage	10 %
relative negative tolerance of the operating voltage at	-15 %
inside-delta circuit	
relative positive tolerance of the operating voltage at inside-delta circuit	10 %
operating power for 3-phase motors	E E I W
• at 230 V at 40 °C rated value	5.5 kW
at 230 V at inside-delta circuit at 40 °C rated value	11 kW
• at 400 V at 40 °C rated value	11 kW
 at 400 V at inside-delta circuit at 40 °C rated value 	18.5 kW
 at 500 V at 40 °C rated value 	15 kW
at 500 V at inside-delta circuit at 40 °C rated value	22 kW
Operating frequency 1 rated value	50 Hz
Operating frequency 2 rated value	60 Hz
relative negative tolerance of the operating frequency	-10 %
relative positive tolerance of the operating frequency	10 %
minimum load [%]	10 %; Relative to set le
power loss [W] for rated value of the current at AC	
 at 40 °C after startup 	8 W
at 50 °C after startup	7 W
at 60 °C after startup	6 W
power loss [W] at AC at current limitation 350 %	
at 40 °C during startup	364 W
• at 50 °C during startup	309 W
• at 60 °C during startup	262 W
type of the motor protection	Electronic, tripping in the event of thermal overload of the motor
Control circuit/ Control	
	AC
type of voltage of the control supply voltage	AC

control supply voltage at AC	
● at 50 Hz	110 250 V
● at 60 Hz	110 250 V
relative negative tolerance of the control supply voltage at AC at 50 Hz	-15 %
relative positive tolerance of the control supply voltage at AC at 50 Hz	10 %
relative negative tolerance of the control supply voltage at AC at 60 Hz	-15 %
relative positive tolerance of the control supply voltage at AC at 60 Hz	10 %
control supply voltage frequency	50 60 Hz
relative negative tolerance of the control supply voltage frequency	-10 %
relative positive tolerance of the control supply voltage frequency	10 %
control supply current in standby mode rated value	100 mA
holding current in bypass operation rated value	165 mA
locked-rotor current at close of bypass contact maximum	0.2 A
inrush current peak at application of control supply voltage maximum	43 A
duration of inrush current peak at application of control supply voltage	1.6 ms
design of the overvoltage protection	Varistor
design of short-circuit protection for control circuit	4 A gG fuse (Icu=1 kA), 6 A quick-acting fuse (Icu=1 kA), C1 miniature circuit breaker (Icu= 600 A), C6 miniature circuit breaker (Icu= 300 A); Is not part of scope of supply
Inputs/ Outputs	
number of digital inputs	4
parameterizable	4
number of inputs for thermistor connection	1; Type A PTC or Klixon / Thermoclick
• number of digital outputs	4
 number of digital outputs parameterizable 	3
 number of digital outputs not parameterizable 	1
digital output version	3 normally-open contacts (NO) / 1 changeover contact (CO)
number of analog outputs	1
switching capacity current of the relay outputs	
 at AC-15 at 250 V rated value 	3 A
at DC-13 at 24 V rated value	1 A
Installation/ mounting/ dimensions	
mounting position	Vertical (can be rotated +/- 90° and tilted forward or backward +/- 22.5°)
fastening method	screw fixing
height	275 mm
width	170 mm
depth	152 mm
required spacing with side-by-side mounting	10
• forwards	10 mm
backwards upwards	0 mm
upwardsdownwards	100 mm 75 mm
at the side	75 mm 5 mm
weight without packaging	2.3 kg
Connections/ Terminals	2.0 Ng
type of electrical connection • for main current circuit	screw-type terminals
for control circuit	screw-type terminals screw-type terminals
wire length for thermistor connection	colon type terminals
with conductor cross-section = 0.5 mm² maximum	50 m
with conductor cross-section – 0.5 mill maximum	00 111
 with conductor cross-section = 1.5 mm² maximum 	150 m

• with conductor cross-section = 2.5 mm² maximum	250 m
type of connectable conductor cross-sections	200 111
• for main contacts	
— solid	2x (1.0 2.5 mm²), 2x (2.5 10 mm²)
finely stranded with core end processing	2x (1.0 2.5 mm²), 2x (2.5 6.0 mm²)
at AWG cables for main current circuit solid	2x (16 12), 2x (14 8)
type of connectable conductor cross-sections	
for control circuit solid	1x (0.5 4.0 mm²), 2x (0.5 2.5 mm²)
for control circuit finely stranded with core end	1x (0.5 2.5 mm²), 2x (0.5 1.5 mm²)
processing	(
at AWG cables for control circuit solid	1x (20 12), 2x (20 14)
wire length	
 between soft starter and motor maximum 	800 m
 at the digital inputs at DC maximum 	1 000 m
Ambient conditions	
installation altitude at height above sea level maximum	5 000 m; Derating as of 1000 m, see catalog
ambient temperature	
 during operation 	-25 +60 °C; Please observe derating at temperatures of 40 °C or
	above
during storage and transport	-25 +80 °C
environmental category	
 during operation acc. to IEC 60721 	3K6 (no ice formation, only occasional condensation), 3C3 (no salt
advising atomorphism to IEC 00704	mist), 3S2 (sand must not get into the devices), 3M6
 during storage acc. to IEC 60721 	1K6 (only occasional condensation), 1C2 (no salt mist), 1S2 (sand must not get inside the devices), 1M4
 during transport acc. to IEC 60721 	2K2, 2C1, 2S1, 2M2 (max. fall height 0.3 m)
EMC emitted interference	acc. to IEC 60947-4-2: Class A, Class B on request
Communication/ Protocol	
communication module is supported	
PROFINET standard	Yes
PROFINET high-feature	No
EtherNet/IP	No
Modbus RTU	No
Modbus TCP	Yes
PROFIBUS	Yes
UL/CSA ratings	
manufacturer's article number	
of circuit breaker	
usable for Standard Faults at 460/480 V according to UL	Siemens type: 3RV2742, max. 70 A or 3VA51, max. 80 A; Iq = 5 kA
 usable for High Faults at 460/480 V according to UL 	Siemens type: 3RV2742, max.40 A or 3VA51, max. 60 A; lq max = 65 kA
 usable for Standard Faults at 460/480 V at inside-delta circuit according to UL 	Siemens type: 3RV2742, max. 70 A or 3VA51, max. 80 A; lq = 5 kA
 usable for High Faults at 460/480 V at inside- delta circuit according to UL 	Siemens type: 3VA51, max. 60 A; Iq max = 65 kA
 usable for Standard Faults at 575/600 V according to UL 	Siemens type: 3RV2742, max. 70 A or 3VA51, max. 80 A; lq = 5 kA
 usable for High Faults at 575/600 V at inside- delta circuit according to UL 	Siemens type: 3VA51, max. 60 A; lq max = 65 kA
 usable for Standard Faults at 575/600 V at inside-delta circuit according to UL 	Siemens type: 3RV2742, max. 70 A or 3VA51, max. 80 A; Iq = 5 kA
• of the fuse	
 usable for Standard Faults up to 575/600 V according to UL 	Type: Class RK5 / K5, max. 100 A; Iq = 5 kA
 usable for High Faults up to 575/600 V according to UL 	Type: Class J / L, max. 100 A; Iq = 100 kA
 usable for Standard Faults at inside-delta circuit up to 575/600 V according to UL 	Type: Class RK5 / K5, max. 100 A; Iq = 5 kA
 usable for High Faults at inside-delta circuit up 	Type: Class J / L, max. 100 A; Iq = 100 kA
to 575/600 V according to UL operating power [hp] for 3-phase motors	

 at 200/208 V at 50 °C rated value 	5 hp
 at 220/230 V at 50 °C rated value 	7.5 hp
 at 460/480 V at 50 °C rated value 	15 hp
 at 575/600 V at 50 °C rated value 	20 hp
 at 200/208 V at inside-delta circuit at 50 °C rated value 	10 hp
 at 220/230 V at inside-delta circuit at 50 °C rated value 	10 hp
 at 460/480 V at inside-delta circuit at 50 °C rated value 	25 hp
 at 575/600 V at inside-delta circuit at 50 °C rated value 	30 hp
contact rating of auxiliary contacts according to UL	R300-B300
Safety related data	
protection class IP on the front acc. to IEC 60529	IP20
touch protection on the front acc. to IEC 60529	finger-safe, for vertical contact from the front
electromagnetic compatibility	acc. to IEC 60947-4-2
ATEX	
certificate of suitability	
• ATEX	Yes
• IECEx	Yes
according to ATEX directive 2014/34/EU	BVS 18 ATEX F 003 X
type of protection according to ATEX directive 2014/34/EU	II (2)G [Ex eb Gb] [Ex db Gb] [Ex pxb Gb], II (2)D [Ex tb Db] [Ex pxb Db], I (M2) [Ex db Mb]
hardware fault tolerance acc. to IEC 61508 relating to ATEX	0
Safety Integrity Level (SIL) acc. to IEC 61508 relating to ATEX	SIL1

Certificates/ approvals

General Product Approval

EMC

For use in hazardous locations













For use in hazardous locations **Declaration of Conformity**

Test Certificates

Marine / Shipping





Type Test Certificates/Test Report







Marine / Shipping

other





Confirmation

Further information

Information- and Downloadcenter (Catalogs, Brochures,...)

https://www.siemens.com/ic10

Industry Mall (Online ordering system)

https://mall.industry.siemens.com/mall/en/en/Catalog/product?mlfb=3RW5515-1HA15

Cax online generator

http://support.automation.siemens.com/WW/CAXorder/default.aspx?lang=en&mlfb=3RW5515-1HA15

Service&Support (Manuals, Certificates, Characteristics, FAQs,...) https://support.industry.siemens.com/cs/ww/en/ps/3RW5515-1HA15

Image database (product images, 2D dimension drawings, 3D models, device circuit diagrams, EPLAN macros, ...) http://www.automation.siemens.com/bilddb/cax_de.aspx?mlfb=3RW5515-1HA15&lang=en

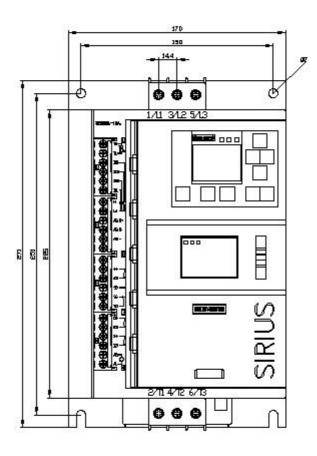
Characteristic: Tripping characteristics, I²t, Let-through current https://support.industry.siemens.com/cs/ww/en/ps/3RW5515-1HA15/char


Characteristic: Installation altitude

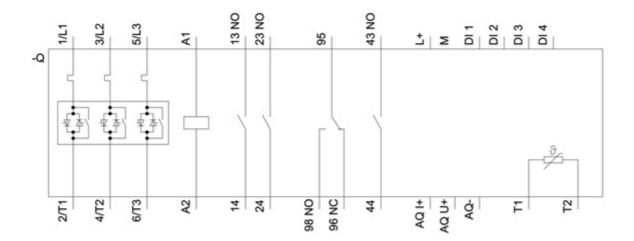
http://www.automation.siemens.com/bilddb/index.aspx?view=Search&mlfb=3RW5515-1HA15&objecttype=14&gridview=view1

Simulation Tool for Soft Starters (STS)

https://support.industry.siemens.com/cs/ww/en/view/101494917







last modified: 3/9/2021 🖸