SIEMENS

Data sheet 3RW5515-1HA14



SIRIUS soft starter 200-480 V 25 A, 110-250 V AC Screw terminals

product brand name	SIRIUS
product category	Hybrid switching devices
product designation	Soft starter
product type designation	3RW55
manufacturer's article number	
 of high feature HMI module usable 	3RW5980-0HF00
 of communication module PROFINET standard usable 	3RW5980-0CS00
 of communication module PROFINET high-feature usable 	3RW5950-0CH00
 of communication module PROFIBUS usable 	3RW5980-0CP00
 of communication module Modbus TCP usable 	3RW5980-0CT00
 of communication module Modbus RTU usable 	3RW5980-0CR00
 of communication module Ethernet/IP 	3RW5980-0CE00
 of circuit breaker usable at 400 V 	3RV2032-4EA10; Type of coordination 1, Iq = 65 kA, CLASS 10
 of circuit breaker usable at 500 V 	3RV2032-4EA10; Type of coordination 1, Iq = 15 kA, CLASS 10
 of circuit breaker usable at 400 V at inside-delta circuit 	3RV2032-4VA10; Type of coordination 1, Iq = 65 kA, CLASS 10
 of circuit breaker usable at 500 V at inside-delta circuit 	3RV2032-4VA10; Type of coordination 1, Iq = 15 kA, CLASS 10
 of the gG fuse usable up to 690 V 	3NA3822-6; Type of coordination 1, Iq = 65 kA
 of the gG fuse usable at inside-delta circuit up to 500 V 	3NA3822-6; Type of coordination 1, Iq = 65 kA
 of full range R fuse link for semiconductor protection usable up to 690 V 	3NE1817-0; Type of coordination 2, Iq = 65 kA
 of back-up R fuse link for semiconductor protection usable up to 690 V 	3NE8021-1: Type of coordination 2, Iq = 65 kA

General technical data	
starting voltage [%]	20 100 %
stopping voltage [%]	50 50 %
start-up ramp time of soft starter	0 360 s
ramp-down time of soft starter	0 360 s
start torque [%]	10 100 %
stopping torque [%]	10 100 %
torque limitation [%]	20 200 %
current limiting value [%] adjustable	125 800 %
breakaway voltage [%] adjustable	40 100 %
breakaway time adjustable	0 2 s
number of parameter sets	3

accuracy class acc. to IEC 61557-12	5 %			
certificate of suitability				
CE marking	Yes			
UL approval	Yes			
CSA approval	Yes			
product component	W			
HMI-High Feature	Yes			
is supported HMI-High Feature	Yes			
product feature integrated bypass contact system	Yes			
number of controlled phases	3			
trip class	CLASS 10A / 10E (default) / 20E / 30E; acc. to IEC 60947-4-2			
current unbalance limiting value [%]	10 60 %			
ground-fault monitoring limiting value [%]	10 95 %			
recovery time after overload trip adjustable	60 1 800 s			
buffering time in the event of power failure				
for main current circuit	100 ms			
for control circuit	100 ms			
idle time adjustable	0 255 s			
insulation voltage rated value	480 V			
degree of pollution	3, acc. to IEC 60947-4-2			
impulse voltage rated value	6 kV			
blocking voltage of the thyristor maximum	1 600 V			
service factor	1.15			
surge voltage resistance rated value	6 kV			
maximum permissible voltage for safe isolation				
between main and auxiliary circuit	480 V; does not apply for thermistor connection			
utilization category acc. to IEC 60947-4-2	AC 53a			
shock resistance	15 g / 11 ms, from 6 g / 11 ms with potential contact lifting			
vibration resistance	15 mm up to 6 Hz; 2 g up to 500 Hz			
reference code acc. to IEC 81346-2	Q			
reference code acc. to IEC 81346-2 Substance Prohibitance (Date)				
reference code acc. to IEC 81346-2 Substance Prohibitance (Date) product function	Q 15.02.2018 00:00:00			
reference code acc. to IEC 81346-2 Substance Prohibitance (Date) product function • ramp-up (soft starting)	Q 15.02.2018 00:00:00 Yes			
reference code acc. to IEC 81346-2 Substance Prohibitance (Date) product function • ramp-up (soft starting) • ramp-down (soft stop)	Q 15.02.2018 00:00:00 Yes Yes			
reference code acc. to IEC 81346-2 Substance Prohibitance (Date) product function • ramp-up (soft starting) • ramp-down (soft stop) • breakaway pulse	Q 15.02.2018 00:00:00 Yes Yes			
reference code acc. to IEC 81346-2 Substance Prohibitance (Date) product function • ramp-up (soft starting) • ramp-down (soft stop) • breakaway pulse • adjustable current limitation	Q 15.02.2018 00:00:00 Yes Yes Yes Yes			
reference code acc. to IEC 81346-2 Substance Prohibitance (Date) product function • ramp-up (soft starting) • ramp-down (soft stop) • breakaway pulse • adjustable current limitation • creep speed in both directions of rotation	Q 15.02.2018 00:00:00 Yes Yes Yes Yes Yes			
reference code acc. to IEC 81346-2 Substance Prohibitance (Date) product function • ramp-up (soft starting) • ramp-down (soft stop) • breakaway pulse • adjustable current limitation • creep speed in both directions of rotation • pump ramp down	Q 15.02.2018 00:00:00 Yes Yes Yes Yes Yes Yes			
reference code acc. to IEC 81346-2 Substance Prohibitance (Date) product function • ramp-up (soft starting) • ramp-down (soft stop) • breakaway pulse • adjustable current limitation • creep speed in both directions of rotation • pump ramp down • DC braking	Q 15.02.2018 00:00:00 Yes Yes Yes Yes Yes Yes Yes Yes Yes Ye			
reference code acc. to IEC 81346-2 Substance Prohibitance (Date) product function • ramp-up (soft starting) • ramp-down (soft stop) • breakaway pulse • adjustable current limitation • creep speed in both directions of rotation • pump ramp down • DC braking • motor heating	Q 15.02.2018 00:00:00 Yes Yes Yes Yes Yes Yes Yes Yes Yes Ye			
reference code acc. to IEC 81346-2 Substance Prohibitance (Date) product function • ramp-up (soft starting) • ramp-down (soft stop) • breakaway pulse • adjustable current limitation • creep speed in both directions of rotation • pump ramp down • DC braking • motor heating • slave pointer function	Q 15.02.2018 00:00:00 Yes Yes Yes Yes Yes Yes Yes Yes Yes Ye			
reference code acc. to IEC 81346-2 Substance Prohibitance (Date) product function • ramp-up (soft starting) • ramp-down (soft stop) • breakaway pulse • adjustable current limitation • creep speed in both directions of rotation • pump ramp down • DC braking • motor heating • slave pointer function • trace function	Q 15.02.2018 00:00:00 Yes Yes Yes Yes Yes Yes Yes Yes Yes Ye			
reference code acc. to IEC 81346-2 Substance Prohibitance (Date) product function • ramp-up (soft starting) • ramp-down (soft stop) • breakaway pulse • adjustable current limitation • creep speed in both directions of rotation • pump ramp down • DC braking • motor heating • slave pointer function	Q 15.02.2018 00:00:00 Yes Yes Yes Yes Yes Yes Yes Yes Yes Ye			
reference code acc. to IEC 81346-2 Substance Prohibitance (Date) product function • ramp-up (soft starting) • ramp-down (soft stop) • breakaway pulse • adjustable current limitation • creep speed in both directions of rotation • pump ramp down • DC braking • motor heating • slave pointer function • trace function	Q 15.02.2018 00:00:00 Yes Yes Yes Yes Yes Yes Yes Yes Yes Ye			
reference code acc. to IEC 81346-2 Substance Prohibitance (Date) product function • ramp-up (soft starting) • ramp-down (soft stop) • breakaway pulse • adjustable current limitation • creep speed in both directions of rotation • pump ramp down • DC braking • motor heating • slave pointer function • trace function • intrinsic device protection	Q 15.02.2018 00:00:00 Yes Yes Yes Yes Yes Yes Yes Yes Yes Ye			
reference code acc. to IEC 81346-2 Substance Prohibitance (Date) product function • ramp-up (soft starting) • ramp-down (soft stop) • breakaway pulse • adjustable current limitation • creep speed in both directions of rotation • pump ramp down • DC braking • motor heating • slave pointer function • trace function • intrinsic device protection • motor overload protection	Q 15.02.2018 00:00:00 Yes Yes Yes Yes Yes Yes Yes Yes Yes Ye			
reference code acc. to IEC 81346-2 Substance Prohibitance (Date) product function • ramp-up (soft starting) • ramp-down (soft stop) • breakaway pulse • adjustable current limitation • creep speed in both directions of rotation • pump ramp down • DC braking • motor heating • slave pointer function • trace function • intrinsic device protection • motor overload protection	Q 15.02.2018 00:00:00 Yes Yes Yes Yes Yes Yes Yes Yes Yes Ye			
reference code acc. to IEC 81346-2 Substance Prohibitance (Date) product function • ramp-up (soft starting) • ramp-down (soft stop) • breakaway pulse • adjustable current limitation • creep speed in both directions of rotation • pump ramp down • DC braking • motor heating • slave pointer function • trace function • intrinsic device protection • motor overload protection • evaluation of thermistor motor protection • inside-delta circuit	Q 15.02.2018 00:00:00 Yes Yes Yes Yes Yes Yes Yes Yes Yes Ye			
reference code acc. to IEC 81346-2 Substance Prohibitance (Date) product function • ramp-up (soft starting) • ramp-down (soft stop) • breakaway pulse • adjustable current limitation • creep speed in both directions of rotation • pump ramp down • DC braking • motor heating • slave pointer function • trace function • intrinsic device protection • motor overload protection • evaluation of thermistor motor protection • inside-delta circuit • auto-RESET	Q 15.02.2018 00:00:00 Yes Yes Yes Yes Yes Yes Yes Yes Yes Ye			
reference code acc. to IEC 81346-2 Substance Prohibitance (Date) product function	Q 15.02.2018 00:00:00 Yes Yes Yes Yes Yes Yes Yes Yes Yes Ye			
reference code acc. to IEC 81346-2 Substance Prohibitance (Date) product function • ramp-up (soft starting) • ramp-down (soft stop) • breakaway pulse • adjustable current limitation • creep speed in both directions of rotation • pump ramp down • DC braking • motor heating • slave pointer function • trace function • intrinsic device protection • motor overload protection • evaluation of thermistor motor protection • inside-delta circuit • auto-RESET • manual RESET • remote reset	Q 15.02.2018 00:00:00 Yes Yes Yes Yes Yes Yes Yes Yes Yes Ye			
reference code acc. to IEC 81346-2 Substance Prohibitance (Date) product function • ramp-up (soft starting) • ramp-down (soft stop) • breakaway pulse • adjustable current limitation • creep speed in both directions of rotation • pump ramp down • DC braking • motor heating • slave pointer function • trace function • intrinsic device protection • motor overload protection • evaluation of thermistor motor protection • inside-delta circuit • auto-RESET • manual RESET • remote reset • communication function	Q 15.02.2018 00:00:00 Yes Yes Yes Yes Yes Yes Yes Yes Yes Ye			
reference code acc. to IEC 81346-2 Substance Prohibitance (Date) product function • ramp-up (soft starting) • ramp-down (soft stop) • breakaway pulse • adjustable current limitation • creep speed in both directions of rotation • pump ramp down • DC braking • motor heating • slave pointer function • trace function • intrinsic device protection • motor overload protection • motor overload protection • evaluation of thermistor motor protection • inside-delta circuit • auto-RESET • manual RESET • remote reset • communication function • operating measured value display	Q 15.02.2018 00:00:00 Yes Yes Yes Yes Yes Yes Yes Yes Yes Ye			
reference code acc. to IEC 81346-2 Substance Prohibitance (Date) product function • ramp-up (soft starting) • ramp-down (soft stop) • breakaway pulse • adjustable current limitation • creep speed in both directions of rotation • pump ramp down • DC braking • motor heating • slave pointer function • trace function • intrinsic device protection • intrinsic device protection • motor overload protection • evaluation of thermistor motor protection • inside-delta circuit • auto-RESET • manual RESET • remote reset • communication function • operating measured value display • event list • error logbook	Q 15.02.2018 00:00:00 Yes Yes Yes Yes Yes Yes Yes Yes Yes Ye			
reference code acc. to IEC 81346-2 Substance Prohibitance (Date) product function • ramp-up (soft starting) • ramp-down (soft stop) • breakaway pulse • adjustable current limitation • creep speed in both directions of rotation • pump ramp down • DC braking • motor heating • slave pointer function • trace function • intrinsic device protection • intrinsic device protection • motor overload protection • evaluation of thermistor motor protection • inside-delta circuit • auto-RESET • manual RESET • remote reset • communication function • operating measured value display • event list • error logbook • via software parameterizable	Q 15.02.2018 00:00:00 Yes Yes Yes Yes Yes Yes Yes Yes Yes Ye			
reference code acc. to IEC 81346-2 Substance Prohibitance (Date) product function • ramp-up (soft starting) • ramp-down (soft stop) • breakaway pulse • adjustable current limitation • creep speed in both directions of rotation • pump ramp down • DC braking • motor heating • slave pointer function • trace function • intrinsic device protection • intrinsic device protection • motor overload protection • evaluation of thermistor motor protection • inside-delta circuit • auto-RESET • manual RESET • remote reset • communication function • operating measured value display • event list • error logbook	Q 15.02.2018 00:00:00 Yes Yes Yes Yes Yes Yes Yes Yes Yes Ye			

e anring type terminal	No				
spring-type terminal BROElenary					
 PROFlenergy 	Yes; in connection with the PROFINET Standard and PROFINET High- Feature communication modules				
firmware update	Yes				
removable terminal for control circuit	Yes				
voltage ramp	Yes				
torque control					
·	Yes				
• combined braking	Yes				
analog output	Yes; 4 20 mA (default) / 0 10 V				
programmable control inputs/outputs	Yes				
condition monitoring	Yes				
automatic parameterisation	Yes				
application wizards	Yes				
 alternative run-down 	Yes				
 emergency operation mode 	Yes				
reversing operation	Yes				
soft starting at heavy starting conditions	Yes				
Power Electronics					
operational current					
 at 40 °C rated value 	25 A				
 at 40 °C rated value minimum 	5 A				
 at 50 °C rated value 	22.3 A				
 at 60 °C rated value 	19.6 A				
operational current at inside-delta circuit					
at 40 °C rated value	43.3 A				
at 50 °C rated value	39 A				
at 60 °C rated value	33.9 A				
operating voltage					
• rated value	200 480 V				
at inside-delta circuit rated value	200 480 V				
relative negative tolerance of the operating voltage	-15 %				
relative positive tolerance of the operating voltage	10 %				
relative negative tolerance of the operating voltage at	10 % 15 %				
inside-delta circuit	10 /0				
relative positive tolerance of the operating voltage at	10 %				
inside-delta circuit					
operating power for 3-phase motors					
 at 230 V at 40 °C rated value 	5.5 kW				
 at 230 V at inside-delta circuit at 40 °C rated value 	11 kW				
 at 400 V at 40 °C rated value 	11 kW				
at 400 V at inside-delta circuit at 40 °C rated value	18.5 kW				
Operating frequency 1 rated value	50 Hz				
Operating frequency 2 rated value	60 Hz				
relative negative tolerance of the operating frequency	-10 %				
relative positive tolerance of the operating frequency	10 %				
minimum load [%]	10 %; Relative to set le				
power loss [W] for rated value of the current at AC					
 at 40 °C after startup 	8 W				
 at 50 °C after startup 	7 W				
at 60 °C after startup	6 W				
power loss [W] at AC at current limitation 350 $\%$					
 at 40 °C during startup 	364 W				
· ·	309 W				
at 50 °C during startup	309 W				
 at 50 °C during startup at 60 °C during startup 	309 W 262 W				
at 60 °C during startup	262 W				
• at 60 °C during startup type of the motor protection	262 W				
at 60 °C during startup type of the motor protection Control circuit/ Control	262 W Electronic, tripping in the event of thermal overload of the motor				
at 60 °C during startup type of the motor protection Control circuit/ Control type of voltage of the control supply voltage	262 W Electronic, tripping in the event of thermal overload of the motor				

● at 60 Hz	110 250 V			
relative negative tolerance of the control supply voltage at AC at 50 Hz	-15 % -			
relative positive tolerance of the control supply voltage at AC at 50 Hz	10 %			
relative negative tolerance of the control supply voltage at AC at 60 Hz	-15 %			
relative positive tolerance of the control supply voltage at AC at 60 Hz	10 %			
control supply voltage frequency	50 60 Hz			
relative negative tolerance of the control supply voltage frequency	-10 %			
relative positive tolerance of the control supply voltage frequency	10 %			
control supply current in standby mode rated value	100 mA			
holding current in bypass operation rated value	165 mA			
locked-rotor current at close of bypass contact	0.2 A			
maximum				
inrush current peak at application of control supply voltage maximum	43 A			
duration of inrush current peak at application of control supply voltage	1.6 ms			
design of the overvoltage protection	Varistor			
design of short-circuit protection for control circuit	4 A gG fuse (Icu=1 kA), 6 A quick-acting fuse (Icu=1 kA), C1 miniature circuit breaker (Icu= 600 A), C6 miniature circuit breaker (Icu= 300 A); Is not part of scope of supply			
Inputs/ Outputs				
number of digital inputs	4			
parameterizable	4			
number of inputs for thermistor connection	1; Type A PTC or Klixon / Thermoclick			
 number of digital outputs 	4			
 number of digital outputs parameterizable 	3			
number of digital outputs not parameterizable	1			
digital output version	3 normally-open contacts (NO) / 1 changeover contact (CO)			
number of analog outputs	1			
switching capacity current of the relay outputs				
 at AC-15 at 250 V rated value 	3 A			
 at DC-13 at 24 V rated value 	1 A			
Installation/ mounting/ dimensions				
mounting position	Vertical (can be rotated +/- 90° and tilted forward or backward +/- 22.5°)			
fastening method	screw fixing			
height	275 mm			
width	170 mm			
depth	152 mm			
required spacing with side-by-side mounting				
• forwards	10 mm			
• backwards	0 mm			
• upwards	100 mm			
• downwards	75 mm			
at the side	5 mm			
weight without packaging	2.3 kg			
Connections/ Terminals				
type of electrical connection • for main current circuit	screw-tyne terminals			
	screw-type terminals			
• for control circuit	screw-type terminals			
wire length for thermistor connection	50 m			
with conductor cross-section = 0.5 mm² maximum with conductor cross-section = 4.5 mm² maximum	50 m			
 with conductor cross-section = 1.5 mm² maximum 	150 m			
with conductor cross-section = 2.5 mm² maximum type of connectable conductor cross-sections	250 m			

 for main contacts 			
— solid	2x (1.0 2.5 mm²), 2x (2.5 10 mm²)		
finely stranded with core end processing	2x (1.0 2.5 mm²), 2x (2.5 6.0 mm²)		
at AWG cables for main current circuit solid	2x (16 12), 2x (14 8)		
type of connectable conductor cross-sections			
for control circuit solid	1x (0.5 4.0 mm²), 2x (0.5 2.5 mm²)		
 for control circuit finely stranded with core end 	1x (0.5 2.5 mm²), 2x (0.5 1.5 mm²)		
processing			
at AWG cables for control circuit solid	1x (20 12), 2x (20 14)		
wire length			
between soft starter and motor maximum	800 m		
at the digital inputs at DC maximum	1 000 m		
tightening torque			
for main contacts with screw-type terminals	2 2.5 N·m		
 for auxiliary and control contacts with screw-type terminals 	0.8 1.2 N·m		
tightening torque [lbf·in]			
for main contacts with screw-type terminals	18 22 lbf·in		
 for auxiliary and control contacts with screw-type 	7 10.3 lbf·in		
terminals			
Ambient conditions			
installation altitude at height above sea level maximum	5 000 m; Derating as of 1000 m, see catalog		
ambient temperature			
 during operation 	-25 +60 °C; Please observe derating at temperatures of 40 °C or		
during a stage of and to a second	above		
during storage and transport	-40 +80 °C		
environmental category	3K6 (no ice formation, only occasional condensation), 3C3 (no salt		
 during operation acc. to IEC 60721 	mist), 3S2 (sand must not get into the devices), 3M6		
 during storage acc. to IEC 60721 	1K6 (only occasional condensation), 1C2 (no salt mist), 1S2 (sand must		
	not get inside the devices), 1M4		
during transport acc. to IEC 60721	2K2, 2C1, 2S1, 2M2 (max. fall height 0.3 m)		
EMC emitted interference	acc. to IEC 60947-4-2: Class A, Class B on request		
	acc. to IEC 00947-4-2. Class A, Class B of Tequest		
Communication/ Protocol	acc. to IEC 00347-4-2. Class A, Class B of Tequest		
Communication/ Protocol communication module is supported			
Communication/ Protocol communication module is supported • PROFINET standard	Yes		
Communication/ Protocol communication module is supported • PROFINET standard • PROFINET high-feature	Yes Yes		
Communication/ Protocol communication module is supported • PROFINET standard • PROFINET high-feature • EtherNet/IP	Yes Yes Yes		
Communication/ Protocol communication module is supported PROFINET standard PROFINET high-feature EtherNet/IP Modbus RTU	Yes Yes Yes Yes		
Communication/ Protocol communication module is supported • PROFINET standard • PROFINET high-feature • EtherNet/IP • Modbus RTU • Modbus TCP	Yes Yes Yes Yes Yes Yes		
Communication/ Protocol communication module is supported • PROFINET standard • PROFINET high-feature • EtherNet/IP • Modbus RTU • Modbus TCP • PROFIBUS	Yes Yes Yes Yes		
Communication/ Protocol communication module is supported • PROFINET standard • PROFINET high-feature • EtherNet/IP • Modbus RTU • Modbus TCP • PROFIBUS UL/CSA ratings	Yes Yes Yes Yes Yes Yes		
Communication/ Protocol communication module is supported PROFINET standard PROFINET high-feature EtherNet/IP Modbus RTU Modbus TCP PROFIBUS UL/CSA ratings manufacturer's article number	Yes Yes Yes Yes Yes Yes		
Communication/ Protocol communication module is supported PROFINET standard PROFINET high-feature EtherNet/IP Modbus RTU Modbus TCP PROFIBUS UL/CSA ratings manufacturer's article number of circuit breaker	Yes Yes Yes Yes Yes Yes Yes Yes		
communication/ Protocol communication module is supported • PROFINET standard • PROFINET high-feature • EtherNet/IP • Modbus RTU • Modbus TCP • PROFIBUS UL/CSA ratings manufacturer's article number • of circuit breaker — usable for Standard Faults at 460/480 V according to UL	Yes		
Communication/ Protocol communication module is supported PROFINET standard PROFINET high-feature EtherNet/IP Modbus RTU Modbus TCP PROFIBUS UL/CSA ratings manufacturer's article number of circuit breaker usable for Standard Faults at 460/480 V	Yes Yes Yes Yes Yes Yes Yes Yes		
Communication/ Protocol communication module is supported • PROFINET standard • PROFINET high-feature • EtherNet/IP • Modbus RTU • Modbus TCP • PROFIBUS UL/CSA ratings manufacturer's article number • of circuit breaker — usable for Standard Faults at 460/480 V according to UL — usable for High Faults at 460/480 V according	Yes Yes Yes Yes Yes Yes Yes Yes Siemens type: 3RV2742, max. 70 A or 3VA51, max. 80 A; lq = 5 kA Siemens type: 3RV2742, max.40 A or 3VA51, max. 60 A; lq max = 65		
communication / Protocol communication module is supported • PROFINET standard • PROFINET high-feature • EtherNet/IP • Modbus RTU • Modbus TCP • PROFIBUS UL/CSA ratings manufacturer's article number • of circuit breaker — usable for Standard Faults at 460/480 V according to UL — usable for High Faults at 460/480 V at inside-delta circuit according to UL — usable for High Faults at 460/480 V at inside-delta circuit according to UL — usable for High Faults at 460/480 V at inside-	Yes Yes Yes Yes Yes Yes Yes Yes Yes Siemens type: 3RV2742, max. 70 A or 3VA51, max. 80 A; lq = 5 kA Siemens type: 3RV2742, max.40 A or 3VA51, max. 60 A; lq max = 65 kA		
communication module is supported PROFINET standard PROFINET high-feature EtherNet/IP Modbus RTU Modbus TCP PROFIBUS UL/CSA ratings manufacturer's article number of circuit breaker — usable for Standard Faults at 460/480 V according to UL — usable for High Faults at 460/480 V at inside-delta circuit according to UL — usable for High Faults at 460/480 V at inside-delta circuit according to UL — usable for High Faults at 460/480 V at inside-delta circuit according to UL — usable for Standard Faults at 460/480 V at inside-delta circuit according to UL — usable for Standard Faults at 450/480 V at inside-delta circuit according to UL — usable for Standard Faults at 575/600 V	Yes Yes Yes Yes Yes Yes Yes Yes Yes Siemens type: 3RV2742, max. 70 A or 3VA51, max. 80 A; lq = 5 kA Siemens type: 3RV2742, max.40 A or 3VA51, max. 60 A; lq max = 65 kA Siemens type: 3RV2742, max. 70 A or 3VA51, max. 80 A; lq = 5 kA		
communication module is supported PROFINET standard PROFINET high-feature EtherNet/IP Modbus RTU Modbus TCP PROFIBUS UL/CSA ratings manufacturer's article number of circuit breaker usable for Standard Faults at 460/480 V according to UL usable for High Faults at 460/480 V at inside-delta circuit according to UL usable for High Faults at 460/480 V at inside-delta circuit according to UL usable for High Faults at 450/480 V at inside-delta circuit according to UL usable for High Faults at 450/480 V at inside-delta circuit according to UL usable for Standard Faults at 575/600 V according to UL usable for High Faults at 575/600 V at inside-	Yes Yes Yes Yes Yes Yes Yes Yes Yes Siemens type: 3RV2742, max. 70 A or 3VA51, max. 80 A; lq = 5 kA Siemens type: 3RV2742, max.40 A or 3VA51, max. 60 A; lq max = 65 kA Siemens type: 3RV2742, max. 70 A or 3VA51, max. 80 A; lq = 5 kA Siemens type: 3RV2742, max. 70 A or 3VA51, max. 80 A; lq = 5 kA		
communication module is supported PROFINET standard PROFINET high-feature EtherNet/IP Modbus RTU Modbus TCP PROFIBUS UL/CSA ratings manufacturer's article number of circuit breaker usable for Standard Faults at 460/480 V according to UL usable for High Faults at 460/480 V at inside-delta circuit according to UL usable for High Faults at 460/480 V at inside-delta circuit according to UL usable for High Faults at 450/480 V at inside-delta circuit according to UL usable for High Faults at 575/600 V according to UL usable for Standard Faults at 575/600 V at inside-delta circuit according to UL usable for High Faults at 575/600 V at inside-delta circuit according to UL usable for Standard Faults at 575/600 V at inside-delta circuit according to UL usable for Standard Faults at 575/600 V at	Yes Yes Yes Yes Yes Yes Yes Yes Yes Siemens type: 3RV2742, max. 70 A or 3VA51, max. 80 A; lq = 5 kA Siemens type: 3RV2742, max.40 A or 3VA51, max. 60 A; lq max = 65 kA Siemens type: 3RV2742, max. 70 A or 3VA51, max. 80 A; lq = 5 kA Siemens type: 3VA51, max. 60 A; lq max = 65 kA Siemens type: 3VA51, max. 60 A; lq max = 65 kA		
communication module is supported PROFINET standard PROFINET high-feature EtherNet/IP Modbus RTU Modbus TCP PROFIBUS UL/CSA ratings manufacturer's article number of circuit breaker usable for Standard Faults at 460/480 V according to UL usable for High Faults at 460/480 V at inside-delta circuit according to UL usable for High Faults at 460/480 V at inside-delta circuit according to UL usable for High Faults at 460/480 V at inside-delta circuit according to UL usable for High Faults at 575/600 V according to UL usable for Standard Faults at 575/600 V at inside-delta circuit according to UL usable for Standard Faults at 575/600 V at inside-delta circuit according to UL usable for Standard Faults at 575/600 V at inside-delta circuit according to UL	Yes Yes Yes Yes Yes Yes Yes Yes Siemens type: 3RV2742, max. 70 A or 3VA51, max. 80 A; lq = 5 kA Siemens type: 3RV2742, max.40 A or 3VA51, max. 60 A; lq max = 65 kA Siemens type: 3RV2742, max. 70 A or 3VA51, max. 80 A; lq = 5 kA Siemens type: 3VA51, max. 60 A; lq max = 65 kA Siemens type: 3VA51, max. 60 A; lq max = 65 kA Siemens type: 3VA51, max. 60 A; lq max = 65 kA		
communication module is supported PROFINET standard PROFINET high-feature EtherNet/IP Modbus RTU Modbus TCP PROFIBUS UL/CSA ratings manufacturer's article number of circuit breaker usable for Standard Faults at 460/480 V according to UL usable for High Faults at 460/480 V at inside-delta circuit according to UL usable for High Faults at 460/480 V at inside-delta circuit according to UL usable for High Faults at 450/480 V at inside-delta circuit according to UL usable for High Faults at 575/600 V according to UL usable for Standard Faults at 575/600 V at inside-delta circuit according to UL usable for High Faults at 575/600 V at inside-delta circuit according to UL usable for Standard Faults at 575/600 V at inside-delta circuit according to UL usable for Standard Faults at 575/600 V at	Yes Yes Yes Yes Yes Yes Yes Yes Siemens type: 3RV2742, max. 70 A or 3VA51, max. 80 A; lq = 5 kA Siemens type: 3RV2742, max.40 A or 3VA51, max. 60 A; lq max = 65 kA Siemens type: 3RV2742, max. 70 A or 3VA51, max. 80 A; lq = 5 kA Siemens type: 3VA51, max. 60 A; lq max = 65 kA Siemens type: 3VA51, max. 60 A; lq max = 65 kA Siemens type: 3VA51, max. 60 A; lq max = 65 kA		

 usable for High Faults up to 575/600 V according to UL 	Type: Class J / L, max. 100 A; Iq = 100 kA				
 usable for Standard Faults at inside-delta circuit up to 575/600 V according to UL 	Type: Class RK5 / K5, max. 100 A; Iq = 5 kA				
 usable for High Faults at inside-delta circuit up to 575/600 V according to UL 	Type: Class J / L, max. 100 A; Iq = 100 kA				
operating power [hp] for 3-phase motors					
at 200/208 V at 50 °C rated value	5 hp				
• at 220/230 V at 50 °C rated value	7.5 hp				
 at 460/480 V at 50 °C rated value 	15 hp				
 at 200/208 V at inside-delta circuit at 50 °C rated value 	10 hp				
 at 220/230 V at inside-delta circuit at 50 °C rated value 	10 hp				
 at 460/480 V at inside-delta circuit at 50 °C rated value 	25 hp				
contact rating of auxiliary contacts according to UL	R300-B300				
Safety related data					
protection class IP on the front acc. to IEC 60529	IP20				
touch protection on the front acc. to IEC 60529	finger-safe, for vertical contact from the front				
electromagnetic compatibility	acc. to IEC 60947-4-2				
ATEX					
certificate of suitability					
• ATEX	Yes				
• IECEx	Yes				
 according to ATEX directive 2014/34/EU 	BVS 18 ATEX F 003 X				
type of protection according to ATEX directive 2014/34/EU	II (2)G [Ex eb Gb] [Ex db Gb] [Ex pxb Gb], II (2)D [Ex tb Db] [Ex pxb Db], I (M2) [Ex db Mb]				
hardware fault tolerance acc. to IEC 61508 relating to ATEX	0				
PFDavg with low demand rate acc. to IEC 61508 relating to ATEX	0.008				
PFHD with high demand rate acc. to EN 62061 relating to ATEX	0.0000005 1/h				
Safety Integrity Level (SIL) acc. to IEC 61508 relating to ATEX	SIL1				
T1 value for proof test interval or service life acc. to IEC 61508 relating to ATEX	3 y				
Certificates/ approvals					
General Product Approval		EMC	For use in hazard- ous locations		













IECEx

For use in hazardous locations

Declaration of Conformity

Test Certificates

Marine / Shipping





Type Test Certificates/Test Report







Marine / Shipping

other







Further information

Information- and Downloadcenter (Catalogs, Brochures,...)

https://www.siemens.com/ic10

Industry Mall (Online ordering system)

https://mall.industry.siemens.com/mall/en/en/Catalog/product?mlfb=3RW5515-1HA14

Cax online generator

 $\underline{http://support.automation.siemens.com/WW/CAXorder/default.aspx?lang=en\&mlfb=3RW5515-1HA14}$

Service&Support (Manuals, Certificates, Characteristics, FAQs,...)

https://support.industry.siemens.com/cs/ww/en/ps/3RW5515-1HA14

Image database (product images, 2D dimension drawings, 3D models, device circuit diagrams, EPLAN macros, ...)

http://www.automation.siemens.com/bilddb/cax_de.aspx?mlfb=3RW5515-1HA14&lang=en

Characteristic: Tripping characteristics, I2t, Let-through current

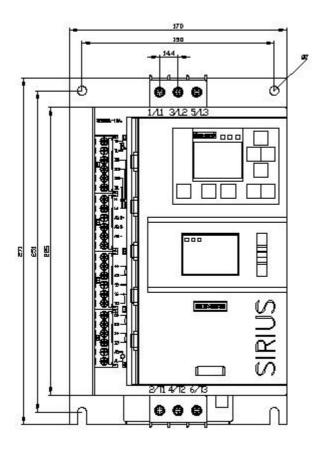
https://support.industry.siemens.com/cs/ww/en/ps/3RW5515-1HA14/char


Characteristic: Installation altitude

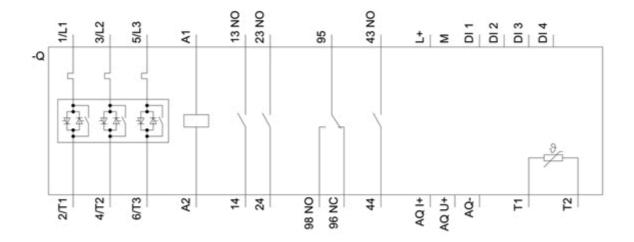
http://www.automation.siemens.com/bilddb/index.aspx?view=Search&mlfb=3RW5515-1HA14&objecttype=14&gridview=view1

Simulation Tool for Soft Starters (STS)

https://support.industry.siemens.com/cs/ww/en/view/101494917







last modified: 3/9/2021 🖸