SIEMENS

Data sheet

3RW5514-1HA15



SIRIUS soft starter 200-600 V 18 A, 110-250 V AC Screw terminals

product brand name	SIRIUS
product category	Hybrid switching devices
product designation	Soft starter
product type designation	3RW55
manufacturer's article number	
 of high feature HMI module usable 	<u>3RW5980-0HF00</u>
 of communication module PROFINET standard usable 	<u>3RW5980-0CS00</u>
 of communication module PROFINET high-feature usable 	<u>3RW5950-0CH00</u>
 of communication module PROFIBUS usable 	<u>3RW5980-0CP00</u>
 of communication module Modbus TCP usable 	<u>3RW5980-0CT00</u>
 of communication module Modbus RTU usable 	<u>3RW5980-0CR00</u>
 of communication module Ethernet/IP 	<u>3RW5980-0CE00</u>
 of circuit breaker usable at 400 V 	3RV2032-4DA10; Type of coordination 1, Iq = 65 kA, CLASS 10
 of circuit breaker usable at 500 V 	3RV2032-4DA10; Type of coordination 1, Iq = 15 kA, CLASS 10
 of circuit breaker usable at 400 V at inside-delta circuit 	3RV2032-4EA10; Type of coordination 1, Iq = 65 kA, CLASS 10
 of circuit breaker usable at 500 V at inside-delta circuit 	3RV2032-4EA10; Type of coordination 1, Iq = 15 kA, CLASS 10
 of the gG fuse usable up to 690 V 	3NA3820-6; Type of coordination 1, Iq = 65 kA
 of the gG fuse usable at inside-delta circuit up to 500 V 	<u>3NA3820-6; Type of coordination 1, Iq = 65 kA</u>
 of full range R fuse link for semiconductor protection usable up to 690 V 	<u>3NE1802-0; Type of coordination 2. Iq = 65 kA</u>
 of back-up R fuse link for semiconductor protection usable up to 690 V 	<u>3NE8020-1: Type of coordination 2. Iq = 65 kA</u>
General technical data	
starting voltage [%]	20 100 %
stopping voltage [%]	50 50 %
start-up ramp time of soft starter	0 360 s
ramp-down time of soft starter	0 360 s
start torque [%]	10 100 %
stopping torque [%]	10 100 %
torque limitation [%]	20 200 %
current limiting value [%] adjustable	125 800 %
breakaway voltage [%] adjustable	40 100 %
breakaway time adjustable	0 2 s
number of parameter sets	3

accuracy class acc. to IEC 61557-12	5 %
certificate of suitability	
CE marking	Yes
 UL approval 	Yes
CSA approval	Yes
product component	
HMI-High Feature	Yes
 is supported HMI-High Feature 	Yes
product feature integrated bypass contact system	Yes
number of controlled phases	3
trip class	CLASS 10A / 10E (default) / 20E / 30E; acc. to IEC 60947-4-2
current unbalance limiting value [%]	10 60 %
ground-fault monitoring limiting value [%]	10 95 %
recovery time after overload trip adjustable	60 1 800 s
buffering time in the event of power failure	
 for main current circuit 	100 ms
for control circuit	100 ms
idle time adjustable	0 255 s
insulation voltage rated value	600 V
degree of pollution	3, acc. to IEC 60947-4-2
impulse voltage rated value	6 kV
blocking voltage of the thyristor maximum	1 600 V
service factor	1.15
surge voltage resistance rated value	6 kV
maximum permissible voltage for safe isolation	
 between main and auxiliary circuit 	600 V; does not apply for thermistor connection
utilization category acc. to IEC 60947-4-2	AC 53a
shock resistance	15 g / 11 ms, from 6 g / 11 ms with potential contact lifting
vibration resistance	15 mm up to 6 Hz; 2 g up to 500 Hz
VIDIALIOITTESISLATICE	
reference code acc. to IEC 81346-2	Q
reference code acc. to IEC 81346-2	Q
reference code acc. to IEC 81346-2 Substance Prohibitance (Date)	Q
reference code acc. to IEC 81346-2 Substance Prohibitance (Date) product function	Q 15.02.2018 00:00:00
reference code acc. to IEC 81346-2 Substance Prohibitance (Date) product function • ramp-up (soft starting)	Q 15.02.2018 00:00:00 Yes
reference code acc. to IEC 81346-2 Substance Prohibitance (Date) product function • ramp-up (soft starting) • ramp-down (soft stop)	Q 15.02.2018 00:00:00 Yes Yes
reference code acc. to IEC 81346-2 Substance Prohibitance (Date) product function • ramp-up (soft starting) • ramp-down (soft stop) • breakaway pulse	Q 15.02.2018 00:00:00 Yes Yes
reference code acc. to IEC 81346-2 Substance Prohibitance (Date) product function • ramp-up (soft starting) • ramp-down (soft stop) • breakaway pulse • adjustable current limitation	Q 15.02.2018 00:00:00 Yes Yes Yes
reference code acc. to IEC 81346-2 Substance Prohibitance (Date) product function • ramp-up (soft starting) • ramp-down (soft stop) • breakaway pulse • adjustable current limitation • creep speed in both directions of rotation	Q 15.02.2018 00:00:00 Yes Yes Yes Yes Yes
reference code acc. to IEC 81346-2 Substance Prohibitance (Date) product function • ramp-up (soft starting) • ramp-down (soft stop) • breakaway pulse • adjustable current limitation • creep speed in both directions of rotation • pump ramp down	Q 15.02.2018 00:00:00 Yes Yes Yes Yes Yes Yes
reference code acc. to IEC 81346-2 Substance Prohibitance (Date) product function • ramp-up (soft starting) • ramp-down (soft stop) • breakaway pulse • adjustable current limitation • creep speed in both directions of rotation • pump ramp down • DC braking	Q 15.02.2018 00:00:00 Yes Yes Yes Yes Yes Yes Yes
reference code acc. to IEC 81346-2 Substance Prohibitance (Date) product function • ramp-up (soft starting) • ramp-down (soft stop) • breakaway pulse • adjustable current limitation • creep speed in both directions of rotation • pump ramp down • DC braking • motor heating	Q 15.02.2018 00:00:00 Yes Yes Yes Yes Yes Yes Yes Yes
reference code acc. to IEC 81346-2 Substance Prohibitance (Date) product function • ramp-up (soft starting) • ramp-down (soft stop) • breakaway pulse • adjustable current limitation • creep speed in both directions of rotation • pump ramp down • DC braking • motor heating • slave pointer function	Q 15.02.2018 00:00:00 Yes Yes Yes Yes Yes Yes Yes Yes Yes
reference code acc. to IEC 81346-2 Substance Prohibitance (Date) product function • ramp-up (soft starting) • ramp-down (soft stop) • breakaway pulse • adjustable current limitation • creep speed in both directions of rotation • pump ramp down • DC braking • motor heating • slave pointer function • trace function	Q 15.02.2018 00:00:00 Yes Yes Yes Yes Yes Yes Yes Yes Yes Yes
reference code acc. to IEC 81346-2 Substance Prohibitance (Date) product function • ramp-up (soft starting) • ramp-down (soft stop) • breakaway pulse • adjustable current limitation • creep speed in both directions of rotation • pump ramp down • DC braking • motor heating • slave pointer function • trace function • intrinsic device protection	Q 15.02.2018 00:00:00 Yes Yes Yes Yes Yes Yes Yes Yes
reference code acc. to IEC 81346-2 Substance Prohibitance (Date) product function • ramp-up (soft starting) • ramp-down (soft stop) • breakaway pulse • adjustable current limitation • creep speed in both directions of rotation • pump ramp down • DC braking • motor heating • slave pointer function • trace function • intrinsic device protection • motor overload protection	Q 15.02.2018 00:00:00 Yes Yes Yes Yes Yes Yes Yes Yes
reference code acc. to IEC 81346-2 Substance Prohibitance (Date) product function • ramp-up (soft starting) • ramp-down (soft stop) • breakaway pulse • adjustable current limitation • creep speed in both directions of rotation • pump ramp down • DC braking • motor heating • slave pointer function • trace function • intrinsic device protection • motor overload protection	Q 15.02.2018 00:00:00 Yes Yes Yes Yes Yes Yes Yes Yes
reference code acc. to IEC 81346-2 Substance Prohibitance (Date) product function • ramp-up (soft starting) • ramp-down (soft stop) • breakaway pulse • adjustable current limitation • creep speed in both directions of rotation • pump ramp down • DC braking • motor heating • slave pointer function • trace function • intrinsic device protection • motor overload protection • motor overload protection	Q 15.02.2018 00:00:00 Yes Yes Yes Yes Yes Yes Yes Yes
reference code acc. to IEC 81346-2 Substance Prohibitance (Date) product function • ramp-up (soft starting) • ramp-down (soft stop) • breakaway pulse • adjustable current limitation • creep speed in both directions of rotation • pump ramp down • DC braking • motor heating • slave pointer function • trace function • intrinsic device protection • motor overload protection • evaluation of thermistor motor protection • inside-delta circuit • auto-RESET	Q 15.02.2018 00:00:00 Yes Yes Yes Yes Yes Yes Yes Yes
reference code acc. to IEC 81346-2 Substance Prohibitance (Date) product function • ramp-up (soft starting) • ramp-down (soft stop) • breakaway pulse • adjustable current limitation • creep speed in both directions of rotation • pump ramp down • DC braking • motor heating • slave pointer function • trace function • intrinsic device protection • motor overload protection • motor overload protection • inside-delta circuit • auto-RESET • manual RESET	Q 15.02.2018 00:00:00 Yes Yes Yes Yes Yes Yes Yes Yes
reference code acc. to IEC 81346-2 Substance Prohibitance (Date) product function • ramp-up (soft starting) • ramp-down (soft stop) • breakaway pulse • adjustable current limitation • creep speed in both directions of rotation • pump ramp down • DC braking • motor heating • slave pointer function • trace function • intrinsic device protection • motor overload protection • motor overload protection • motor RESET • manual RESET • remote reset	Q 15.02.2018 00:00:00 Yes Yes Yes Yes Yes Yes Yes Yes
reference code acc. to IEC 81346-2 Substance Prohibitance (Date) product function • ramp-up (soft starting) • ramp-down (soft stop) • breakaway pulse • adjustable current limitation • creep speed in both directions of rotation • pump ramp down • DC braking • motor heating • slave pointer function • trace function • intrinsic device protection • motor overload protection • motor overload protection • motor RESET • manual RESET • remote reset • communication function	Q 15.02.2018 00:00:00 Yes Yes Yes Yes Yes Yes Yes Yes
reference code acc. to IEC 81346-2 Substance Prohibitance (Date) product function • ramp-up (soft starting) • ramp-down (soft stop) • breakaway pulse • adjustable current limitation • creep speed in both directions of rotation • pump ramp down • DC braking • motor heating • slave pointer function • trace function • intrinsic device protection • motor overload protection • motor overload protection • motor eletta circuit • auto-RESET • remote reset • communication function • operating measured value display • event list	Q 15.02.2018 00:00:00 Yes Yes Yes Yes Yes Yes Yes Yes
reference code acc. to IEC 81346-2 Substance Prohibitance (Date) product function • ramp-up (soft starting) • ramp-down (soft stop) • breakaway pulse • adjustable current limitation • creep speed in both directions of rotation • pump ramp down • DC braking • motor heating • slave pointer function • trace function • intrinsic device protection • motor overload protection • motor overload protection • auto-RESET • manual RESET • remote reset • communication function • operating measured value display • event list • error logbook	Q 15.02.2018 00:00:00 Yes Yes Yes Yes Yes Yes Yes Yes
reference code acc. to IEC 81346-2 Substance Prohibitance (Date) product function ramp-up (soft starting) ramp-down (soft stop) breakaway pulse adjustable current limitation creep speed in both directions of rotation pump ramp down DC braking motor heating slave pointer function trace function intrinsic device protection motor overload protection evaluation of thermistor motor protection inside-delta circuit auto-RESET remote reset communication function operating measured value display event list error logbook via software parameterizable	Q 15.02.2018 00:00:00 Yes Yes Yes Yes Yes Yes Yes Yes
reference code acc. to IEC 81346-2 Substance Prohibitance (Date) product function • ramp-up (soft starting) • ramp-down (soft stop) • breakaway pulse • adjustable current limitation • creep speed in both directions of rotation • pump ramp down • DC braking • motor heating • slave pointer function • trace function • intrinsic device protection • motor overload protection • motor overload protection • auto-RESET • manual RESET • remote reset • communication function • operating measured value display • event list • error logbook	Q 15.02.2018 00:00:00 Yes Yes Yes Yes Yes Yes Yes Yes

e enring type terminel	No
spring-type terminal	
PROFlenergy	Yes; in connection with the PROFINET Standard and PROFINET High- Feature communication modules
firmware update	Yes
removable terminal for control circuit	Yes
voltage ramp	Yes
torque control	Yes
combined braking	Yes
analog output	Yes; 4 20 mA (default) / 0 10 V
programmable control inputs/outputs	Yes
condition monitoring	Yes
automatic parameterisation	Yes
application wizards	Yes
alternative run-down	Yes
emergency operation mode	Yes
reversing operation	Yes
 soft starting at heavy starting conditions 	Yes
Power Electronics	
operational current	
• at 40 °C rated value	18 A
at 40 °C rated value at 40 °C rated value minimum	3.5 A
at 50 °C rated value	
at 50 °C rated value at 60 °C rated value	15.9 A 13.8 A
operational current at inside-delta circuit	
• at 40 °C rated value	31.5 A
at 50 °C rated value	28 A
at 50 °C rated value	
	23.9 A
operating voltage	200 000 1/
 rated value at incide data circuit rated value 	200 600 V
at inside-delta circuit rated value	200 600 V
relative negative tolerance of the operating voltage	15 % - 10 %
relative positive tolerance of the operating voltage	
relative negative tolerance of the operating voltage at inside-delta circuit	-15 %
relative positive tolerance of the operating voltage at	10 %
inside-delta circuit	
operating power for 3-phase motors	
 at 230 V at 40 °C rated value 	4 kW
 at 230 V at inside-delta circuit at 40 °C rated value 	7.5 kW
 at 400 V at 40 °C rated value 	7.5 kW
 at 400 V at inside-delta circuit at 40 °C rated value 	15 kW
• at 500 V at 40 °C rated value	11 kW
• at 500 V at inside-delta circuit at 40 °C rated value	18.5 kW
Operating frequency 1 rated value	50 Hz
Operating frequency 2 rated value	60 Hz
relative negative tolerance of the operating frequency	-10 %
relative positive tolerance of the operating frequency	10 %
minimum load [%]	10 %; Relative to set le
power loss [W] for rated value of the current at AC	
• at 40 °C after startup	5 W
• at 50 °C after startup	5 W
• at 60 °C after startup	4 W
power loss [W] at AC at current limitation 350 %	
• at 40 °C during startup	266 W
• at 50 °C during startup	229 W
• at 60 °C during startup	188 W
type of the motor protection	Electronic, tripping in the event of thermal overload of the motor
Control circuit/ Control	
type of voltage of the control supply voltage	AC
,	

control supply voltage at AC	
● at 50 Hz	110 250 V
• at 60 Hz	110 250 V
relative negative tolerance of the control supply voltage at AC at 50 Hz	-15 %
relative positive tolerance of the control supply voltage at AC at 50 Hz	10 %
relative negative tolerance of the control supply voltage at AC at 60 Hz	-15 %
relative positive tolerance of the control supply voltage at AC at 60 Hz	10 %
control supply voltage frequency	50 60 Hz
relative negative tolerance of the control supply voltage frequency	-10 %
relative positive tolerance of the control supply voltage frequency	10 %
control supply current in standby mode rated value	100 mA
holding current in bypass operation rated value	165 mA
locked-rotor current at close of bypass contact maximum	0.2 A
inrush current peak at application of control supply voltage maximum	43 A
duration of inrush current peak at application of control supply voltage	1.6 ms
design of the overvoltage protection	Varistor
design of short-circuit protection for control circuit	4 A gG fuse (Icu=1 kA), 6 A quick-acting fuse (Icu=1 kA), C1 miniature circuit breaker (Icu= 600 A), C6 miniature circuit breaker (Icu= 300 A); Is not part of scope of supply
Inputs/ Outputs	
number of digital inputs	4
parameterizable	4
number of inputs for thermistor connection	1; Type A PTC or Klixon / Thermoclick
 number of digital outputs 	4
number of digital outputs parameterizable	3
 number of digital outputs not parameterizable 	1
digital output version	3 normally-open contacts (NO) / 1 changeover contact (CO)
number of analog outputs	1
switching capacity current of the relay outputs	
 at AC-15 at 250 V rated value 	3 A
at DC-13 at 24 V rated value	1 A
Installation/ mounting/ dimensions	
mounting position	Vertical (can be rotated +/- 90° and tilted forward or backward +/- 22.5°)
fastening method	screw fixing
height	275 mm
width	170 mm
depth	152 mm
required spacing with side-by-side mounting	40
• forwards	10 mm
backwards	0 mm
 upwards downwards 	100 mm
downwards at the side	75 mm 5 mm
• at the side weight without packaging	2.3 kg
Connections/ Terminals	
type of electrical connection	
for main current circuit	screw-type terminals
for control circuit	screw-type terminals
wire length for thermistor connection	
 with conductor cross-section = 0.5 mm² maximum 	50 m
 with conductor cross-section = 1.5 mm² maximum 	150 m

• with conductor cross section = 2.5 mm^2 maximum	250 m		
with conductor cross-section = 2.5 mm ² maximum type of connectable conductor cross-sections	200 111		
for main contacts			
- solid	2x (1.0 2.5 mm²), 2x (2.5 10 mm²)		
 — finely stranded with core end processing 	2x (1.0 2.5 mm ²), 2x (2.5 6.0 mm ²)		
at AWG cables for main current circuit solid	2x (1.0 2.3 mini), 2x (2.3 0.0 mini) 2x (16 12), 2x (14 8)		
type of connectable conductor cross-sections	2x (10 12), 2x (14 0)		
for control circuit solid	1x (0.5 4.0 mm²), 2x (0.5 2.5 mm²)		
 for control circuit finely stranded with core end 	1x (0.5 2.5 mm ²), 2x (0.5 2.5 mm ²)		
processing	TX (0.0 2.0 mm), 2X (0.0 1.0 mm)		
 at AWG cables for control circuit solid 	1x (20 12), 2x (20 14)		
wire length			
 between soft starter and motor maximum 	800 m		
 at the digital inputs at DC maximum 	1 000 m		
Ambient conditions			
installation altitude at height above sea level maximum	5 000 m; Derating as of 1000 m, see catalog		
ambient temperature			
during operation	-25 +60 °C; Please observe derating at temperatures of 40 °C or		
	above		
 during storage and transport 	-25 +80 °C		
environmental category			
 during operation acc. to IEC 60721 	3K6 (no ice formation, only occasional condensation), 3C3 (no salt		
e during storage and to IEC 60724	mist), 3S2 (sand must not get into the devices), 3M6		
 during storage acc. to IEC 60721 	1K6 (only occasional condensation), 1C2 (no salt mist), 1S2 (sand must not get inside the devices), 1M4		
 during transport acc. to IEC 60721 	2K2, 2C1, 2S1, 2M2 (max. fall height 0.3 m)		
EMC emitted interference	acc. to IEC 60947-4-2: Class A, Class B on request		
Communication/ Protocol			
communication module is supported			
PROFINET standard	Yes		
PROFINET high-feature	No		
• EtherNet/IP	No		
Modbus RTU	No		
Modbus TCP	Yes		
PROFIBUS	Yes		
UL/CSA ratings			
manufacturer's article number			
of circuit breaker			
 — usable for Standard Faults at 460/480 V according to UL 	Siemens type: 3RV2742, max. 60 A or 3VA51, max. 60 A; Iq = 5 kA		
 usable for High Faults at 460/480 V according to UL 	Siemens type: 3RV2742, max. 30 A or 3VA51, max. 35 A; lq max = 65 kA		
 — usable for Standard Faults at 460/480 V at inside-delta circuit according to UL 	Siemens type: 3RV2742, max. 60 A or 3VA51, max. 60 A; lq = 5 kA		
 — usable for High Faults at 460/480 V at inside- delta circuit according to UL 	Siemens type: 3VA51, max. 35 A; lq max = 65 kA		
 — usable for Standard Faults at 575/600 V according to UL 	Siemens type: 3RV2742, max. 60 A or 3VA51, max. 60 A; lq = 5 kA		
 — usable for High Faults at 575/600 V at inside- delta circuit according to UL 	Siemens type: 3VA51, max. 35 A; lq max = 65 kA		
 — usable for Standard Faults at 575/600 V at inside-delta circuit according to UL 	Siemens type: 3RV2742, max. 60 A or 3VA51, max. 60 A; Iq = 5 kA		
 of the fuse 			
 — usable for Standard Faults up to 575/600 V according to UL 	Type: Class RK5 / K5, max. 70 A; lq = 5 kA		
 — usable for High Faults up to 575/600 V according to UL 	Type: Class J / L, max. 70 A; lq = 100 kA		
 — usable for Standard Faults at inside-delta circuit up to 575/600 V according to UL 	Type: Class RK5 / K5, max. 70 A; Iq = 5 kA		
 usable for High Faults at inside-delta circuit up to 575/600 V according to UL 	Type: Class J / L, max. 70 A; lq = 100 kA		
operating power [hp] for 3-phase motors			

 at 200/208 V at 	t 50 °C rated value		3 hp			
 at 220/230 V at 	t 50 °C rated value		5 hp			
	t 50 °C rated value		10 hp			
	t 50 °C rated value		10 hp			
	t inside-delta circuit at 5	50 °C rated	7.5 hp			
• at 220/230 V at inside-delta circuit at 50 °C rated value		7.5 hp				
 at 460/480 V at inside-delta circuit at 50 °C rated value 		20 hp				
 • at 575/600 V at inside-delta circuit at 50 °C rated value 			25 hp			
			R300-B300			
contact rating of auxiliary contacts according to UL			K300-D300			
Safety related data			IP20	_		
· ·	protection class IP on the front acc. to IEC 60529					
	the front acc. to IEC	60529	finger-safe, for vertical cor	tact from the front		
electromagnetic cor	npatibility		acc. to IEC 60947-4-2			
ATEX						
certificate of suitabi	lity					
 ATEX 			Yes			
 IECEx 			Yes			
	TEX directive 2014/34/E	=1)	BVS 18 ATEX F 003 X			
	ccording to ATEX dire		II (2)G [Ex eb Gb] [Ex db G I (M2) [Ex db Mb]	Gb] [Ex pxb Gb], II (2)D	[Ex tb Db] [Ex pxb Db],	
	ance acc. to IEC 6150	8 relating to	0			
	el (SIL) acc. to IEC 61	508 relating	SIL1			
Certificates/ approval	6					
Certificates/ approval	5					
General Product Ap	oproval			EMC	For use in hazard- ous locations	
General Product Ap		٩	EAC			
General Product Ap	Declaration of Conformity	UL UL	ERC tes Marine / Shipping	RCM		
For use in hazard-	CCC Declaration of	Test Certificat	ific-	RCM		
For use in hazard- ous locations	Declaration of Conformity	Type Test Cert	ific-	RCM	ous locations	
For use in hazard- ous locations	Declaration of Conformity	<u>Type Test Cert</u> ates/Test Rep	ific- ort	RCM	ous locations	
For use in hazard- ous locations	Declaration of Conformity CCC EG-Konf.	<u>Type Test Cert</u> ates/Test Rep other	ific- ort	RCM	ous locations	
For use in hazard- ous locations ECEX Marine / Shipping Marine / Shipping	Declaration of Conformity CCC EG-Konf.	Type Test Cert ates/Test Rep other Confirmation	ific- ort NBS	RCM	ous locations	
For use in hazard- ous locations ECEX Marine / Shipping Marine / Shipping	Declaration of Conformity CCC EG-Konf.	Type Test Cert ates/Test Rep other Confirmation	ific- ort NBS	RCM	ous locations	

Industry Mall (Online ordering system) https://mall.industry.siemens.com/mall/en/en/Catalog/product?mlfb=3RW5514-1HA15 Cax online generator

http://support.automation.siemens.com/WW/CAXorder/default.aspx?lang=en&mlfb=3RW5514-1HA15

Service&Support (Manuals, Certificates, Characteristics, FAQs,...)

https://support.industry.siemens.com/cs/ww/en/ps/3RW5514-1HA15

Image database (product images, 2D dimension drawings, 3D models, device circuit diagrams, EPLAN macros, ...) http://www.automation.siemens.com/bilddb/cax_de.aspx?mlfb=3RW5514-1HA15&lang=en

Characteristic: Tripping characteristics, I²t, Let-through current

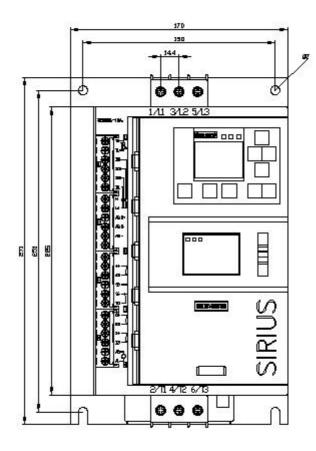
https://support.industry.siemens.com/cs/ww/en/ps/3RW5514-1HA15/char

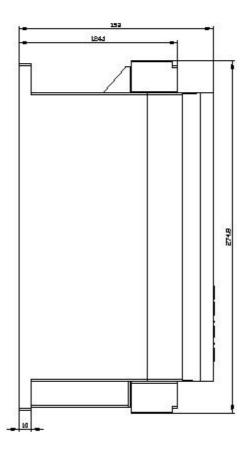
Characteristic: Installation altitude

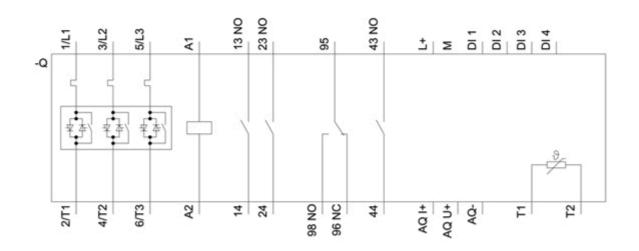
http://www.automation.siemens.com/bilddb/index.aspx?view=Search&mlfb=3RW5514-1HA15&objecttype=14&gridview=view1

Simulation Tool for Soft Starters (STS)

https://support.industry.siemens.com/cs/ww/en/view/101494917







last modified:

3/9/2021 🖸