SIEMENS

Data sheet 3RW5235-6AC15



SIRIUS soft starter 200-600 V 143 A, 110-250 V AC Screw terminals Analog output

product brand name	SIRIUS
product category	Hybrid switching devices
product designation	Soft starter
product type designation	3RW52
manufacturer's article number	
 of standard HMI module usable 	3RW5980-0HS00
 of high feature HMI module usable 	3RW5980-0HF00
 of communication module PROFINET standard usable 	3RW5980-0CS00
 of communication module PROFIBUS usable 	3RW5980-0CP00
 of communication module Modbus TCP usable 	3RW5980-0CT00
 of communication module Modbus RTU usable 	3RW5980-0CR00
 of communication module Ethernet/IP 	3RW5980-0CE00
 of circuit breaker usable at 400 V 	3VA2220-7MN32-0AA0; Type of coordination 1, Iq = 65 kA, CLASS 10
 of circuit breaker usable at 400 V at inside-delta circuit 	3VA2325-7MN32-0AA0; Type of coordination 1, Iq = 65 kA, CLASS 10
 of the gG fuse usable up to 690 V 	3NA3244-6; Type of coordination 1, Iq = 65 kA
 of the gG fuse usable at inside-delta circuit up to 500 V 	3NA3244-6; Type of coordination 1, Iq = 65 kA
 of full range R fuse link for semiconductor protection usable up to 690 V 	3NE1227-0: Type of coordination 2, Iq = 65 kA
 of back-up R fuse link for semiconductor protection usable up to 690 V 	3NE3334-0B; Type of coordination 2, Iq = 65 kA
General technical data	
starting voltage [%]	30 100 %
stopping voltage [%]	50 50 %
start-up ramp time of soft starter	0 20 s
current limiting value [%] adjustable	130 700 %
certificate of suitability	
CE marking	Yes
 UL approval 	Yes
CSA approval	Yes
product component is supported	
HMI-Standard	Yes
HMI-High Feature	Yes
product feature integrated bypass contact system	Yes
number of controlled phases	3
trip class	CLASS 10A (default) / 10E / 20E; acc. to IEC 60947-4-2
buffering time in the event of power failure	

e for main ourrant aircuit	100 mg
for main current circuit	100 ms
• for control circuit	100 ms
insulation voltage rated value	600 V
degree of pollution	3, acc. to IEC 60947-4-2
impulse voltage rated value	6 kV
blocking voltage of the thyristor maximum	1 800 V
service factor	1
surge voltage resistance rated value	6 kV
maximum permissible voltage for safe isolation	
between main and auxiliary circuit	600 V
shock resistance	15 g / 11 ms, from 12 g / 11 ms with potential contact lifting
vibration resistance	15 mm to 6 Hz; 2g to 500 Hz
utilization category acc. to IEC 60947-4-2	AC 53a
reference code acc. to IEC 81346-2	Q
Substance Prohibitance (Date)	15.02.2018 00:00:00
product function	
ramp-up (soft starting)	Yes
• ramp-down (soft stop)	Yes
Soft Torque	Yes
adjustable current limitation	Yes
pump ramp down	Yes
intrinsic device protection	Yes
motor overload protection	Yes; Electronic motor overload protection
evaluation of thermistor motor protection	No
inside-delta circuit	Yes
• auto-RESET	Yes
manual RESET	Yes
• remote reset	Yes; By turning off the control supply voltage
communication function	Yes
 operating measured value display 	Yes; Only in conjunction with special accessories
error logbook	Yes; Only in conjunction with special accessories
via software parameterizable	No
via software configurable	Yes
PROFlenergy	Yes: in connection with the PROFINET Standard communication
· · · · · · · · · · · · · · · · · · ·	module
• firmware update	Yes
• removable terminal for control circuit	Yes
• torque control	No
analog output	Yes; 4 20 mA (default) / 0 10 V (parameterizable with High Feature
<u> </u>	HMI)
Power Electronics	
operational current	
 at 40 °C rated value 	143 A
 at 50 °C rated value 	128 A
• at 60 °C rated value	118 A
operational current at inside-delta circuit	
at 40 °C rated value	248 A
• at 50 °C rated value	222 A
• at 60 °C rated value	204 A
operating voltage	
• rated value	200 600 V
at inside-delta circuit rated value	200 600 V
relative negative tolerance of the operating voltage	-15 %
relative positive tolerance of the operating voltage	10 %
relative negative tolerance of the operating voltage at inside-delta circuit	-15 %
relative positive tolerance of the operating voltage at inside-delta circuit	10 %
operating power for 3-phase motors	

• at 230 V at 40 °C rated value	37 kW
at 230 V at 40 C rated value at 230 V at inside-delta circuit at 40 °C rated value	75 kW
• at 400 V at 40 °C rated value	75 kW
at 400 V at inside-delta circuit at 40 °C rated value	132 kW
at 500 V at 40 °C rated value at 500 V at 40 °C rated value	90 kW
at 500 V at 140 C rated value at 500 V at inside-delta circuit at 40 °C rated value	160 kW
Operating frequency 1 rated value	50 Hz
Operating frequency 2 rated value	60 Hz
relative negative tolerance of the operating frequency	-10 %
relative positive tolerance of the operating frequency	10 %
adjustable motor current	
at rotary coding switch on switch position 1	68 A
 at rotary coding switch on switch position 2 	73 A
 at rotary coding switch on switch position 3 	78 A
 at rotary coding switch on switch position 4 	83 A
 at rotary coding switch on switch position 5 	88 A
 at rotary coding switch on switch position 6 	93 A
 at rotary coding switch on switch position 7 	98 A
 at rotary coding switch on switch position 8 	103 A
 at rotary coding switch on switch position 9 	108 A
 at rotary coding switch on switch position 10 	113 A
 at rotary coding switch on switch position 11 	118 A
 at rotary coding switch on switch position 12 	123 A
 at rotary coding switch on switch position 13 	128 A
 at rotary coding switch on switch position 14 	133 A
 at rotary coding switch on switch position 15 	138 A
 at rotary coding switch on switch position 16 	143 A
• minimum	68 A
adjustable motor current	
 for inside-delta circuit at rotary coding switch on switch position 1 	118 A
 for inside-delta circuit at rotary coding switch on switch position 2 	126 A
 for inside-delta circuit at rotary coding switch on switch position 3 	135 A
 for inside-delta circuit at rotary coding switch on switch position 4 	144 A
 for inside-delta circuit at rotary coding switch on switch position 5 	152 A
 for inside-delta circuit at rotary coding switch on switch position 6 	161 A
 for inside-delta circuit at rotary coding switch on switch position 7 	170 A
for inside-delta circuit at rotary coding switch on switch position 8 for inside delta circuit at retary coding switch on	178 A
for inside-delta circuit at rotary coding switch on switch position 9 for inside delta circuit at rotary coding switch on	187 A
for inside-delta circuit at rotary coding switch on switch position 10 for inside delta circuit at retary coding switch on	196 A
for inside-delta circuit at rotary coding switch on switch position 11	204 A
 for inside-delta circuit at rotary coding switch on switch position 12 	213 A
 for inside-delta circuit at rotary coding switch on switch position 13 	222 A
for inside-delta circuit at rotary coding switch on switch position 14	230 A
 for inside-delta circuit at rotary coding switch on switch position 15 	239 A
 for inside-delta circuit at rotary coding switch on switch position 16 	248 A
 at inside-delta circuit minimum 	118 A

15 %; Relative to smallest settable le
76, 1 10.00.110 10 0.110.110.110
55 W
50 W
47 W
2 127 W
1 807 W
1 605 W
1 000 11
AC
AC
440 250 //
110 250 V
110 250 V
-15 %
10 %
-15 %
10 %
50 60 Hz
-10 %
10 %
30 mA
75 mA
2.5 A
12.2 A
2.2 ms
Varistor
4 A gG fuse (Icu=1 kA), 6 A quick-acting fuse (Icu=1 kA), C1 miniature circuit breaker (Icu= 600 A), C6 miniature circuit breaker (Icu= 300 A); Is not part of scope of supply
1
0
3
2
2 normally-open contacts (NO) / 1 changeover contact (CO)
1
3 A
1 A
with vertical mounting ourface 1/00° retatable with vertical recording
with vertical mounting surface +/-90° rotatable, with vertical mounting surface +/- 22.5° tiltable to the front and back
screw fixing
306 mm
185 mm
185 mm 203 mm
203 mm
203 mm 10 mm

at the side	5 mm
weight without packaging	6.6 kg
Connections/ Terminals	
type of electrical connection	
for main current circuit	busbar connection
• for control circuit	screw-type terminals
width of connection bar maximum	25 mm
type of connectable conductor cross-sections	
 for DIN cable lug for main contacts stranded 	2x (16 95 mm²)
for DIN cable lug for main contacts finely stranded	2x (25 120 mm²)
type of connectable conductor cross-sections	
 for control circuit solid 	1x (0.5 4.0 mm²), 2x (0.5 2.5 mm²)
 for control circuit finely stranded with core end 	1x (0.5 2.5 mm²), 2x (0.5 1.5 mm²)
processing	4 (00 40) 0 (00 44)
at AWG cables for control circuit solid	1x (20 12), 2x (20 14)
wire length	000
between soft starter and motor maximum	800 m
at the digital inputs at AC maximum	100 m
tightening torque	10 14 N·m
for main contacts with screw-type terminals for auxiliany and control contacts with screw type	10 14 N·m 0.8 1.2 N·m
 for auxiliary and control contacts with screw-type terminals 	U.O 1.2 IN'III
tightening torque [lbf·in]	
for main contacts with screw-type terminals	89 124 lbf·in
for auxiliary and control contacts with screw-type	7 10.3 lbf·in
terminals	
Ambient conditions	
installation altitude at height above sea level maximum	5 000 m; Derating as of 1000 m, see catalog
ambient temperature	
during operation	-25 +60 °C; Please observe derating at temperatures of 40 °C or above
during storage and transport	-40 +80 °C
environmental category	
 during operation acc. to IEC 60721 	3K6 (no ice formation, only occasional condensation), 3C3 (no salt mist), 3S2 (sand must not get into the devices), 3M6
 during storage acc. to IEC 60721 	1K6 (only occasional condensation), 1C2 (no salt mist), 1S2 (sand must not get inside the devices), 1M4
during transport acc. to IEC 60721	2K2, 2C1, 2S1, 2M2 (max. fall height 0.3 m)
EMC emitted interference	acc. to IEC 60947-4-2: Class A
Communication/ Protocol	
communication module is supported	
PROFINET standard	Yes
• EtherNet/IP	Yes
Modbus RTU	Yes
Modbus TCP	Yes
PROFIBUS	Yes
UL/CSA ratings	
manufacturer's article number	
of circuit breaker veable for Standard Faults at 400/400 V	Ciamana himai 21/AEQ may 050 A. L. 40 I.A.
— usable for Standard Faults at 460/480 V according to UL The standard Faults at 460/480 V acc	Siemens type: 3VA52, max. 250 A; Iq = 10 kA
usable for High Faults at 460/480 V according to UL	Siemens type: 3VA52, max. 250 A; Iq max = 65 kA
 usable for Standard Faults at 460/480 V at inside-delta circuit according to UL 	Siemens type: 3VA52, max. 250 A; Iq = 10 kA
 usable for High Faults at 460/480 V at insidedelta circuit according to UL 	Siemens type: 3VA52, max. 250 A; Iq max = 65 kA
 usable for Standard Faults at 575/600 V according to UL 	Siemens type: 3VA52, max. 250 A; Iq = 10 kA
 usable for Standard Faults at 575/600 V at inside-delta circuit according to UL 	Siemens type: 3VA52, max. 250 A; Iq = 10 kA

of the fuse

— usable for Standard Faults up to 575/600 V according to UL $\,$

— usable for High Faults up to 575/600 V according to UL

— usable for Standard Faults at inside-delta circuit up to 575/600 V according to UL

— usable for High Faults at inside-delta circuit up to 575/600 V according to UL

Type: Class RK5 / K5, max. 350 A; Iq = 10 kA

Type: Class J / L, max. 350 A; Iq = 100 kA

Type: Class RK5 / K5, max. 350 A; Iq = 10 kA

Type: Class J / L, max. 350 A; Iq = 100 kA

operating power [hp] for 3-phase motors

at 200/208 V at 50 °C rated value
at 220/230 V at 50 °C rated value

• at 460/480 V at 50 °C rated value 4

at 575/600 V at 50 °C rated value

• at 200/208 V at inside-delta circuit at 50 °C rated value

• at 220/230 V at inside-delta circuit at 50 °C rated value

 \bullet at 460/480 V at inside-delta circuit at 50 $^{\circ}\text{C}$ rated value

• at 575/600 V at inside-delta circuit at 50 °C rated value

contact rating of auxiliary contacts according to UL

40 hp

40 hp

100 hp

125 hp

75 hp

75 hp

150 hp

200 hp

R300-B300

Safety related data

protection class IP on the front acc. to IEC 60529

touch protection on the front acc. to IEC 60529

electromagnetic compatibility

IP00; IP20 with cover

finger-safe, for vertical contact from the front with cover

in accordance with IEC 60947-4-2

Certificates/ approvals

General Product Approval

EMC

Declaration of Conformity













Test Certificates

Marine / Shipping

Type Test Certificates/Test Report











other

Confirmation

Further information

Information- and Downloadcenter (Catalogs, Brochures,...)

https://www.siemens.com/ic10

Industry Mall (Online ordering system)

https://mall.industry.siemens.com/mall/en/en/Catalog/product?mlfb=3RW5235-6AC15

Cax online generator

http://support.automation.siemens.com/WW/CAXorder/default.aspx?lang=en&mlfb=3RW5235-6AC15

Service&Support (Manuals, Certificates, Characteristics, FAQs,...)

https://support.industry.siemens.com/cs/ww/en/ps/3RW5235-6AC15

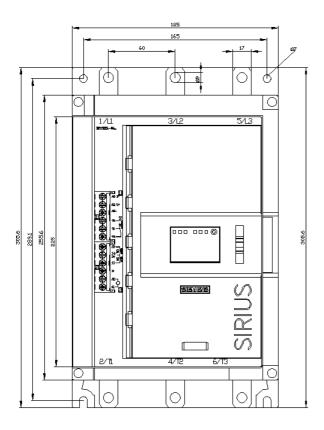
Characteristic: Tripping characteristics, I²t, Let-through current https://support.industry.siemens.com/cs/ww/en/ps/3RW5235-6AC15/char

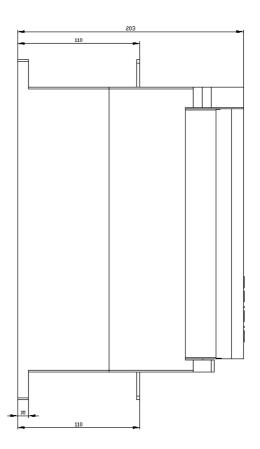
Characteristic: Installation altitude

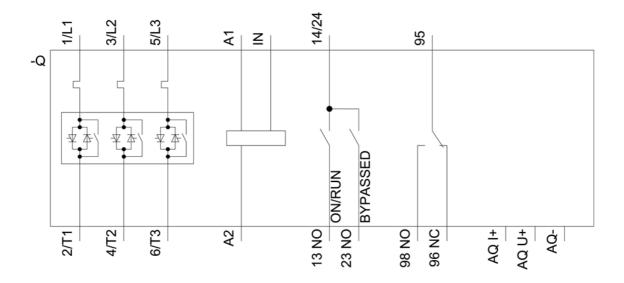
http://www.automation.siemens.com/bilddb/index.aspx?view=Search&mlfb=3RW5235-6AC15&objecttype=14&gridview=view1

Simulation Tool for Soft Starters (STS)

https://support.industry.siemens.com/cs/ww/en/view/101494917







last modified: 12/15/2020 🖸