## **SIEMENS**

Data sheet 3RW5072-2TB14

SIRIUS



SIRIUS soft starter 200-480 V 210 A, 110-250 V AC Spring-loaded terminals Thermistor input

Figure similar

product brand name

production and the control of the co	
product category	Hybrid switching devices
product designation	Soft starter
product type designation	3RW50
manufacturer's article number	
<ul> <li>of standard HMI module usable</li> </ul>	<u>3RW5980-0HS01</u>
<ul> <li>of high feature HMI module usable</li> </ul>	3RW5980-0HF00
<ul> <li>of communication module PROFINET standard usable</li> </ul>	3RW5980-0CS00
<ul> <li>of communication module PROFIBUS usable</li> </ul>	3RW5980-0CP00
<ul> <li>of communication module Modbus TCP usable</li> </ul>	3RW5980-0CT00
<ul> <li>of communication module Modbus RTU usable</li> </ul>	3RW5980-0CR00
<ul> <li>of communication module Ethernet/IP</li> </ul>	3RW5980-0CE00
<ul> <li>of circuit breaker usable at 400 V</li> </ul>	3VA2440-7MN32-0AA0; Type of assignment 1, Iq = 65 kA
<ul> <li>of circuit breaker usable at 500 V</li> </ul>	3VA2440-7MN32-0AA0; Type of assignment 1, Iq = 65 kA
<ul> <li>of the gG fuse usable up to 690 V</li> </ul>	2x3NA3354-6; Type of coordination 1, Iq = 65 kA
<ul> <li>of full range R fuse link for semiconductor protection usable up to 690 V</li> </ul>	3NE1 230-2; Type of coordination 2, Iq = 65 kA
<ul> <li>of back-up R fuse link for semiconductor protection usable up to 690 V</li> </ul>	3NE3 333; Type of coordination 2, Iq = 65 kA
<ul> <li>of line contactor usable up to 480 V</li> </ul>	<u>3RT1064</u>
<ul> <li>of line contactor usable up to 690 V</li> </ul>	<u>3RT1064</u>
General technical data	
starting voltage [%]	30 100 %
stopping voltage [%]	50 50 %
start-up ramp time of soft starter	0 20 s
ramp-down time of soft starter	0 20 s
current limiting value [%] adjustable	130 700 %
accuracy class acc. to IEC 61557-12	5 %
certificate of suitability	
CE marking	Yes
<ul> <li>UL approval</li> </ul>	Yes
CSA approval	Yes
product component is supported	
HMI-Standard	Yes
HMI-High Feature	Yes
product feature integrated bypass contact system	Yes
number of controlled phases	2

trip class	CLASS 10A / 10E (preset) / 20E; acc. to IEC 60947-4-2
buffering time in the event of power failure	
for main current circuit	100 ms
for control circuit	100 ms
insulation voltage rated value	600 V
degree of pollution	3, acc. to IEC 60947-4-2
impulse voltage rated value	6 kV
blocking voltage of the thyristor maximum	1 600 V
service factor	1
surge voltage resistance rated value	6 kV
maximum permissible voltage for safe isolation	
<ul> <li>between main and auxiliary circuit</li> </ul>	600 V
shock resistance	15 g / 11 ms, from 12 g / 11 ms with potential contact lifting
vibration resistance	15 mm to 6 Hz; 2g to 500 Hz
reference code acc. to IEC 81346-2	Q
Substance Prohibitance (Date)	23.09.2019 00:00:00
product function	
• ramp-up (soft starting)	Yes
• ramp-down (soft stop)	Yes
• Soft Torque	Yes
adjustable current limitation	Yes
pump ramp down	Yes
intrinsic device protection	Yes
motor overload protection	Yes; Full motor protection (thermistor motor protection and electronic
■ Inotor overload protection	motor overload protection)
<ul> <li>evaluation of thermistor motor protection</li> </ul>	Yes; Type A PTC or Klixon / Thermoclick
auto-RESET	Yes
manual RESET	Yes
• remote reset	Yes; By turning off the control supply voltage
communication function	Yes
operating measured value display	Yes; Only in conjunction with special accessories
error logbook	Yes; Only in conjunction with special accessories
via software parameterizable	No
·	
via software configurable	Yes
PROFlenergy	Yes; in connection with the PROFINET Standard communication module
<ul><li>voltage ramp</li></ul>	Yes
torque control	No
analog output	No
Power Electronics	
operational current	
at 40 °C rated value	210 A
• at 50 °C rated value	186 A
• at 60 °C rated value	170 A
operating voltage	
rated value	200 480 V
relative negative tolerance of the operating voltage	-15 %
relative positive tolerance of the operating voltage	10 %
operating power for 3-phase motors	
at 230 V at 40 °C rated value	55 kW
at 400 V at 40 °C rated value	110 kW
Operating frequency 1 rated value	50 Hz
Operating frequency 2 rated value	60 Hz
relative negative tolerance of the operating frequency	-10 %
relative positive tolerance of the operating frequency	10 %
adjustable motor current	
at rotary coding switch on switch position 1	90 A
at rotary coding switch on switch position 2	98 A
	96 A 106 A
<ul> <li>at rotary coding switch on switch position 3</li> </ul>	

<ul> <li>at rotary coding switch on switch position 4</li> </ul>	114 A
<ul> <li>at rotary coding switch on switch position 5</li> </ul>	122 A
<ul> <li>at rotary coding switch on switch position 6</li> </ul>	130 A
<ul> <li>at rotary coding switch on switch position 7</li> </ul>	138 A
<ul> <li>at rotary coding switch on switch position 8</li> </ul>	146 A
<ul> <li>at rotary coding switch on switch position 9</li> </ul>	154 A
<ul> <li>at rotary coding switch on switch position 10</li> </ul>	162 A
<ul> <li>at rotary coding switch on switch position 11</li> </ul>	170 A
<ul> <li>at rotary coding switch on switch position 12</li> </ul>	178 A
<ul> <li>at rotary coding switch on switch position 13</li> </ul>	186 A
<ul> <li>at rotary coding switch on switch position 14</li> </ul>	194 A
<ul> <li>at rotary coding switch on switch position 15</li> </ul>	202 A
at rotary coding switch on switch position 16	210 A
• minimum	90 A
minimum load [%]	15 %; Relative to smallest settable le
power loss [W] for rated value of the current at AC	
at 40 °C after startup	16 W
at 50 °C after startup	13 W
at 60 °C after startup	11 W
power loss [W] at AC at current limitation 350 %	
• at 40 °C during startup	2 237 W
at 50 °C during startup	1 867 W
at 60 °C during startup	1 637 W
type of the motor protection	Electronic, tripping in the event of thermal overload of the motor
Control circuit/ Control	,,,,
type of voltage of the control supply voltage	AC
control supply voltage at AC	7.0
• at 50 Hz	110 250 V
• at 60 Hz	110 250 V
relative negative tolerance of the control supply voltage at AC at 50 Hz	-15 %
relative positive tolerance of the control supply voltage at AC at 50 Hz	10 %
relative negative tolerance of the control supply voltage at AC at 60 Hz	-15 %
relative positive tolerance of the control supply voltage at AC at 60 Hz	10 %
control supply voltage frequency	50 60 Hz
relative negative tolerance of the control supply voltage frequency	-10 %
relative positive tolerance of the control supply voltage frequency	10 %
control supply current in standby mode rated value	30 mA
holding current in bypass operation rated value	105 mA
locked-rotor current at close of bypass contact maximum	2.2 A
inrush current peak at application of control supply voltage maximum	12.2 A
duration of inrush current peak at application of control supply voltage	2.2 ms
design of the overvoltage protection	Varistor
design of short-circuit protection for control circuit	4 A gG fuse (Icu=1 kA), 6 A quick-acting fuse (Icu=1 kA), C1 miniature circuit breaker (Icu= 600 A), C6 miniature circuit breaker (Icu= 300 A); Is not part of scope of supply
Inputs/ Outputs	
number of digital inputs	1
number of inputs for thermistor connection	1; Type A PTC or Klixon / Thermoclick
number of digital outputs	3
not parameterizable	2
digital output version	2 normally-open contacts (NO) / 1 changeover contact (CO)
number of analog outputs	0

<ul> <li>at AC-15 at 250 V rated value</li> </ul>	3 A
at DC-13 at 24 V rated value	1 A
stallation/ mounting/ dimensions	
nounting position	with vertical mounting surface +/-90° rotatable, with vertical mounting
	surface +/- 22.5° tiltable to the front and back
astening method	screw fixing
neight	230 mm
vidth	160 mm
lepth	282 mm
equired spacing with side-by-side mounting	
<ul><li>forwards</li></ul>	10 mm
<ul><li>backwards</li></ul>	0 mm
• upwards	100 mm
<ul><li>downwards</li></ul>	75 mm
at the side	5 mm
veight without packaging	7.3 kg
onnections/ Terminals	
ype of electrical connection	
for main current circuit	busbar connection
for control circuit	spring-loaded terminals
vidth of connection bar maximum	45 mm
vire length for thermistor connection	
<ul> <li>with conductor cross-section = 0.5 mm² maximum</li> </ul>	50 m
<ul> <li>with conductor cross-section = 1.5 mm² maximum</li> </ul>	150 m
<ul> <li>with conductor cross-section = 2.5 mm² maximum</li> </ul>	250 m
ype of connectable conductor cross-sections	
<ul> <li>for main contacts for box terminal using the front clamping point solid</li> </ul>	95 300 mm²
<ul> <li>for main contacts for box terminal using the front clamping point finely stranded with core end processing</li> </ul>	70 240 mm²
<ul> <li>for main contacts for box terminal using the front clamping point finely stranded without core end processing</li> </ul>	70 240 mm²
<ul> <li>for main contacts for box terminal using the front clamping point stranded</li> </ul>	95 300 mm²
<ul> <li>at AWG cables for main contacts for box terminal using the front clamping point</li> </ul>	3/0 600 kcmil
<ul> <li>for main contacts for box terminal using the back clamping point solid</li> </ul>	120 240 mm²
<ul> <li>at AWG cables for main contacts for box terminal using the back clamping point</li> </ul>	250 500 kcmil
<ul> <li>for main contacts for box terminal using both clamping points solid</li> </ul>	min. 2x 70 mm², max. 2x 240 mm²
<ul> <li>for main contacts for box terminal using both clamping points finely stranded with core end processing</li> </ul>	min. 2x 50 mm², max. 2x 185 mm²
<ul> <li>for main contacts for box terminal using both clamping points finely stranded without core end processing</li> </ul>	min. 2x 50 mm², max. 2x 185 mm²
for main contacts for box terminal using both clamping points stranded	min. 2x 70 mm², max. 2x 240 mm²
<ul> <li>for main contacts for box terminal using the back clamping point finely stranded with core end processing</li> </ul>	120 185 mm²
<ul> <li>for main contacts for box terminal using the back clamping point finely stranded without core end processing</li> </ul>	120 185 mm²
for main contacts for box terminal using the back clamping point stranded	120 240 mm²
erenthing beautiful	

<ul> <li>for DIN cable lug for main contacts stranded</li> </ul>	
- 5	50 240 mm²
for DIN cable lug for main contacts finely stranded	70 240 mm²
type of connectable conductor cross-sections	
<ul> <li>for control circuit solid</li> </ul>	2x (0.25 1.5 mm²)
<ul> <li>for control circuit finely stranded with core end processing</li> </ul>	2x (0.25 1.5 mm²)
at AWG cables for control circuit solid	2x (24 16)
<ul> <li>at AWG cables for control circuit finely stranded with core end processing</li> </ul>	2x (24 16)
wire length	
between soft starter and motor maximum	800 m
at the digital inputs at AC maximum	1 000 m
tightening torque	
for main contacts with screw-type terminals	14 24 N·m
for auxiliary and control contacts with screw-type	0.8 1.2 N·m
terminals	0.0 1.2 IV III
tightening torque [lbf·in]	
for main contacts with screw-type terminals	124 210 lbf·in
for auxiliary and control contacts with screw-type	7 10.3 lbf·in
terminals	
Ambient conditions	
installation altitude at height above sea level maximum	5 000 m; Derating as of 1000 m, see manual
ambient temperature	
during operation	-25 +60 °C; Please observe derating at temperatures of 40 °C or above
<ul> <li>during storage and transport</li> </ul>	-40 +80 °C
environmental category	
during operation acc. to IEC 60721	3K6 (no ice formation, only occasional condensation), 3C3 (no salt mist), 3S2 (sand must not get into the devices), 3M6
• during storage acc. to IEC 60721	1K6 (only occasional condensation), 1C2 (no salt mist), 1S2 (sand must not get inside the devices), 1M4
<ul> <li>during transport acc. to IEC 60721</li> </ul>	2K2, 2C1, 2S1, 2M2 (max. fall height 0.3 m)
EMC emitted interference	acc. to IEC 60947-4-2: Class A
Communication/ Protocol	
communication module is supported	
<ul> <li>PROFINET standard</li> </ul>	Yes
EtherNet/IP	Yes
Modbus RTU	Yes
Modbus TCP	
₹ INIOUDUS I OI	Yes
PROFIBUS	Yes Yes
• PROFIBUS	
PROFIBUS  UL/CSA ratings	
PROFIBUS  UL/CSA ratings  manufacturer's article number	
PROFIBUS  UL/CSA ratings  manufacturer's article number      of circuit breaker	Yes
PROFIBUS  UL/CSA ratings  manufacturer's article number	
<ul> <li>PROFIBUS</li> <li>UL/CSA ratings</li> <li>manufacturer's article number</li> <li>of circuit breaker</li> <li>— usable for High Faults at 460/480 V according</li> </ul>	Yes
<ul> <li>PROFIBUS</li> <li>UL/CSA ratings</li> <li>manufacturer's article number</li> <li>of circuit breaker</li> <li>— usable for High Faults at 460/480 V according to UL</li> <li>of the fuse</li> <li>— usable for Standard Faults up to 575/600 V</li> </ul>	Yes
PROFIBUS  UL/CSA ratings  manufacturer's article number  of circuit breaker  usable for High Faults at 460/480 V according to UL  of the fuse  usable for Standard Faults up to 575/600 V according to UL  usable for High Faults up to 575/600 V	Yes  Siemens type: 3VA54, max. 600 A; Iq max = 65 kA
PROFIBUS  UL/CSA ratings  manufacturer's article number  of circuit breaker  usable for High Faults at 460/480 V according to UL  of the fuse  usable for Standard Faults up to 575/600 V according to UL  usable for High Faults up to 575/600 V according to UL	Yes  Siemens type: 3VA54, max. 600 A; lq max = 65 kA  Type: Class L, max. 700 A; lq = 10 kA
PROFIBUS  UL/CSA ratings  manufacturer's article number  of circuit breaker  usable for High Faults at 460/480 V according to UL  of the fuse  usable for Standard Faults up to 575/600 V according to UL  usable for High Faults up to 575/600 V according to UL  operating power [hp] for 3-phase motors	Yes  Siemens type: 3VA54, max. 600 A; Iq max = 65 kA  Type: Class L, max. 700 A; Iq = 10 kA  Type: Class L, max. 700 A; Iq = 100 kA
PROFIBUS  UL/CSA ratings  manufacturer's article number  of circuit breaker  usable for High Faults at 460/480 V according to UL  of the fuse  usable for Standard Faults up to 575/600 V according to UL  usable for High Faults up to 575/600 V according to UL  operating power [hp] for 3-phase motors  at 200/208 V at 50 °C rated value	Yes  Siemens type: 3VA54, max. 600 A; Iq max = 65 kA  Type: Class L, max. 700 A; Iq = 10 kA  Type: Class L, max. 700 A; Iq = 100 kA
PROFIBUS  UL/CSA ratings  manufacturer's article number  of circuit breaker  usable for High Faults at 460/480 V according to UL  of the fuse  usable for Standard Faults up to 575/600 V according to UL  usable for High Faults up to 575/600 V according to UL  operating power [hp] for 3-phase motors  at 200/208 V at 50 °C rated value  at 220/230 V at 50 °C rated value	Yes  Siemens type: 3VA54, max. 600 A; Iq max = 65 kA  Type: Class L, max. 700 A; Iq = 10 kA  Type: Class L, max. 700 A; Iq = 100 kA
PROFIBUS  UL/CSA ratings  manufacturer's article number  of circuit breaker  usable for High Faults at 460/480 V according to UL  of the fuse  usable for Standard Faults up to 575/600 V according to UL  usable for High Faults up to 575/600 V according to UL  operating power [hp] for 3-phase motors  at 200/208 V at 50 °C rated value  at 460/480 V at 50 °C rated value  at 460/480 V at 50 °C rated value	Yes  Siemens type: 3VA54, max. 600 A; Iq max = 65 kA  Type: Class L, max. 700 A; Iq = 10 kA  Type: Class L, max. 700 A; Iq = 100 kA
<ul> <li>PROFIBUS</li> <li>UL/CSA ratings</li> <li>manufacturer's article number</li> <li>of circuit breaker</li> <li>— usable for High Faults at 460/480 V according to UL</li> <li>of the fuse</li> <li>— usable for Standard Faults up to 575/600 V according to UL</li> <li>— usable for High Faults up to 575/600 V according to UL</li> <li>operating power [hp] for 3-phase motors</li> <li>at 200/208 V at 50 °C rated value</li> <li>at 460/480 V at 50 °C rated value</li> <li>Safety related data</li> </ul>	Yes  Siemens type: 3VA54, max. 600 A; Iq max = 65 kA  Type: Class L, max. 700 A; Iq = 10 kA  Type: Class L, max. 700 A; Iq = 100 kA  60 hp 60 hp 150 hp
● PROFIBUS  UL/CSA ratings  manufacturer's article number  ● of circuit breaker  — usable for High Faults at 460/480 V according to UL  ● of the fuse  — usable for Standard Faults up to 575/600 V according to UL  — usable for High Faults up to 575/600 V according to UL  Operating power [hp] for 3-phase motors  ● at 200/208 V at 50 °C rated value  ● at 460/480 V at 50 °C rated value  ■ at 460/480 V at 50 °C rated value  Safety related data  protection class IP on the front acc. to IEC 60529	Yes  Siemens type: 3VA54, max. 600 A; Iq max = 65 kA  Type: Class L, max. 700 A; Iq = 10 kA  Type: Class L, max. 700 A; Iq = 100 kA  60 hp 60 hp 150 hp 1P00; IP20 with cover
PROFIBUS  UL/CSA ratings  manufacturer's article number  of circuit breaker  usable for High Faults at 460/480 V according to UL  of the fuse  usable for Standard Faults up to 575/600 V according to UL  usable for High Faults up to 575/600 V according to UL  operating power [hp] for 3-phase motors  at 200/208 V at 50 °C rated value  at 220/230 V at 50 °C rated value  at 460/480 V at 50 °C rated value  Safety related data  protection class IP on the front acc. to IEC 60529  touch protection on the front acc. to IEC 60529	Yes  Siemens type: 3VA54, max. 600 A; Iq max = 65 kA  Type: Class L, max. 700 A; Iq = 10 kA  Type: Class L, max. 700 A; Iq = 100 kA  60 hp 60 hp 150 hp
PROFIBUS  UL/CSA ratings  manufacturer's article number  of circuit breaker  usable for High Faults at 460/480 V according to UL  of the fuse  usable for Standard Faults up to 575/600 V according to UL  usable for High Faults up to 575/600 V according to UL  operating power [hp] for 3-phase motors  at 200/208 V at 50 °C rated value  at 220/230 V at 50 °C rated value  at 460/480 V at 50 °C rated value  at 460/480 V at 50 °C rated value  at 460/480 V at 50 °C rated value  Safety related data  protection class IP on the front acc. to IEC 60529  touch protection on the front acc. to IEC 60529	Yes  Siemens type: 3VA54, max. 600 A; Iq max = 65 kA  Type: Class L, max. 700 A; Iq = 10 kA  Type: Class L, max. 700 A; Iq = 100 kA  60 hp 60 hp 150 hp
PROFIBUS  UL/CSA ratings  manufacturer's article number  of circuit breaker  usable for High Faults at 460/480 V according to UL  of the fuse  usable for Standard Faults up to 575/600 V according to UL  usable for High Faults up to 575/600 V according to UL  operating power [hp] for 3-phase motors  at 200/208 V at 50 °C rated value  at 220/230 V at 50 °C rated value  at 460/480 V at 50 °C rated value  at 460/480 V at 50 °C rated value  at 460/480 V at 50 °C rated value  Taken to lec 60529  touch protection on the front acc. to lec 60529  ATEX  certificate of suitability	Siemens type: 3VA54, max. 600 A; Iq max = 65 kA  Type: Class L, max. 700 A; Iq = 10 kA  Type: Class L, max. 700 A; Iq = 100 kA  60 hp 60 hp 150 hp  IP00; IP20 with cover finger-safe, for vertical contact from the front with cover
PROFIBUS  UL/CSA ratings  manufacturer's article number  of circuit breaker  usable for High Faults at 460/480 V according to UL  of the fuse  usable for Standard Faults up to 575/600 V according to UL  usable for High Faults up to 575/600 V according to UL  operating power [hp] for 3-phase motors  at 200/208 V at 50 °C rated value  at 220/230 V at 50 °C rated value  at 460/480 V at 50 °C rated value  at 460/480 V at 50 °C rated value  at 460/480 V at 50 °C rated value  Safety related data  protection class IP on the front acc. to IEC 60529  touch protection on the front acc. to IEC 60529	Yes  Siemens type: 3VA54, max. 600 A; lq max = 65 kA  Type: Class L, max. 700 A; lq = 10 kA  Type: Class L, max. 700 A; lq = 100 kA  60 hp 60 hp 150 hp

• IECEx	Yes
hardware fault tolerance acc. to IEC 61508 relating to ATEX	0
PFDavg with low demand rate acc. to IEC 61508 relating to ATEX	0.09
PFHD with high demand rate acc. to EN 62061 relating to ATEX	0.000009 1/h
Safety Integrity Level (SIL) acc. to IEC 61508 relating to ATEX	SIL1
T1 value for proof test interval or service life acc. to IEC 61508 relating to ATEX	3 y

Certificates/ approvals

**General Product Approval** 

For use in hazardous locations













**Declaration of Conformity** 

**Test Certificates** 

other



**Miscellaneous** 

Type Test Certificates/Test Report

Confirmation

## **Further information**

Information- and Downloadcenter (Catalogs, Brochures,...)

https://www.siemens.com/ic10

Industry Mall (Online ordering system)

https://mall.industry.siemens.com/mall/en/en/Catalog/product?mlfb=3RW5072-2TB14

Cax online generator

http://support.automation.siemens.com/WW/CAXorder/default.aspx?lang=en&mlfb=3RW5072-2TB14

Service&Support (Manuals, Certificates, Characteristics, FAQs,...)

https://support.industry.siemens.com/cs/ww/en/ps/3RW5072-2TB14

 $Image\ database\ (product\ images,\ 2D\ dimension\ drawings,\ 3D\ models,\ device\ circuit\ diagrams,\ EPLAN\ macros,\ ...)$ 

http://www.automation.siemens.com/bilddb/cax\_de.aspx?mlfb=3RW5072-2TB14&lang=en

Characteristic: Tripping characteristics, I2t, Let-through current

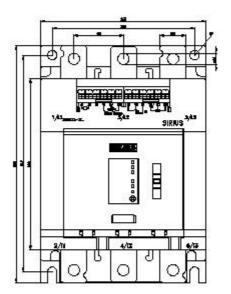
https://support.industry.siemens.com/cs/ww/en/ps/3RW5072-2TB14/char

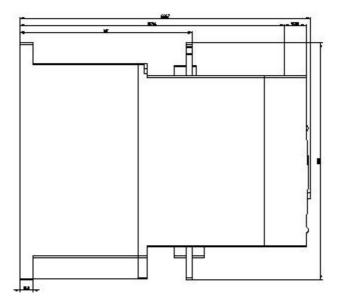
Characteristic: Installation altitude

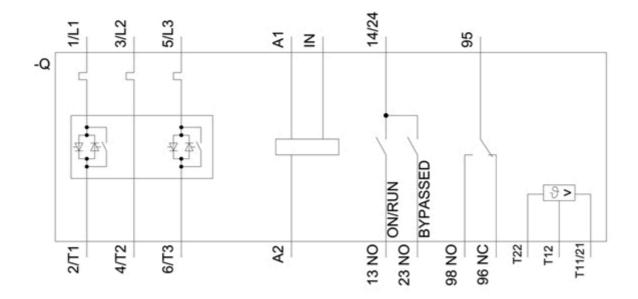
 $\underline{http://www.automation.siemens.com/bilddb/index.aspx?view=Search\&mlfb=3RW5072-2TB14\&objecttype=14\&gridview=view1}$ 

Simulation Tool for Soft Starters (STS)

https://support.industry.siemens.com/cs/ww/en/view/101494917







last modified: 6/24/2021 🖸