SIEMENS

Data sheet 3RW4465-2BC34



SIRIUS soft starter Values at 460 V, 50 °C standard: 970 A, 850 hp Inside-delta: 1680 A, 1500 hp 200-460 V AC, 115 V AC spring-type terminals !!! Phased-out product !!! Successor is SIRIUS 3RW5, Preferred successor type is >>3RW5558-2HA14<<

General technical data			
product brand name		SIRIUS	
product feature			
 integrated bypass contact system 		Yes	
• thyristors		Yes	
product function			
 intrinsic device protection 		Yes	
 motor overload protection 		Yes	
 evaluation of thermistor motor protection 		Yes	
 external reset 		Yes	
 adjustable current limitation 		Yes	
inside-delta circuit		Yes	
product component motor brake output		Yes	
insulation voltage rated value	V	690	
degree of pollution		3, acc. to IEC 60947-4-2	
reference code acc. to DIN EN 61346-2		Q	
reference code acc. to DIN 40719 extended according to IEC 204-2 acc. to IEC 750		G	
Power Electronics			
product designation		Soft starter	
operational current			
 at 40 °C rated value 	Α	1 076	
 at 50 °C rated value 	Α	970	
at 60 °C rated value	Α	880	
operational current for 3-phase motors at inside-delta circuit			
 at 40 °C rated value 	Α	1 864	
 at 50 °C rated value 	Α	1 680	
at 60 °C rated value	Α	1 524	
yielded mechanical performance for 3-phase motors			
• at 230 V			
 at standard circuit at 40 °C rated value 	W	355 000	
 at inside-delta circuit at 40 °C rated value 	W	630 000	
● at 400 V			
 at standard circuit at 40 °C rated value 	W	630 000	
 at inside-delta circuit at 40 °C rated value 	W	1 100 000	
yielded mechanical performance [hp] for 3-phase AC motor at 200/208 V at standard circuit at 50 °C rated value	hp	350	

operating frequency rated value	Hz	50 60
relative negative tolerance of the operating frequency	%	-10
relative positive tolerance of the operating frequency	%	10
operating voltage at standard circuit rated value	V	200 460
relative negative tolerance of the operating voltage at standard circuit	%	-15
relative positive tolerance of the operating voltage at standard circuit	%	10
operating voltage at inside-delta circuit rated value	V	200 460
relative negative tolerance of the operating voltage at inside-delta circuit	%	-15
relative positive tolerance of the operating voltage at inside-delta circuit	%	10
minimum load [%]	%	8
adjustable motor current for motor overload protection minimum rated value	A	215
continuous operating current [% of le] at 40 °C	%	115
power loss [W] at operational current at 40 °C during operation typical	W	510
Control circuit/ Control		
type of voltage of the control supply voltage		AC
control supply voltage frequency 1 rated value	Hz	50
control supply voltage frequency 2 rated value	Hz	60
relative negative tolerance of the control supply voltage frequency	%	-10
relative positive tolerance of the control supply voltage frequency	%	10
control supply voltage 1 at AC		
 at 50 Hz rated value 	V	115
at 60 Hz rated value	V	115
relative negative tolerance of the control supply voltage at AC at 50 Hz	%	-15
relative positive tolerance of the control supply voltage at AC at 50 Hz	%	10
relative negative tolerance of the control supply voltage at AC at 60 Hz	%	-15
relative positive tolerance of the control supply voltage at AC at 60 Hz	%	10
display version for fault signal		Display
Mechanical data		
width	mm	575
height	mm	780
depth	mm	292
fastening method		screw fixing
mounting position		with vertical mounting surface +/-90° rotatable, with vertical mounting surface +/- 22.5° tiltable to the front and back
required spacing with side-by-side mounting		
• upwards	mm	100
at the side	mm	5
downwards	mm	75
wire length maximum	m	500
number of poles for main current circuit		3
Connections/ Terminals		
type of electrical connection		
for main current circuit		busbar connection
 for auxiliary and control circuit 		spring-loaded terminals
number of NC contacts for auxiliary contacts		0
number of NO contacts for auxiliary contacts		3
number of CO contacts for auxiliary contacts		1
type of connectable conductor cross-sections for DIN		
cable lug for main contacts		

finely stranded		50 240 mm²
stranded		70 240 mm²
type of connectable conductor cross-sections for auxiliary contacts		
• solid		2x (0.25 1.5 mm²)
 finely stranded with core end processing 		2x (0.25 1.5 mm²)
type of connectable conductor cross-sections at AWG cables		
for main contacts		2/0 500 kcmil
 for auxiliary contacts 		2x (24 16)
Ambient conditions		
installation altitude at height above sea level	m	5 000
environmental category		
 during transport acc. to IEC 60721 		2K2, 2C1, 2S1, 2M2 (max. fall height 0.3 m)
• during storage acc. to IEC 60721		1K6 (only occasional condensation), 1C2 (no salt mist), 1S2 (sand must not get inside the devices), 1M4
 during operation acc. to IEC 60721 		3K6 (no formation of ice, no condensation), 3C3 (no salt mist), 3S2 (sand must not get into the devices), 3M6
ambient temperature		
during operation	°C	60
during storage	°C	-25 +80
derating temperature	°C	40
protection class IP on the front acc. to IEC 60529		IP00
Certificates/ approvals		

General Product Approval

EMC

Declaration of Conformity













Test Certificates

Marine / Shipping

Special Test Certific-<u>ate</u>











other

Confirmation

UL/CSA ratings		
yielded mechanical performance [hp] for 3-phase AC motor		
• at 200/208 V		
 at inside-delta circuit at 50 °C rated value 	hp	650
● at 220/230 V		
 at standard circuit at 50 °C rated value 	hp	400
 at inside-delta circuit at 50 °C rated value 	hp	750
• at 460/480 V		
 at standard circuit at 50 °C rated value 	hp	850
 at inside-delta circuit at 50 °C rated value 	hp	1 500

Further information

Simulation Tool for Soft Starters (STS)

https://support.industry.siemens.com/cs/ww/en/view/101494917

Information- and Downloadcenter (Catalogs, Brochures,...)

https://www.siemens.com/ic10

Industry Mall (Online ordering system)

https://mall.industry.siemens.com/mall/en/en/Catalog/product?mlfb=3RW4465-2BC34

Cax online generator

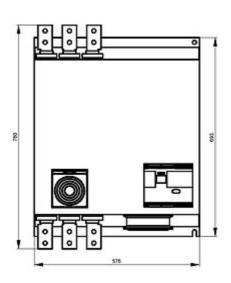
 $\underline{http://support.automation.siemens.com/WW/CAXorder/default.aspx?lang=en\&mlfb=3RW4465-2BC34}$


Service&Support (Manuals, Certificates, Characteristics, FAQs,...)

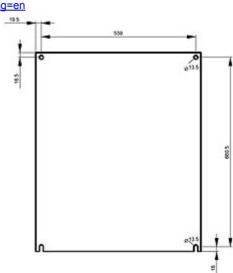
https://support.industry.siemens.com/cs/ww/en/ps/3RW4465-2BC34

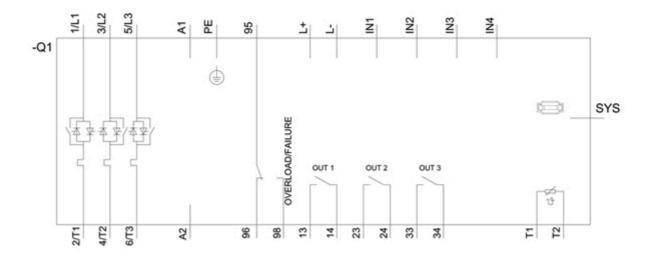
 $Image\ database\ (product\ images,\ 2D\ dimension\ drawings,\ 3D\ models,\ device\ circuit\ diagrams,\ EPLAN\ macros,\ ...)$

http://www.automation.siemens.com/bilddb/cax_de.aspx?mlfb=3RW4465-2BC34&lang=en









last modified: 1/18/2021 **C**