SIEMENS

Data sheet 3RW4456-6BC36



SIRIUS soft starter Values at 575 V, 50 °C standard: 693 A, 750 hp Inside-delta: 1200 A, 1350 hp 400-690 V AC, 115 V AC Screw terminals !!! Phased-out product !!! Successor is SIRIUS 3RW5, Preferred successor type is >>3RW5554-6HA16<<

General technical data				
product brand name		SIRIUS		
product feature				
 integrated bypass contact system 		Yes		
• thyristors		Yes		
product function				
 intrinsic device protection 		Yes		
 motor overload protection 		Yes		
 evaluation of thermistor motor protection 		Yes		
 external reset 		Yes		
 adjustable current limitation 		Yes		
inside-delta circuit		Yes		
product component motor brake output		Yes		
insulation voltage rated value	V	690		
degree of pollution		3, acc. to IEC 60947-4-2		
reference code acc. to DIN EN 61346-2		Q		
reference code acc. to DIN 40719 extended according to IEC 204-2 acc. to IEC 750		G		
Power Electronics				
product designation		Soft starter		
operational current				
 at 40 °C rated value 	Α	780		
 at 50 °C rated value 	Α	693		
at 60 °C rated value	Α	615		
operational current for 3-phase motors at inside-delta circuit				
 at 40 °C rated value 	Α	1 351		
 at 50 °C rated value 	Α	1 200		
at 60 °C rated value	Α	1 065		
yielded mechanical performance for 3-phase motors				
● at 400 V				
 at standard circuit at 40 °C rated value 	W	450 000		
 — at inside-delta circuit at 40 °C rated value 	W	800 000		
● at 500 V				
 at standard circuit at 40 °C rated value 	W	560 000		
 at inside-delta circuit at 40 °C rated value 	W	900 000		
at 690 V at standard circuit at 40 °C rated value	W	800 000		
operating frequency rated value	Hz	50 60		

	_	
relative negative tolerance of the operating frequency	%	-10
relative positive tolerance of the operating frequency	%	10
operating voltage at standard circuit rated value	V	400 690
relative negative tolerance of the operating voltage at standard circuit	%	-15
relative positive tolerance of the operating voltage at standard circuit	%	10
operating voltage at inside-delta circuit rated value	V	400 600
relative negative tolerance of the operating voltage at inside-delta circuit	%	-15
relative positive tolerance of the operating voltage at inside-delta circuit	%	10
minimum load [%]	%	8
adjustable motor current for motor overload protection minimum rated value	Α	156
continuous operating current [% of le] at 40 °C	%	115
power loss [W] at operational current at 40 °C during	W	214
operation typical		
Control circuit/ Control		
type of voltage of the control supply voltage	_	AC
control supply voltage frequency 1 rated value	Hz	50
control supply voltage frequency 2 rated value	Hz	60
relative negative tolerance of the control supply voltage frequency	% -	-10
relative positive tolerance of the control supply voltage frequency	%	10
control supply voltage 1 at AC		
at 50 Hz rated value	V	115
at 60 Hz rated value	V	115
relative negative tolerance of the control supply voltage at AC at 50 Hz	% -	-15
relative positive tolerance of the control supply voltage at AC at 50 Hz	%	10
relative negative tolerance of the control supply voltage at AC at 60 Hz	%	-15
relative positive tolerance of the control supply voltage at AC at 60 Hz	%	10
display version for fault signal		Display
Mechanical data		
width	mm	510
height	mm	640
depth	mm	290
fastening method	_	screw fixing
mounting position		with vertical mounting surface +/-90° rotatable, with vertical mounting surface +/- 22.5° tiltable to the front and back
required spacing with side-by-side mounting		
• upwards	mm	100
at the side	mm	5
• downwards	mm	75
wire length maximum	m	500
number of poles for main current circuit		3
Connections/ Terminals		
type of electrical connection		
for main current circuit		busbar connection
for auxiliary and control circuit		screw-type terminals
number of NC contacts for auxiliary contacts		0
number of NO contacts for auxiliary contacts		3
number of CO contacts for auxiliary contacts		1
type of connectable conductor cross-sections for DIN cable lug for main contacts		
• finely stranded		50 240 mm²

• stranded		70 240 mm²
type of connectable conductor cross-sections for auxiliary contacts		
• solid		2x (0.5 2.5 mm²)
 finely stranded with core end processing 		2x (0.5 1.5 mm²)
type of connectable conductor cross-sections at AWG cables		
 for main contacts 		2/0 500 kcmil
 for auxiliary contacts 		2x (20 14)
 for auxiliary contacts finely stranded with core end processing 		2x (20 16)
Ambient conditions		
installation altitude at height above sea level	m	5 000
environmental category		
 during transport acc. to IEC 60721 		2K2, 2C1, 2S1, 2M2 (max. fall height 0.3 m)
during storage acc. to IEC 60721		1K6 (only occasional condensation), 1C2 (no salt mist), 1S2 (sand must not get inside the devices), 1M4
 during operation acc. to IEC 60721 		3K6 (no formation of ice, no condensation), 3C3 (no salt mist), 3S2 (sand must not get into the devices), 3M6
ambient temperature		
 during operation 	°C	60
during storage	°C	-25 +80
derating temperature	°C	40
protection class IP on the front acc. to IEC 60529		IP00
Certificates/ approvals		

(12)

General Product Approval











Declaration of

Conformity

Test Certificates Marine / Shipping

other

EMC

Special Test Certificate







Confirmation

UL/CSA ratings				
yielded mechanical performance [hp] for 3-phase AC motor				
• at 460/480 V				
 at standard circuit at 50 °C rated value 	hp	600		
 at inside-delta circuit at 50 °C rated value 	hp	1 050		
• at 575/600 V				
 at standard circuit at 50 °C rated value 	hp	750		
 at inside-delta circuit at 50 °C rated value 	hp	1 350		
contact rating of auxiliary contacts according to UL		B300 / R300		
Further information				

Simulation Tool for Soft Starters (STS)

https://support.industry.siemens.com/cs/ww/en/view/101494917

Information- and Downloadcenter (Catalogs, Brochures,...)

https://www.siemens.com/ic10

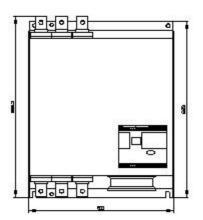
Industry Mall (Online ordering system)

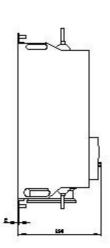
https://mall.industry.siemens.com/mall/en/en/Catalog/product?mlfb=3RW4456-6BC36

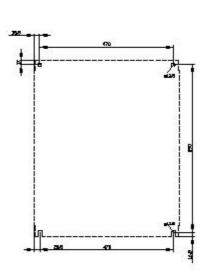
Cax online generator

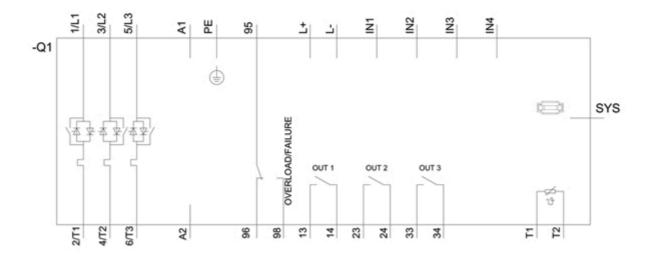
http://support.automation.siemens.com/WW/CAXorder/default.aspx?lang=en&mlfb=3RW4456-6BC36

Image database (product images, 2D dimension drawings, 3D models, device circuit diagrams, EPLAN macros, ...) http://www.automation.siemens.com/bilddb/cax de.aspx?mlfb=3RW4456-6BC36&lang=en









last modified: 1/18/2021 **C**