SIEMENS

Data sheet 3RW4455-2BC46



SIRIUS soft starter Values at 690 V, 40 °C standard: 693 A, 710 kW Inside-delta: only up to 600 V 400-690 V AC, 230 V AC spring-type terminals !!! Phased-out product !!! Successor is SIRIUS 3RW5, Preferred successor type is >>3RW5553-2HA16<<

General technical data		
product brand name		SIRIUS
product feature		
 integrated bypass contact system 		Yes
• thyristors		Yes
product function		
 intrinsic device protection 		Yes
 motor overload protection 		Yes
 evaluation of thermistor motor protection 		Yes
 external reset 		Yes
 adjustable current limitation 		Yes
inside-delta circuit		Yes
product component motor brake output		Yes
insulation voltage rated value	V	690
degree of pollution		3, acc. to IEC 60947-4-2
reference code acc. to DIN EN 61346-2		Q
reference code acc. to DIN 40719 extended according to IEC 204-2 acc. to IEC 750		G
Power Electronics		
product designation		Soft starter
operational current		
 at 40 °C rated value 	Α	693
 at 50 °C rated value 	Α	615
at 60 °C rated value	Α	
amountismed assument for 2 where are true at treated 1.1.		551
operational current for 3-phase motors at inside-delta circuit		551
	А	1 200
circuit	A A	
• at 40 °C rated value		1 200
e at 40 °C rated value ■ at 50 °C rated value	Α	1 200 1 065
 circuit at 40 °C rated value at 50 °C rated value at 60 °C rated value 	Α	1 200 1 065
circuit • at 40 °C rated value • at 50 °C rated value • at 60 °C rated value yielded mechanical performance for 3-phase motors	Α	1 200 1 065
circuit • at 40 °C rated value • at 50 °C rated value • at 60 °C rated value yielded mechanical performance for 3-phase motors • at 400 V	A A	1 200 1 065 954
circuit • at 40 °C rated value • at 50 °C rated value • at 60 °C rated value yielded mechanical performance for 3-phase motors • at 400 V — at standard circuit at 40 °C rated value	A A W	1 200 1 065 954 400 000
circuit • at 40 °C rated value • at 50 °C rated value • at 60 °C rated value yielded mechanical performance for 3-phase motors • at 400 V — at standard circuit at 40 °C rated value — at inside-delta circuit at 40 °C rated value	A A W	1 200 1 065 954 400 000
circuit • at 40 °C rated value • at 50 °C rated value • at 60 °C rated value yielded mechanical performance for 3-phase motors • at 400 V — at standard circuit at 40 °C rated value — at inside-delta circuit at 40 °C rated value • at 500 V	A A W W	1 200 1 065 954 400 000 710 000
circuit • at 40 °C rated value • at 50 °C rated value • at 60 °C rated value yielded mechanical performance for 3-phase motors • at 400 V — at standard circuit at 40 °C rated value — at inside-delta circuit at 40 °C rated value • at 500 V — at standard circuit at 40 °C rated value	A A W W	1 200 1 065 954 400 000 710 000 500 000

	_	
relative negative tolerance of the operating frequency	%	-10
relative positive tolerance of the operating frequency	%	10
operating voltage at standard circuit rated value	V	400 690
relative negative tolerance of the operating voltage at standard circuit	%	-15
relative positive tolerance of the operating voltage at standard circuit	%	10
operating voltage at inside-delta circuit rated value	V	400 600
relative negative tolerance of the operating voltage at inside-delta circuit	%	-15
relative positive tolerance of the operating voltage at inside-delta circuit	%	10
minimum load [%]	%	8
adjustable motor current for motor overload protection minimum rated value	Α	138
continuous operating current [% of le] at 40 °C	%	115
power loss [W] at operational current at 40 °C during	W	220
operation typical		
Control circuit/ Control		
type of voltage of the control supply voltage	_	AC
control supply voltage frequency 1 rated value	Hz	50
control supply voltage frequency 2 rated value	Hz	60
relative negative tolerance of the control supply voltage frequency	% -	-10
relative positive tolerance of the control supply voltage frequency	%	10
control supply voltage 1 at AC		
at 50 Hz rated value	V	230
at 60 Hz rated value	V	230
relative negative tolerance of the control supply voltage at AC at 50 Hz	%	-15
relative positive tolerance of the control supply voltage at AC at 50 Hz	%	10
relative negative tolerance of the control supply voltage at AC at 60 Hz	%	-15
relative positive tolerance of the control supply voltage at AC at 60 Hz	%	10
display version for fault signal		Display
Mechanical data		
width	mm	510
height	mm	640
depth	mm	290
fastening method	_	screw fixing
mounting position		with vertical mounting surface +/-90° rotatable, with vertical mounting surface +/- 22.5° tiltable to the front and back
required spacing with side-by-side mounting		
• upwards	mm	100
at the side	mm	5
• downwards	mm	75
wire length maximum	m	500
number of poles for main current circuit		3
Connections/ Terminals		
type of electrical connection		
• for main current circuit		busbar connection
for auxiliary and control circuit		spring-loaded terminals
number of NC contacts for auxiliary contacts		0
number of NO contacts for auxiliary contacts		3
number of CO contacts for auxiliary contacts		1
type of connectable conductor cross-sections for DIN cable lug for main contacts		
• finely stranded		50 240 mm²

• stranded		70 240 mm²
type of connectable conductor cross-sections for auxiliary contacts		
• solid		2x (0.25 1.5 mm²)
finely stranded with core end processing		2x (0.25 1.5 mm²)
type of connectable conductor cross-sections at AWG cables		
for main contacts		2/0 500 kcmil
 for auxiliary contacts 		2x (24 16)
Ambient conditions		
installation altitude at height above sea level	m	5 000
environmental category		
 during transport acc. to IEC 60721 		2K2, 2C1, 2S1, 2M2 (max. fall height 0.3 m)
• during storage acc. to IEC 60721		1K6 (only occasional condensation), 1C2 (no salt mist), 1S2 (sand must not get inside the devices), 1M4
 during operation acc. to IEC 60721 		3K6 (no formation of ice, no condensation), 3C3 (no salt mist), 3S2 (sand must not get into the devices), 3M6
ambient temperature		
during operation	°C	60
during storage	°C	-25 +80
derating temperature	°C	40
protection class IP on the front acc. to IEC 60529		IP00
Certificates/ approvals		

General Product Approval

EMC

Declaration of Conformity













Test Certificates

Marine / Shipping

other

Special Test Certific-<u>ate</u>







Confirmation

UL/CSA ratings		
yielded mechanical performance [hp] for 3-phase AC motor		
• at 460/480 V		
 at standard circuit at 50 °C rated value 	hp	500
 at inside-delta circuit at 50 °C rated value 	hp	950
• at 575/600 V		
 at standard circuit at 50 °C rated value 	hp	700
— at inside-delta circuit at 50 °C rated value	hp	1 200
contact rating of auxiliary contacts according to UL		B300 / R300

Simulation Tool for Soft Starters (STS)

https://support.industry.siemens.com/cs/ww/en/view/101494917

Information- and Downloadcenter (Catalogs, Brochures,...)

https://www.siemens.com/ic10

Industry Mall (Online ordering system)

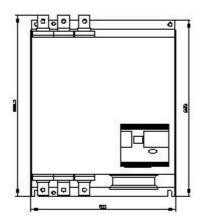
https://mall.industry.siemens.com/mall/en/en/Catalog/product?mlfb=3RW4455-2BC46

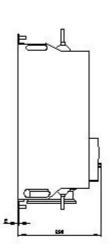
Cax online generator

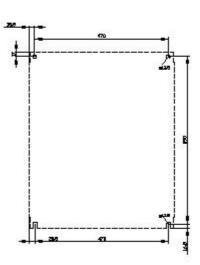
http://support.automation.siemens.com/WW/CAXorder/default.aspx?lang=en&mlfb=3RW4455-2BC46

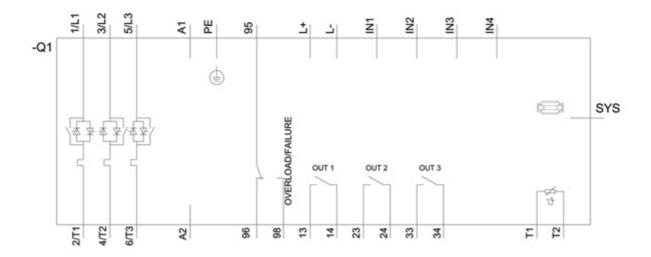
Service&Support (Manuals, Certificates, Characteristics, FAQs,...)

https://support.industry.siemens.com/cs/ww/en/ps/3RW4455-2BC46









last modified: 1/18/2021 **C**