## **SIEMENS**

Data sheet 3RW3016-1BB04



SIRIUS soft starter S00 9 A, 4 kW/400 V, 40 °C 200-480 V AC, 24 V AC/DC Screw terminals

General technical data		
product brand name		SIRIUS
product feature		
<ul> <li>integrated bypass contact system</li> </ul>		Yes
• thyristors		Yes
product function		
<ul> <li>intrinsic device protection</li> </ul>		No
<ul> <li>motor overload protection</li> </ul>		No
<ul> <li>evaluation of thermistor motor protection</li> </ul>		No
external reset		No
<ul> <li>adjustable current limitation</li> </ul>		No
<ul> <li>inside-delta circuit</li> </ul>		No
product component motor brake output		No
insulation voltage rated value	V	600
degree of pollution		3, acc. to IEC 60947-4-2
reference code acc. to DIN EN 61346-2		Q
reference code acc. to DIN 40719 extended according to IEC 204-2 acc. to IEC 750		G
Power Electronics		
product designation		Soft starter
operational current		
<ul> <li>at 40 °C rated value</li> </ul>	Α	9
<ul> <li>at 50 °C rated value</li> </ul>	Α	8
at 60 °C rated value	Α	7
yielded mechanical performance for 3-phase motors		
• at 230 V		
<ul> <li>— at standard circuit at 40 °C rated value</li> </ul>	W	2 200
• at 400 V		
<ul> <li>— at standard circuit at 40 °C rated value</li> </ul>	W	4 000
yielded mechanical performance [hp] for 3-phase AC motor at 200/208 V at standard circuit at 50 °C rated value	hp	2
operating frequency rated value	Hz	50 60
relative negative tolerance of the operating frequency	%	-10
relative positive tolerance of the operating frequency	%	10
operating voltage at standard circuit rated value	V	200 480
relative negative tolerance of the operating voltage at standard circuit	%	-15

standard circuit		
minimum load [%]	- %	10
continuous operating current [% of le] at 40 °C	- % %	115
power loss [W] at operational current at 40 °C during	- 70 W	1
operation typical	**	
Control circuit/ Control		
type of voltage of the control supply voltage		AC/DC
control supply voltage frequency 1 rated value	Hz	50
control supply voltage frequency 2 rated value	Hz	60
relative negative tolerance of the control supply voltage frequency	%	-10
relative positive tolerance of the control supply voltage frequency	%	10
control supply voltage 1 at AC		
<ul> <li>at 50 Hz rated value</li> </ul>	V	24
<ul> <li>at 60 Hz rated value</li> </ul>	V	24
relative negative tolerance of the control supply voltage at AC at 50 Hz	%	-20
relative positive tolerance of the control supply voltage at AC at 50 Hz	%	20
relative negative tolerance of the control supply voltage at AC at 60 Hz	%	-20
relative positive tolerance of the control supply voltage at AC at 60 Hz	%	20
control supply voltage 1 at DC rated value	V	24
relative negative tolerance of the control supply voltage at DC	%	-20
relative positive tolerance of the control supply voltage at DC	%	20
display version for fault signal		red
Mechanical data		
size of engine control device		S00
width	mm	45
height	mm	95
depth	mm	150
fastening method		screw and snap-on mounting
mounting position		With vertical mounting surface +/-10° rotatable, with vertical mounting surface +/- 10° tiltable to the front and back
required spacing with side-by-side mounting		
• upwards	mm	60
at the side	mm	15
• downwards	mm	40
wire length maximum	m	300
number of poles for main current circuit		3
Connections/ Terminals		
type of electrical connection		
for main current circuit		screw-type terminals
for auxiliary and control circuit		screw-type terminals
number of NC contacts for auxiliary contacts		0
number of NO contacts for auxiliary contacts		1
number of CO contacts for auxiliary contacts		0
type of connectable conductor cross-sections for main contacts for box terminal using the front clamping point		
• solid		2x (1 2.5 mm²), 2x (2.5 6 mm²)
finely stranded with core end processing		2x (1 2.5 mm²), 2x (2.5 6 mm²)
type of connectable conductor cross-sections at AWG cables for main contacts for box terminal		
using the front clamping point		2x (16 10)
type of connectable conductor cross-sections for		
auxiliary contacts		

• solid		2x (0.25 2.5 mm²)
<ul> <li>finely stranded with core end processing</li> </ul>		2x (0.25 1.5 mm²)
type of connectable conductor cross-sections at AWG cables		
<ul> <li>for auxiliary contacts</li> </ul>		2x (20 14)
<ul> <li>for auxiliary contacts finely stranded with core end processing</li> </ul>		2x (20 16)
Ambient conditions		
installation altitude at height above sea level	m	5 000
environmental category		
<ul> <li>during transport acc. to IEC 60721</li> </ul>		2K2, 2C1, 2S1, 2M2 (max. fall height 0.3 m)
<ul> <li>during storage acc. to IEC 60721</li> </ul>		1K6 (only occasional condensation), 1C2 (no salt mist), 1S2 (sand must not get inside the devices), 1M4
<ul> <li>during operation acc. to IEC 60721</li> </ul>		3K6 (no formation of ice, no condensation), 3C3 (no salt mist), 3S2 (sand must not get into the devices), 3M6
ambient temperature		
<ul> <li>during operation</li> </ul>	°C	-25 +60
during storage	°C	-40 +80
derating temperature	°C	40
protection class IP on the front acc. to IEC 60529		IP20
touch protection on the front acc. to IEC 60529		finger-safe, for vertical contact from the front
Certificates/ approvals		



**General Product Approval** 









**EMC** 



**Declaration of** 

Conformity

Declaration of Conformity	Test Certificates	other		
Miscellaneous	Type Test Certific- ates/Test Report	Confirmation	Miscellaneous	

UL/CSA ratings		
yielded mechanical performance [hp] for 3-phase AC motor		
• at 220/230 V		
<ul> <li>at standard circuit at 50 °C rated value</li> </ul>	hp	2
• at 460/480 V		
<ul> <li>at standard circuit at 50 °C rated value</li> </ul>	hp	5
contact rating of auxiliary contacts according to UL		B300 / R300
Fourth and information		

## Further information

Simulation Tool for Soft Starters (STS)

https://support.industry.siemens.com/cs/ww/en/view/101494917

Information- and Downloadcenter (Catalogs, Brochures,...)

https://www.siemens.com/ic10

Industry Mall (Online ordering system)

https://mall.industry.siemens.com/mall/en/en/Catalog/product?mlfb=3RW3016-1BB04

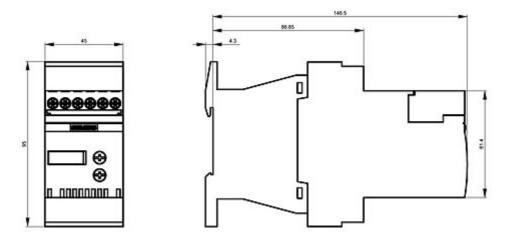
Cax online generator

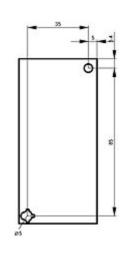
http://support.automation.siemens.com/WW/CAXorder/default.aspx?lang=en&mlfb=3RW3016-1BB04

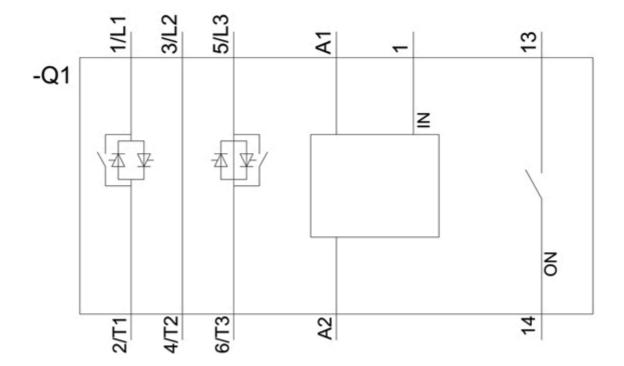
 $Service \& Support \ (Manuals, \ Certificates, \ Characteristics, \ FAQs, ...)$ 

https://support.industry.siemens.com/cs/ww/en/ps/3RW3016-1BB04

Image database (product images, 2D dimension drawings, 3D models, device circuit diagrams, EPLAN macros, ...) <a href="http://www.automation.siemens.com/bilddb/cax">http://www.automation.siemens.com/bilddb/cax</a> de.aspx?mlfb=3RW3016-1BB04&lang=en







last modified: 12/15/2020 🖸